Audit Report on Financial Statements issued by an Independent Auditor

CONSTRUCCIONES Y AUXILIAR DE FERROCARRILES, S.A. AND SUBSIDIARIES
Consolidated Financial Statements and
Consolidated Management Report
for the year ended December 31, 2021

AUDIT REPORT ON CONSOLIDATED FINANCIAL STATEMENTS ISSUED BY AN INDEPENDENT AUDITOR

Translation of a report and financial statements originally issued in Spanish. In the event of discrepancy, the Spanish-language version prevails

To the shareholders of CONSTRUCCIONES Y AUXILIAR DE FERROCARRILES, S.A.:

Audit report on the consolidated financial statements

Opinion

We have audited the consolidated financial statements of Construcciones y Auxiliar de Ferrocarriles, S.A. (the parent) and its subsidiaries (the Group), which comprise the consolidated balance sheet at December 31, 2021, the consolidated statement of profit or loss, the consolidated statement of comprehensive income, the consolidated statement of changes in equity, the consolidated statement of cash flowa, and the notes thereto, for the year then ended.

In our opinion, the accompanying consolidated financial statements give a true and fair view, in all material respects, of consolidated equity and the consolidated financial position of the Group at December 31, 2021 and of its financial performance and its consolidated cash flows, for the year then ended in accordance with International Financial Reporting Standards, as adopted by the European Union (IFRS-EU), and other provisions in the regulatory framework applicable in Spain.

Basis for opinion

We conducted our audit in accordance with prevailing audit regulations in Spain. Our responsibilities under those standards are further described in the *Auditor's responsibilities for the audit of the consolidated financial statements* section of our report.

We are independent of the Group in accordance with the ethical requirements, including those related to independence, that are relevant to our audit of the consolidated financial statements in Spain as required by prevailing audit regulations. In this regard, we have not provided non-audit services nor have any situations or circumstances arisen that might have compromised our mandatory independence in a manner prohibited by the aforementioned requirements.

We believe that the audit evidence we have obtained is sufficient and appropriate to provide a basis for our opinion.

Key audit matters

Key audit matters are those matters that, in our professional judgment, were of most significance in our audit of the consolidated financial statements of the current period. These matters were addressed in the context of our audit of the consolidated financial statements as a whole, and in forming our audit opinion thereon, and we do not provide a separate opinion on these matters.

Revenue recognition in long-term contracts using the measurement of progress method

Description

The Group carries out an important part of its activity through long-term construction contracts.

As indicated in Note 3.f.1 of the attached notes to the consolidated financial statements, the income and results corresponding to contracts for the construction of trains and traction equipment are recorded, in general, based on the estimated progress measurement of the same, obtained based on the percentage that represents the number of hours allocated to the contract over the total of the budgeted hours. The amount of revenue recognized in 2021 in relation to this type of contract by applying the progress method amounted to 1,287,354 thousand euros.

The revenue recognition from these contracts requires significant estimates to be made in relation to, among other aspects, the total costs to be incurred, the number of hours allocated over the total budgeted hours or the estimation of the margin considering the expected income and the costs estimated to be incurred, as well as, where appropriate, the amount of the modifications and claims on the initial contract that will finally be accepted by the client.

We have considered this area as a key audit matter in our audit due to the relevance of the amounts involved and the complexity associated with said estimates, which entail the application of judgments by the Group's Management in determining the assumptions considered, since changes in the aforementioned assumptions could give rise to material differences in the recorded income.

The breakdowns corresponding to the aforementioned income are included in Note 6.b of the attached notes to the consolidated financial statements.

Our response In relation to this area, our audit procedures have included, among others, the following:

- Understanding of the process established by the Group Management for the management of projects in the budgeting and contract execution phases and for the recognition of revenue, and evaluation of the design and implementation of the relevant controls established in the aforementioned process.
- Selection of a sample of projects, taking into consideration both quantitative and qualitative criteria, for which the corresponding contracts have been obtained for their reading and understanding of the most relevant clauses and their implications, as well as the budgets and follow-up reports of the execution of the projects.
- Evaluation, for said contracts, of the reasonableness of the assumptions considered by the Group Management through meetings held with the technical staff and those responsible for the development of the projects, analyzing the reasons for the deviations between the initially planned costs and the actual costs and its impact on the estimation of the margin of the projects.
- Review of the disclosures included in the notes to the consolidated financial statements in accordance with the applicable regulatory framework for financial information.

Registration and valuation of provisions and contingencies related to commercial contracts

Description

The Group has recorded as of December 31, 2021, under the headings "Non-current provisions" and "Current provisions", as well as deducting "Trade receivables for sales and services", provisions to meet obligations for guarantees, contractual responsibilities and others that are detailed in Notes 20 and 12.a of the attached notes to the consolidated financial statements amounting to 48,686, 219,887 and 37,396 thousand euros, respectively.

The evaluation of the contingencies derived from the commercial contracts and, where appropriate, the valuation of the possible associated provisions, requires complex estimates to be made by the Group's Management, which entails the application of judgments in the determination of the assumptions considered in relation to said estimates, associated, among other aspects, with the eventualities that occurred during the execution of the contracts, including the identification of causes not attributable to the Group, which are conditioned by a high degree of uncertainty.

We have considered this area a key audit matter in our audit due to the complexity of the judgments inherent in assigning value to the key assumptions considered and the variation in such judgments that could lead to material differences in the amounts carried at the date, having a significant impact on the consolidated balance sheet and profit and loss account.

The information regarding the criteria applied by Group Management and the main assumptions considered in determining the corresponding provisions and their amounts, as well as their movement during the year, is included in Notes 3.f, 3.n and 20 of the attached notes to the consolidated financial statements.

Our response In relation to this area, our audit procedures have included, among others, the following:

- Understanding of the process established by the Group's Management for the identification, assessment and recording of contingencies arising from commercial contracts that may be provisioned, and evaluation of the design and implementation of the relevant controls established in the aforementioned
- Obtaining the detail of recorded provisions and selecting a sample, taking into consideration quantitative and qualitative criteria, for which the documentation that supports the estimates made has been obtained and reviewed.
- Understanding and evaluation, for said provisions, of the reasonableness of the key assumptions considered for their quantification based on consultations with the Management and other professionals of the Group in charge of the matters from which contingencies that could be provisioned could arise and, in their case, to written statements from third parties, such as legal advisors, regarding the current situation of the contingencies and the evaluation of the risk derived from them, estimated cash outflows and their probability of occurrence.
- Carrying out a general analytical review of the movement of the different provisions recorded, obtaining evidence and supporting documentation about them and considering our expectations about their potential evolution, obtaining responses from Management to our inquiries in the event of deviations with respect to those expectations.
- Review of the disclosures included in the notes to the consolidated financial statements in accordance with the applicable regulatory framework for financial information.

Description As indicated in Note 7 of the accompanying notes to the consolidated financial statements, the net book value of the headings "Goodwill" and "Other intangible assets" as of December 31, 2021 amounts to 109,655 and 222,682 thousand euros, respectively.

> The Group's Management submits goodwill and intangible assets with indefinite useful lives to impairment tests annually and when circumstances indicate that their book value may be affected and, for the rest of the intangible assets, it evaluates, at least closing of each financial year, the existence of indications that they could be impaired. If there are indications, it estimates their recoverable amounts based on the present value of the future cash flows generated by the cash-generating units to which said assets are assigned.

> The determination of the recoverable amount requires making complex estimates, which entails the application of judgments in establishing the assumptions considered by the Group's Management in relation to said estimates.

We have considered this area as a key audit matter in our audit due to the relevance of the amounts involved and the complexity inherent in the estimation process in determining the recoverable amount of the aforementioned assets.

The information regarding the valuation standards applied and the main assumptions considered in determining the impairment of intangible assets is included in Notes 3.a and 3.c of the attached notes to the consolidated financial statements.

Our response In relation to this area, our audit procedures have included, among others, the following:

- Understanding of the process established by the Group's Management to identify signs of impairment and determine the recoverable amount of goodwill and other intangible assets, and evaluation of the design and implementation of the relevant controls established in the aforementioned process.
- Review of the model used by Group Management to determine the recoverable amount, in collaboration with our valuation specialists, covering, in particular, the mathematical coherence of the model, and the reasonableness of projected cash flows and discount rates and long-term growth. In carrying out our review we have held interviews with those responsible for developing the model and used recognized external sources and other available information to compare the data used.
- Analysis of the reasonableness of the allocation of assets to the different cashgenerating units.
- Review of the sensitivity analyzes carried out by the Group's Management with respect to the estimates made in determining the recoverable amount due to changes in the relevant assumptions considered.
- Review of the disclosures included in the notes to the consolidated financial statements in accordance with the applicable regulatory framework for financial information.

Other matters

On February 25, 2021, other auditors issued their audit report on the consolidated financial statements for the year 2020 in which they expressed a favorable opinion.

Other information: consolidated management report

Other information refers exclusively to the 2021 consolidated management report, the preparation of which is the responsibility of the parent company's directors and is not an integral part of the consolidated financial statements.

Our audit opinion on the consolidated financial statements does not cover the consolidated management report. Our responsibility for the consolidated management report, in conformity with prevailing audit regulations in Spain, entails:

- a) Checking only that the consolidated non-financial statement and certain information included in the Corporate Governance Report and in the Board Remuneration Report, to which the Audit Law refers, was provided as stipulated by applicable regulations and, if not, disclose this fact.
- b) Assessing and reporting on the consistency of the remaining information included in the consolidated management report with the consolidated financial statements, based on the knowledge of the Group obtained during the audit, in addition to evaluating and reporting on whether the content and presentation of this part of the consolidated management report are in conformity with applicable regulations. If, based on the work we have performed, we conclude that there are material misstatements, we are required to disclose this fact.

Based on the work performed, as described above, we have verified that the information referred to in paragraph a) above is provided as stipulated by applicable regulations and that the remaining information contained in the consolidated management report is consistent with that provided in the 2021 consolidated financial statements and its content and presentation are in conformity with applicable regulations.

Responsibilities of the parent company´s directors and the audit committee for the consolidated financial statements

The directors of the parent company are responsible for the preparation of the accompanying consolidated financial statements so that they give a true and fair view of the equity, financial position and results of the Group, in accordance with IFRS-EU, and other provisions in the regulatory framework applicable to the Group in Spain, and for such internal control as they determine is necessary to enable the preparation of consolidated financial statements that are free from material misstatement, whether due to fraud or error.

In preparing the consolidated financial statements, the directors of the parent company are responsible for assessing the Group's ability to continue as a going concern, disclosing, as applicable, matters related to going concern and using the going concern basis of accounting unless the directors either intend to liquidate the Group or to cease operations, or has no realistic alternative but to do so.

The audit committee is responsible for overseeing the Group's financial reporting process.

Auditor's responsibilities for the audit of the consolidated financial statements

Our objectives are to obtain reasonable assurance about whether the consolidated financial statements as a whole are free from material misstatement, whether due to fraud or error, and to issue an auditor's report that includes our opinion.

Reasonable assurance is a high level of assurance, but is not a guarantee that an audit conducted in accordance with prevailing audit regulations in Spain will always detect a material misstatement when it exists. Misstatements can arise from fraud or error and are considered material if, individually or in the aggregate, they could reasonably be expected to influence the economic decisions of users taken on the basis of these consolidated financial statements.

As part of an audit in accordance with prevailing audit regulations in Spain, we exercise professional judgement and maintain professional skepticism throughout the audit. We also:

- Identify and assess the risks of material misstatement of the consolidated financial statements, whether due to fraud or error, design and perform audit procedures responsive to those risks, and obtain audit evidence that is sufficient and appropriate to provide a basis for our opinion. The risk of not detecting a material misstatement resulting from fraud is higher than for one resulting from error, as fraud may involve collusion, forgery, intentional omissions, misrepresentations, or the override of internal control.
- Obtain an understanding of internal control relevant to the audit in order to design audit procedures that are appropriate in the circumstances, but not for the purpose of expressing an opinion on the effectiveness of the Group's internal control.
- Evaluate the appropriateness of accounting policies used and the reasonableness of accounting estimates and related disclosures made by management.
- Conclude on the appropriateness of the directors' use of the going concern basis of accounting and, based on the audit evidence obtained, whether a material uncertainty exists related to events or conditions that may cast significant doubt on the Group's ability to continue as a going concern. If we conclude that a material uncertainty exists, we are required to draw attention in our auditor's report to the related disclosures in the consolidated financial statements or, if such disclosures are inadequate, to modify our opinion. Our conclusions are based on the audit evidence obtained up to the date of our auditor's report. However, future events or conditions may cause the Group to cease to continue as a going concern.
- Evaluate the overall presentation, structure and content of the consolidated financial statements, including the disclosures, and whether the consolidated financial statements represent the underlying transactions and events in a manner that achieves fair presentation.
- Obtain sufficient appropriate audit evidence regarding the financial information of the entities or business activities within the Group to express an opinion on the consolidated financial statements. We are responsible for the direction, supervision and performance of the group audit. We remain solely responsible for our audit opinion.

We communicate with the audit committee of the parent company regarding, among other matters, the planned scope and timing of the audit and significant audit findings, including any significant deficiencies in internal control that we identify during our audit.

We also provide the audit committee of the parent company with a statement that we have complied with relevant ethical requirements, including those related to independence, and to communicate with them all matters that may reasonably be thought to bear on our independence, and where applicable, related safeguards.

From the matters communicated with the audit committee, we determine those matters that were of most significance in the audit of the consolidated financial statements of the current period and are therefore the key audit matters.

We describe these matters in our auditor's report unless law or regulation precludes public disclosure about the matter.

Report on other legal and regulatory requirements

European single electronic format

We have examined the digital files of the European single electronic format (ESEF) of Construcciones y Auxiliar de Ferrocarriles, S.A. and subsidiaries for the 2021 financial year, which include the XHTML file containing the consolidated financial statements for the year, and the XBRL files as labeled by the entity, which will form part of the annual financial report.

The directors of Construcciones y Auxiliar de Ferrocarriles, S.A. are responsible for submitting the annual financial report for the 2021 financial year, in accordance with the formatting and mark-up requirements set out in Delegated Regulation EU 2019/815 of 17 December 2018 of the European Commission (hereinafter referred to as the ESEF Regulation).

Our responsibility consists of examining the digital files prepared by the directors of the parent company, in accordance with prevailing audit regulations in Spain. These standards require that we plan and perform our audit procedures to obtain reasonable assurance about whether the contents of the consolidated financial statements included in the aforementioned digital files correspond in their entirety to those of the consolidated financial statements that we have audited, and whether the consolidated financial statements and the aforementioned files have been formatted and marked up, in all material respects, in accordance with the ESEF Regulation.

In our opinion, the digital files examined correspond in their entirety to the audited consolidated financial statements, which are presented and have been marked up, in all material respects, in accordance with the ESEF Regulation.

Additional report to the audit committee

The opinion expressed in this audit report is consistent with the additional report we issued to the audit committee on February 25, 2022.

Term of engagement

The ordinary general shareholders' meeting held on June 13, 2020 appointed us as auditors for 3 years, commencing on December 31, 2021.

ERNST & YOUNG, S.L.

The original signed in Spanish

CONSTRUCCIONES Y AUXILIAR DE FERROCARRILES, S.A. AND SUBSIDIARIES OF THE CAF GROUP (CONSOLIDATED)



2021 ANNUAL REPORT

The following English translation is provided by the Company for information purposes only, based on the original and official document in Spanish available on the Company's website (www.caf.net). In the event of any discrepancy between the English version and the Spanish original document, the latter will prevail.

FEBRUARY 2022



CONSOLIDATED DIRECTORS' REPORT FOR THE YEAR ENDED 31 DECEMBER 2021



CONTENTS

1 – CAF GROUP BUSINESS MODEL AND OUTLOOK	4
2 – BUSINESS PERFORMANCE AND RESULTS	7
3 – RAILWAY SEGMENT	13
4 – BUS SEGMENT – SOLARIS	19
5 – INVESTMENTS	23
6 – MAIN RISKS AND UNCERTAINTIES	24
7 – STOCK MARKET INFORMATION	28
8 – EVENTS AFTER THE REPORTING PERIOD	29
9 – ACQUISITION AND DISPOSAL OF TREASURY SHARES	29
10 – PAYMENTS TO SUPPLIERS	29
11 – ALTERNATIVE PERFORMANCE MEASURES	29
12 – NON-FINANCIAL STATEMENT — SUSTAINABILITY REPORT	34
13 – ANNUAL CORPORATE GOVERNANCE REPORT	175
14 - ANNUAL REPORT ON DIRECTOR REMUNERATION	255



1 - CAF GROUP BUSINESS MODEL AND OUTLOOK

The CAF Group aims to extend its offering of solutions and consolidate its position as a benchmark in the most important geographical areas with regard to collective mobility, through actions to make mobility systems across the world more sustainable, effective and safe.

Subject to reservations about the future evolution of COVID 19, the inflationary environment, the global components crisis and how these factors may impact the Group's commercial and industrial activity down the line, the Group aims to grow above the market, consolidate its leadership in collective and sustainable mobility, expand margins and consolidate its position as a benchmark in sustainability (ESG) performance.

CAF is a multinational group with over 100 years' experience offering integrated transport systems at the forefront of technology that provide high value-added sustainable mobility for its customers.

With multiple activities and plants and a leader in the railway industry, the Group offers its customers one of the widest and most flexible product ranges in the market, from integrated transport systems to rolling stock (railway and bus), components, infrastructure, signalling and services (maintenance, refurbishment and financing). All this value offer is available on the corporate website.

- In railway rolling stock, which constitutes its main historical activity, the Group offers a wide range of products that includes, among others, from high-speed trains, to regional and commuter trains (diesel and electric), metros, LRVs, or locomotives.
- With regard to buses, the Group offers a wide range of zero-emission full-battery metros and hydrogen fuel cell-powered buses that maintained their leadership position in Europe in 2021 too (Solaris received the Global e-Mobility Leader award for its contribution to the development of zero-emission transport across the world). Its product range is completed with lowemission buses powered by conventional combustion engines, although their importance in Solaris' activities is decreasing, a reflection of the market trend.
- In order to increase its value offering in sustainable mobility and contribute to decarbonisation, CAF is adopting a significant role in hydrogen solutions, such as the following:
 - Europe has chosen the FCH2RAIL consortium led by CAF for the development of the first hydrogen train approved to run on general interest railway networks.
 - CAF is a member of the European Clean Hydrogen Alliance.

The Group provides services to the most diverse customers all over the world: from private or public municipal and regional or national bodies, to other rolling stock manufacturers and private systems operating or maintenance companies, including complex corporate structures in conjunction with entities with a financial profile.

With a strong presence in the international market and with particular focus on Europe, the Group has various factories in countries such as Spain, Poland, UK, France, the US, Mexico and Brazil. The Group also has offices and rolling stock fleet maintenance centres in more than 20 countries on the five continents. This information can be found on its corporate website. This close relationship with customers allows the Group to produce more efficiently and provide an excellent range of assistance and maintenance services.

The Management Model, personalised attention and ongoing improvement guide the Group to meet its customers' needs and expectations, and make each delivery into a recommendation for future business; this was evidenced by the more than 200 projects and orders awarded in over 50 countries in recent years, which have translated into a significant backlog and repeat business from our customers.

Experience in global sustainable mobility



In 2021, CAF continued to strengthen its positioning in strategic markets, among which we can highlight:

- Germany. The world's largest accessible rail market, with an average annual volume of 4,000 million euros in rolling stock for passenger transport (source: UNIFE WRMS forecast 2020 to 2025). The Group highlights the following milestones:
 - 1. Awarded the world's largest battery-powered rail contract for the ZV VRR and NWL transport authorities.
 - 2. Talent 3 platform acquisition agreement. Transaction conditioned by the European Commission and related to the acquisition of Bombardier Transportation by Alstom.
- France. The world's third largest accessible rail market, with an average annual volume of EUR 2.5 billion in passenger rolling stock (source: UNIFE WRMS forecast 2020 to 2025). CAF highlights the following milestones:
 - 1. Contract for the supply of 146 trains for the Paris RER B commuter line awarded to the CAF-Bombardier consortium.



2. Agreement to acquire the Coradia Polyvalent platform and the Reichshoffen plant. Transaction conditioned by the European Commission and related to the acquisition of Bombardier Transportation by Alstom.

Meanwhile, in relation to the Non-Financial Information Statement reflected in this report and the main advances in sustainability, the main milestones have been:

- Updating of the Group's materiality matrix and publication of the first ESG Equity Story (www.caf.net).
- Creation of a specific sustainability section on the website (www.caf.net).
- · Publication of the first Solaris Sustainability Report (www.caf.net).
- · 'Low Risk' rating awarded by the rating agency Sustainalytics.
- Adherence to the SBT initiative (Science Based Targets Initiative) and Race to Zero, as part of the carbon neutrality strategy.

Looking ahead to 2022 and subject to the reservations mentioned in the introduction, the Group aims to:

- · Continue expanding sales at a faster pace than the market.
- · Achieve higher contracts than the sales executed in the year.
- · Advance in the recovery of profitability, increasing EBITDA, Net Profit and Dividend above sales growth.
- Consolidate the Group's position in sustainability, maintaining Solaris' leadership as well as Low Risk rating from the Sustainalytics agency, and increasing sustainable turnover according to the taxonomy.

The main reasons supporting these expectations are as follows:

- Accessible market growth prospects for the Group, driven by regulations and expansive policies such as the European Green Deal, and European recovery funds:
 - In Railway, an interannual growth of 2.3% is estimated until 2025 (source: UNIFE WRMS forecast 2020 to 2025).
 - In sustainable urban Buses (electric, hybrid, hydrogen), an interannual growth of 4.4% is estimated in Europe until 2025 (source: Interact Analysis and the "E-mobility Development & Market Intelligence" of Solaris, CAF Group).



Source: WRMS 2020, UNIFE and InteractAnalysis + CAF Group estimates.

- Systematic and recurring application of expense containment programmes, costs and inventory reduction initiatives and obtain synergies.
- Contingency measures to mitigate the impact of inflation and the global components supply crisis on the Group's businesses.
- Execution of the Sustainability Plan in line with the objectives set out in the Group's ESG Equity Story.
- · CAF's positive assessment and relationship with all its stakeholders.

Finally, in order to strengthen its position within the mobility sector, the Group highlights the following actions:

- Initiate a new strategic cycle based on an updated business model that seeks to maximise value creation and satisfy the stakeholder needs and expectations.
- Make progress in integrated digitalisation and cybersecurity for our processes, products and services.
- Continue with the investment effort in the technological development of zero-emission mobility solutions through various
 initiatives associated with propulsion systems based on energy storage (batteries and hydrogen), where the Group is already
 a market leader. Examples include Solaris' positioning in the electric city bus market in Europe, the high number of catenaryfree tram systems supplied by the railway business, or the wealth of know-how and real experience in the development and
 supply of hydrogen-powered vehicles, especially at the Buses business.
- Consolidate the value proposal for customers through commercial and technical development plans for our components, signalling and systems businesses (CAF Signalling, CAF Power & Automation, CAF Turnkey & Engineering, and CAF Engineering & Modernizations, among others) in order to diversify our integrated offer in mobility.



- Strengthen international growth by exploring traditional and alternative markets with significant potential, including, where applicable, taking advantage of joint ventures or alliances.
- Finalise the agreement to acquire the platforms Coradia Polyvalent, Talent 3 and Reichshoffen plant and integrate them into our business model.

In short, in an increasingly competitive market, the ongoing pursuit of solutions adapted to our customers' needs that increase their satisfaction is part of the Group's DNA, and forms part of the culture shared by all the individuals forming part of the CAF Group, thereby providing a balanced response to the needs of our stakeholders.



2 - BUSINESS PERFORMANCE AND RESULTS

Main indicators (*)

Figures in millions of euros	2021	2020	Change (%)
Order Intake –			
Backlog	3,776	2,123	78%
Book-to-bill ratio	1.3	0.8	66%
Backlog	9,640	8,807	9%
Order backlog / Revenue ratio	3.3	3.2	3%
Profit and cash flow			
Revenue	2,943	2,762	7%
EBITDA	255	201	26%
Consolidated profit/(loss) for the period attributable to the Parent	86	9	853%
Investment in current assets	140	106	33%
CAPEX	46	44	5%
Cash-Flow	62	123	-50%
Capital management and liquidity –			
Net Financial Debt	278	311	-11%
Net Financial Debt / EBITDA ratio	1.1	1.5	-29%
Available liquidity	1,091	1,115	-2%
Equity attributable to the Parent	727	633	15%
Proposed dividend per share	1,000	0,000	-


^(*) The indicators' definitions are included in the "Alternative Performance Measures" section.

ORDER INTAKE

In 2021 the Group regained the high levels of order intake seen pre-pandemic and exceeded its book-to-bill target for the year.

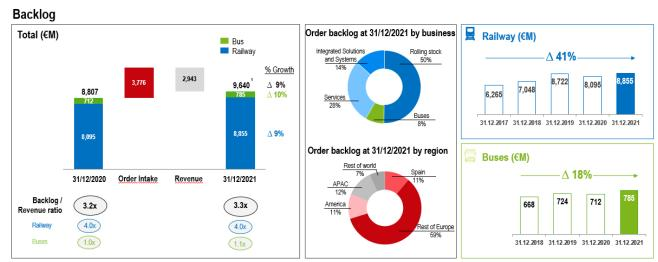


These high backlog figures are the result of the positive trend in order intake across all segments and are concentrated within the European market, where the Group is consolidating its position. The backlog breakdown by segment and geography is as follows:





This has raised the order backlog to its highest level ever, despite the Group's growth in activity during the year, and continues the positive trend seen in recent years, thus confirming that the sector is continuing to head in the right direction, with the Group occupying a privileged position.



¹ This order backlog does not include firm contracts announced during the first few months of 2022 for a value ≻€800M

The order backlog at year-end represents 3.3 times revenue, providing a high visibility of future sales. The backlog is also broadly diversified, both geographically and by business.

PROFIT AND CASH FLOW

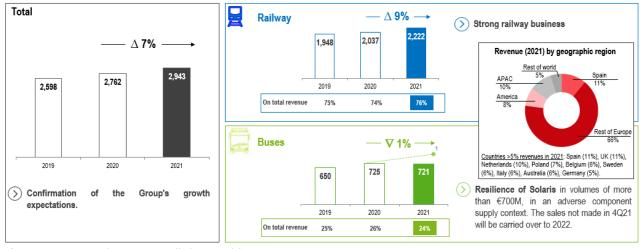
The statement of profit or loss for the year shows an increase in net sales and net income after tax, exceeding pre-pandemic figures:

Profit & Loss and Cash-Flow	Pre-pandemic			
(€M)	2019 ¹	2020	2021	Var. 2021/2020
Revenue	2,598	2,762	2,943	∆ 7%
EBITDA	244	201	255	∆ 26%
% EBITDA Margin	9.4%	7.3%	8.7%	_
D&A and impairments	(81)	(80)	(90)	Δ 11%
EBIT	163	121	165	Δ 36%
Financial result	(62)	(68)	(38)	∇ 44%
Financial income	17	6	7	Δ 15%
Financial expenses	(73)	(48)	(43)	∇ 10%
Exchange differences	(6)	(26)	(2)	∇ 91%
Other financial gains and losses	0	(0)	0	
Profit before tax	99	49	130	∆ 2.7x
Income tax	(36)	(39)	(41)	$\Delta6\%$
Net profit after tax	63	10	89	Δ 8.9x
Non-controlling interests	0	1	3	Δ 3.0x
Profit attributable to the Parent	63	9	86	Δ 9.6x
¹ EBITDA, EBIT, Profit before tax, Net profit after tax and Profit attributable to the Parent are adjust	ted. See Management Report 2019			



The Group's net sales are also at their highest level, reflecting the Group's desire to outgrow the market:

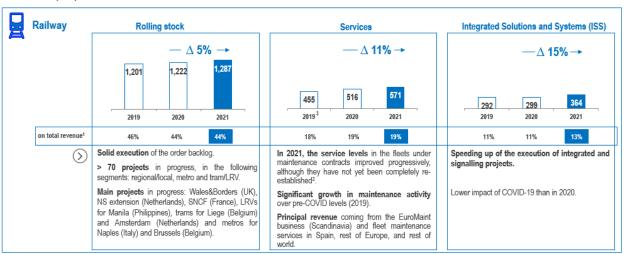
Revenue (€M)



^{1 2021} revenues forecast before the start of the impact of the global component crisis. This revenues forecast is higher than the expected growth for the market

Growth in net sales across all product lines in the railway segment was a particular highlight:

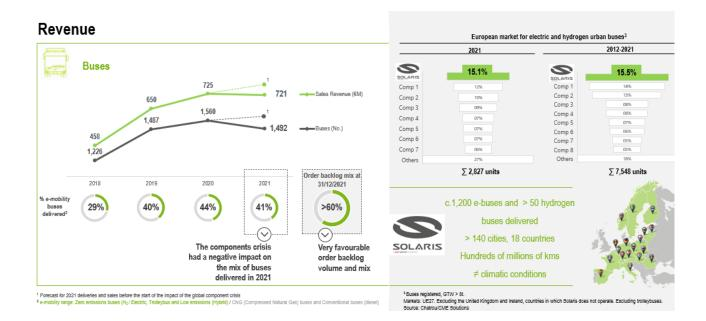
Revenue (€M)



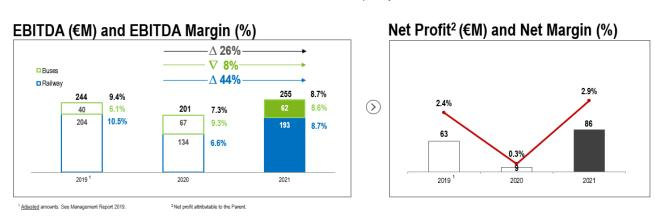
Percentages on total consolidated revenue, including the Bus business.
28% of projects with traffic >90% and 97% of the fleet with traffic >70%.
Includes revenue from Furnishing to talking to the second semaster of 2019.

In the Buses segment, Solaris maintained strong momentum throughout 2021, consolidating its status as the leading supplier of electric and hydrogen buses in Europe. The upward trend in net sales is expected to continue in 2022.





EBITDA also followed an upward path to reach an all-time high of EUR 255 million, up 26% on the EBITDA reported in 2020; a year heavily impacted by COVID-19. Profit attributable to the Parent amounted to EUR 86 million, revealing a rapid recovery from the COVID-19 crisis and also in terms of shareholder remuneration capacity.



The main factors shaping the trend in net profit in 2021 were:

Positive factors:

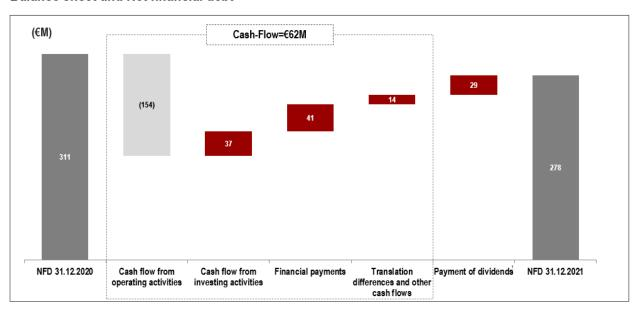
- · Less of an impact from COVID-19 on fleets under maintenance
- · Acceleration of integral projects in the pipeline
- An improvement in the Financial result after optimising financial expenses and achieving a significant reduction in exchange differences
- And an improvement in the tax rate, even when compared with pre-pandemic levels

Negative factors:

- Group activity not yet back to normal in the wake of COVID-19
- · Extraordinary expenses associated with M&A activity
- And lower business volumes and a less favourable product mix at Solaris due to the components crisis

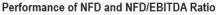


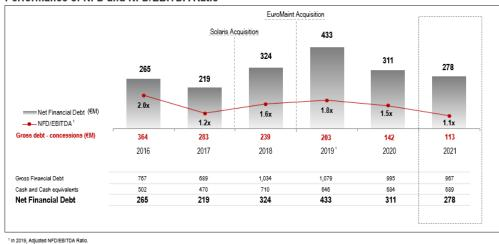
Balance sheet and Net financial debt



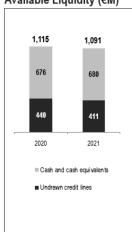
The improvement in EBITDA, coupled with the containment of investment in property, plant and equipment and R&D&I and the maintenance of working capital levels, brought cash flow for the year to EUR 62 million, before dividend payments.

As a result, Net Financial Debt was down 11% to EUR 278 million, thus strengthening the Group's solvency ratios. Thus, the Net Financial Debt / EBITDA ratio was 1.1, below the level reported prior to the acquisitions made by the Group in the last five years (Solaris and EuroMaint, among others).






Available Liquidity (€M)

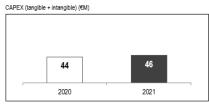


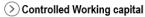
Equity attributable to the Parent improved in an environment of currency stability, in stark contrast to the previous year, which saw significant negative translation differences.

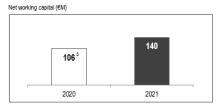


Balance sheet	2020	2021
(€M) Fixed assets ¹	1,162	1,164
Working Capital ³	106	140
Net Assets	1,268	1,304
Equity	644	740
Net Financial Debt	311	278
Other assets and liabilities ²	313	286
Equity and Net Liability	1,268	1,304





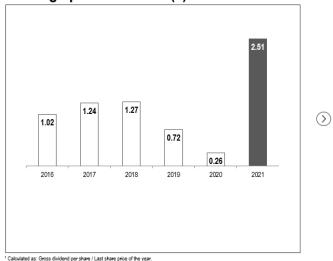




ncludes tangible Assets, intangible Assets, investments using the equity method, Other non-current assets, Other non-current financial assets excluding the items included in the net financial debt calculation

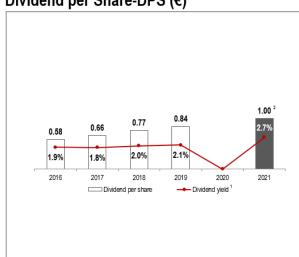
As a result, the proposed appropriation of earnings includes EUR 34 million as a dividend payout, representing EUR 1 gross per share and giving rise to higher dividend per share values than the levels seen pre-pandemic.

Earnings per Share-EPS (€)



1 Calculated as: Gross dividend per share / Last share price of the year.
2 Dividend per share against FY 2021 (©. 40 Interim dividend + © .60 ordinary dividend subject to approval by the General Shareholders' Meeting of 2022).

Dividend per Share-DPS (€)



Curing PT 2021, the parameters of this indicator wave modified as a result of the reclassification to heading "Non-current provisions" of the consolidated balance sheet of part of the provisions for guarantees that were formerly recorded under heading "Current provisions" of the consolidated balance sheet. This indication has received an increase of Selfal in southior, coaling a 51 December 2014.



3 - RAILWAY SEGMENT

COMMERCIAL ACTIVITY

Commercial activity in 2021 reached levels of order intake that will enable the Group to continue growing, with the Book-to-Bill indicator at levels above 1 across all product lines, highlighting the achievements made in the two major European railway markets, France and Germany, and the growing position of the Group in Europe.

Europe -

- At the beginning of the year, the consortium featuring CAF was awarded the contract to manufacture 146 trains, tendered by the RATP, to provide service on the north-south axis (RER-B) of the Paris commuter network, operated jointly by the RATP and the SNCF.
- In mid-2021, German authorities ZV VRR and NWL responsible for transport in the North Rhine-Westphalia region, the most populated in Germany and whose capital is Dusseldorf awarded CAF the contract for the manufacture of more than 60 electric train units and their maintenance for 30 years. The peculiarity of the contract is that it is for battery-powered trains that are also able to run on catenary tracks by absorbing energy from the catenary by means of a pantograph, much like a conventional unit. This award is, to date, the largest openly tendered contract in the world for this type of technology.
- Still within the German railway market, it's worth mentioning the signing of a new contract with operator Ruhrbahn GmbH, for the supply of 51 units that will run on the tram network that serves and connects the cities of Essen and Mülheim via a route spanning 155 km and provides service to more than 150 million passengers annually, in a totally environmentally friendly way.
- In Freiburg, the operator VAG Freiburg has renewed its trust in our company by exercising an option to extend the supply contract for the trams that are already in operation, bringing the total fleet to 25 units. The so-called gateway to the Black Forest relies on our trams for its mobility, in accordance with its demanding sustainability and environmental policies.
- A similar story has unfolded in neighbouring Belgium, where operator De Lijn has decided to expand its CAF tram fleet to 106 units. These latest acquisitions will run in the city of Antwerp and are novel in the sense that they are bi-directional tram units. This is the fourth extension option exercised by De Lijn since the initial contract was signed, which clearly shows the good work the company has performed and the satisfaction of our client with the contracted product.
- In Sweden, the public company AB Transitio once again entrusted our company with the manufacture of 28 new train units, exercising one of the options under the existing framework agreement between the two companies. These units purchased by AB Transitio will be leased to the regional administrations of Jönköping County, Kalmar County, Kronoberg and Blekinge. It is a fine example of forward-looking collaboration between administrations, since the plan to electrify the Kustpilen line, on which the new units will run, together with the Krösatågen line, has precipitated the decision to acquire bimodal battery-powered units.
- On the Iberian Peninsula, Metro Málaga has renewed its trust in CAF to expand its fleet to 18 units. While in neighbouring Portugal, CARRIS the operator of the Lisbon tramway service has placed an order for 15 new units to renew the rolling stock serving line 15 (Carreira 15), which runs parallel to the mouth of the Tagus River and connects the main tourist areas of the Portuguese capital, such as Praça do Comércio, Belém and the Jerónimos Monastery, as well as the city's main transport hubs.
- Regarding railway maintenance activities, in addition to the aforementioned 30-year maintenance contract associated with
 the delivery of fleet for the German authorities ZV VRR and NWL, we must highlight the formalisation of the maintenance
 contracts for the metric gauge fleet and the new units for line C9 of the Madrid commuter trains, both contracts with Renfe.
- EuroMaint also made a significant contribution to the backlog during the period, highlighting the contract for the maintenance
 of the units running on the Krosatag line with Swedish operator SJ, and the refurbishment of sleepers for the same operator.
- Finally, it should be noted that, in relation to predictive maintenance and incident analysis, Spoorwegen the public transport
 operator in Oslo is testing the benefits of LeadMind during the trial phase for the first units arrived in the Norwegian capital,
 out of 87 contracted.

Other markets -

- In the other markets, CAF's first ever train supply contract in Canada is a definite highlight. The city of Calgary has chosen CAF's Urbos trams to serve its citizens on the Green Line, which will cross the city from north to south along a route spanning 46 kilometres and 29 stops, serving more than one million inhabitants. To succeed in this task, they plan to rely on 28 tram units. The contract also envisions the possibility of increasing the agreement by up to 24 additional LRVs.
- In the United States, in Maryland and Kansas to be precise, contracts have been signed to expand the Purple Line fleet to 28 units, and the trams that serve the largest city in Missouri to 8 units.
- In addition to the contract extensions described above, Transport for New South Wales has decided to increase its initial order to 16 units to provide service on the Inner West Light Rail line in Sydney.
- In other business lines, the refurbishment area reached another big milestone by signing a contract for the comprehensive refurbishment of the trains that operate on line 1 of Cairo, in Egypt, with the state company National Authority for Tunnels (NAT), responsible for managing the Egyptian capital's metro. To carry out the comprehensive refurbishment of 23 units currently operating on Line 1, the refurbishing of the new Kozzika maintenance depot and maintenance of the refurbished units for a period of two years. The project is supported by the Fund for the Internationalisation of the Company (FIEM).



CAF-Signalling continues to consolidate its position in the railway signalling sector as a benchmark for quality and reliability.
 Proof of it, CAF Signalling was awarded a contract to implement our latest electronic interlocking technology along the 153 km section between Çerkezköy and Kapikule, belonging to the line that connects Halkaki station in Istanbul with the Turkish-Bulgarian border at Kapikule, in addition to the installation of a CTC for the line.

In addition to the contracts carried out in the year, in the final stretch of the year, an agreement was formalised for the acquisition of the Reichshoffen production plant in France, together with the Coradia Polyvalent and Talent 3 platforms. A new production centre from which to meet the needs of the French and German markets, in which the acquired platforms are also well established and widely used. Testing was therefore started on the cross-border France-Germany Coradia Polyvalent at the DB Systemtechnik German Railways test centre in Minden, where it will be certified and approved by French certifying body Certifer and its German subsidiary AEBT. As an example for the Talent 3, we can indicate that it has been in service with German operator Vlexx in the Saarland region since the end of the last decade, and framework agreements have been signed for the supply of new units in Austria and Germany.



INDUSTRIAL ACTIVITY

Of the nearly 38 projects that were either in the manufacturing or delivery phase in 2021, approximately 23 of them in the manufacturing phase kept our industrial plants and facilities busy throughout the year.

Some have already been completed, such as the project for the 130 trailer cars for North American operator Amtrak, following delivery of the last 11 units, the project to deliver 21 trams to the city of Budapest, with the completion of the last 9 units of 5 cars; the last train that completes the 4 compositions of 5 cars of the 6,000 series for Barcelona Metro, the last 3 trams of 7 modules under the initial project for 22 tram units signed with the city of Utrecht, as well as the last 7 trams of 7 modules for Vitoria/Gasteiz, and the last 3 trams for the city of Freiburg.

Other projects, already started in previous years, continued with further deliveries throughout 2021, such as the additional cars for Northern Ireland operator NIR with the delivery of 6 units of 3 cars, the trains for British operator West Midlands, with the delivery of 5 two-car units and 7 units of 4 cars, as well as the 21 three-car compositions and 21 more four-car compositions for Dutch operator Nederlandse Spoorwegen, the 10 Metro units under the 22-train contract signed with the city of Brussels, and 10 six-car compositions for Napoles Metro. This list also includes 15 LRVs (Light Rail Vehicles) out of the total of 30 units under the contract signed with Manila, 5 trains out of the 12 ordered by German operator Schönbuchbahn, as well as a significant number of trams, including 5 for Luxembourg, 34 for Amsterdam, 34 for De Lijn, 15 out of the 20 arranged by the city of Liège and 8 out of the 21 for Birmingham.

The production facilities have also delivered the first 8 trams for the state of Maryland, the first 3 trains for Amsterdam Metro, as well as the 8 two-car trainsets and 2 three-car trainsets under the contract signed with British operator Wales and Borders, 4 of the 5 trams under the extended agreement reached with the Dutch city of Utrecht, the first tram for Parramatta, and the first 2 trams for Antwerp.

As for the other projects, which are now in the initial manufacturing phases, it is worth highlighting the advanced production under the contracts signed with Australian operator New South Wales, Docklands Light Railway in the city of London, or the extension of the contract for the city of Istanbul.

The most relevant products manufactured in 2021 were as follows:

	No. of cars
Long-distance Amtrak cars	11
Additional medium-distance cars – NIR	18
Medium-distance DMU West Midlands (two-car units)	10
Medium-distance DMU West Midlands (four-car units)	28
Medium-distance DMU Wales and Borders (two-car units)	16
Medium-distance DMU Wales and Borders (three-car units)	6
Commuter trains for NS (three-car units)	63
Commuter trains for NS (four-car units)	84
Bruselas Metro	60
Napoles Metro	60
Amsterdam Metro	9
Barcelona Metro S/6000	5
LRV for Maryland	40
LRV for Schönbuchbahn	15
LRV for Manila	120
Trams for Budapest	45
Trams for Luxembourg	35
Trams for Amsterdam	170
Trams for Freiburg	21
Trams for Utrecht	21
Extension of five trams for Utrecht	28
Trams for Vitoria-Gasteiz	7
Trams for Parramatta	7
Trams for Liège	105



Trams for Lijn	170
Trams for Antwerp	10
Trams for Birmingham	40
TOTAL	1,204

BOGIES

With mechanic-welded chassis	,319
------------------------------	------

WHEEL SETS AND COMPONENTS UNITS - (MiiRA)

Assembled axles (power car + push-pull car)	4,866
Loose axle bodies	10,022
Monoblock wheels	50,488
Elastic wheels	3,329
Gear units	2,122
Bandages	719



R&D+i ACTIVITY

In relation to CAF and CAF I+D, the new 2021-2022 Innovation Plan for the CAF Group was drawn up in early 2021, which is suitably aligned with the Strategic Plan.

The Innovation Plan envisions a total of 81 projects, 56 of which are in the Corporate R&D Plan and 25 are included in the Product Plans of the various businesses.

To finance these projects, the Group has relied on various types of R&D subsidies, most notably the aid obtained from:

- · Provincial Government of Guipúzcoa
- · Basque Autonomous Community Government
- · Spanish Ministry of Economic Affairs and Digital Transformation
- · European Commission

Projects in which CAF, CAF I + D and different subsidiaries participate have been promoted in the Plan implemented, having continued to collaborate very intensively with different technology centers and universities.

The projects included in the 2021-2022 Innovation Plan encompassed the following fields:

- · Specific railway products.
- Digital Train, which comprises projects to gather and process operational data for use in product and maintenance enhancements.
- BigData technologies, advanced modeling, digital twin and artificial intelligence.
- Energy management and eco-design, which include projects related to the reduction and optimisation of consumption on trains and in the global system, and alternative propulsion systems such as those based on battery energy storage or the use of hydrogen as fuel.
- · On-board and fixed signalling.
- · Traction.
- · Autonomous vehicle.
- · Virtual validation and certification.
- Specific products and technologies using basic railway technologies, traction, wheel sets and axles, gear units, control and communications, maintenance, etc.

All of the above combined the execution of projects aimed at assimilating technologies with the development of products based on such technologies and strategic projects.

The CAF Group participates in joint projects at state level and also as part of the European Union's Framework Programme (H2020). Noteworthy projects included:

- SHIFT2RAIL (www.shift2rail.org), as a founder member of the Shift2Rail JU (Joint Undertaking), which promotes railway R&D activities as part of the Horizon 2020 programme, CAF is involved in various technology development projects (PIVOT 2, IMPACT2, CONNECTA 2, CONNECTA 3, PINTA 3, X2RAIL 3, X2RAIL 5, FINE 2, IN2TEMPO, FR8RAIL 2, FR8RAIL 4, IMPACT 2, LINX4RAIL, TAURO and FORZDM) which are scheduled to continue until 2023.
- CLUG (www.clugproject.eu), a project promoted by the infrastructure managers that aims to demonstrate an autonomous train positioning system up to SIL4 safety level through sensors such as GNSSs, IMUs, Tachometers and Digital Maps.
- iRel40 (www.irel40.eu), a project promoted by the European electronics industry with the general aim of making reliability a differentiating factor for electronic components and systems manufactured in Europe, with CAF's particular objective being to apply it to its electronic systems developed in-house.
- REALTRAIN, which is part of CAF's strategic digitisation initiative and is aimed at developing a new generation of more competitive trains and services through the digitally secure capture, storage, processing and advanced analysis of all the train operations data.
- 5GRAIL (www.5grail.eu), a communications project that aims to verify the first set of FRMCS (Future Railway Mobile Communication System) specifications and standards, which will consist of the global 5G standard for railway operational communications both in Europe and for the obligations of railway organisations outside Europe.
- 5GEuskadi (www.5g-euskadi.com), a project featuring of a total of 19 agents, including technology centres, universities and companies from the Basque industrial fabric that have come together to experiment with 5G network deployments, provide network management techniques that enable 5G technology and develop use cases.
- FCHRAIL, a project within the framework of FCH JU (Fuel Cells and Hydrogen Joint Undertaking), which consists of the design and manufacture of a prototype based on an existing RENFE three-car commuter unit, specifically the CIVIA series.



Under this project, a new electric generation system will be installed based on the hybridisation of energy from hydrogen cells and LTO batteries, integrating with the vehicle's existing traction system, making it one of the first railway demonstrators of a bimode vehicle with a hydrogen cell.

The most significant engineering projects undertaken during the year were as follows:

- Trams for Amsterdam (The Netherlands)
- · Locomotives for the RATP (France)
- · Electric multiple units for Schönbuchbahn (Germany)
- · Automated metro for STIB (Brussels)
- · DMUs for West Midlands (UK)
- · Metro Napoles (Italy)
- · LRVs for Manila (Philippines)
- · Metro Amsterdam (The Netherlands)
- · Trams for Oslo (Norway) and Lund (Sweden)
- · Extension trams Freiburg
- · DMUs for Wales & Borders (Keolis)
- · Intermediate cars and rehabilitation of Units for NIR
- · Tram for Parramatta
- · Refurbishment of Units Metro of Medellin
- · Extension of Units Civity for NS (The Netherlands)
- · Trams for Lijn (Antwerp)
- · Units of Metro for Docklands (London)
- · DEMU Long Regional for Transport of New South Wales (TfNSW)
- · Tram of Birmingham
- · Tram of Jerusalem
- · Trains TET AMLD SNCF
- · Metric-gauge and Alpine trains (Cercedilla Los Cotos) for Renfe
- · Electrical units for RATP RER (France)
- · Metropolitan and regional trains for Myanmar
- Trains for AKT Transitio (Sweden)
- Tram for Lisbon
- · Extension of Sydney tram
- · Extension of Malaga tram
- · Extension of Kansas tram
- · Tram for Essen (Germany)
- · Regional trains for VRR (Germany)
- Trams for Calgary Green Line Light Rail (Canada)



4 - BUS SEGMENT - SOLARIS

Solaris still leader in European zero-emission bus market.

Manufacturer sums up 2021.

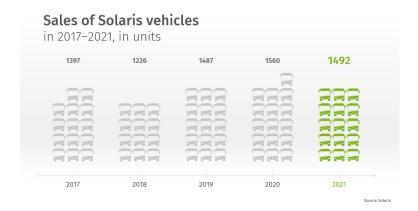
- Solaris sold a total of 1,492 vehicles in 2021
- · Its revenues stood at EUR 721 million
- The company maintained its no.1 position in the zero-emission bus market in 2021, with a market share of 15.1%
- Between 2012 to 2021, Solaris was the biggest zero-emission bus manufacturer in the European market, with a market share of 15.5%

In 2021, just as in 2020, most of the world's economies faced unprecedented challenges. The last few months have also been difficult for the European public transport sector and vehicle manufacturers. Firstly, due to a global electronic components crisis where a major supply disruption has occurred. Secondly, the COVID-19 pandemic and related restrictions have prompted Solaris to establish special procedures and to develop solutions to ensure the continuity of its business activities. However, Solaris has proved that, even in the toughest of times, it keeps the promises made to its clients and business partners. The great deal of effort the whole organisation and its employees have put into continuing its activities and implementing protective measures have thus yielded tangible results.

Despite the ongoing pandemic, which has had a significant impact on many sectors of the economy, including the automotive industry, Solaris reported solid financial results and sales in 2021. In this period, the company generated revenues of EUR 721 million.

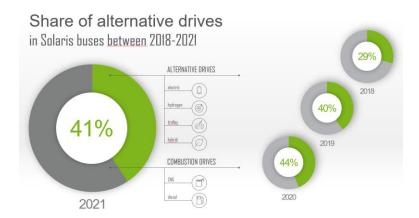


Solaris has maintained its leading position in the European zero-emission bus market (market share of 15.1%). It delivered a total of 400 zero-emission buses to its customers, which means that in the period from 2012 to the end of 2021 Solaris was Europe's largest supplier of zero-emission electric battery buses with an average market share in this segment of 15.5%.



The company sold a total of 1,492 units in 2021, of which low- and zero-emission vehicles (i.e. electric, hydrogen and hybrid buses, as well as trolleybuses) accounted for 41%.





In 2021, Solaris delivered its buses to customers across 18 countries. The main recipients of Solaris vehicles included, among other carriers, operators from Poland, Germany, Spain, Estonia, Italy, Romania, the Czech Republic, Israel and Switzerland. For the 19th consecutive year, Solaris held the leading position in the low-floor city bus market in Poland, with a market share of 63.7%. This market accounted for 28% of Solaris' total sales in 2021.

It is also worth noting that Solaris sold 54 hydrogen buses in 2021. The Solaris Urbino 12 hydrogen bus was launched in 2019. Since then, interest in this technology has soared, which is reflected in the number of orders for this type of vehicle in 2021 and in units ordered for 2022 and beyond.

Solaris' most relevant contracts (partially or fully executed) were as follows in 2021:

- A contract for the delivery of a total of 123 e-buses to Romania, which allowed Solaris to solidify its position as an e-mobility leader in this market. In a government tender launched by the Romanian Ministry for Public Works, Development, and Administration (Ministerul Lucrărilor Publice, Dezvoltării Şi Administraţiei), with seven local towns and cities as beneficiaries, Solaris was awarded a large order for 123 out of 131 e-buses. In 2021, Solaris delivered its electric buses to the towns and cities of laşi, Sibiu, Sighetu Marmaţiei, Suceava, Târgu Mureş and Piteşti. According to the schedule, the contract will be completed by the end of 2022.
- Also in 2021 Solaris won a tender for the delivery of 250 Solaris Urbino 12 buses, fuelled with compressed natural gas (CNG), for Madrid's EMT operator. Deliveries began in 2021 and are expected to be completed in 2023. This is the first contract won by Solaris in the Spanish capital. Empresa Municipal de Transporte (EMT) in Madrid is the largest public transport operator in Spain and the second largest in Europe. The operator has set itself an ambitious goal of having solely electric, hybrid and CNG buses on the streets of Madrid by 2023. The plan envisages replacing all their diesel vehicles with CNG buses. That is why, at the beginning of the year, EMT launched a tender for 520 12-metre CNG-fuelled vehicles. Solaris will supply up to 250 of them.
- It was also in 2021, and again in Spain, that Solaris won another order for the delivery of 24 electric buses for the operator TMB Barcelona. The Solaris Urbino electric units will make their way to the capital of Catalonia by the end of 2022. It was in 2015 that Solaris vehicles first joined the bus fleet of the operator Transports Metropolitans de Barcelona (TMB). All Solaris buses ordered by the operator feature hybrid or electric drives.
- One of Solaris' main sales markets in 2021 was Estonia, mainly due to the execution of deliveries and the tenders (launched by operator TLT in Tallinn) won by Solaris. Last year, representatives of Solaris Bus & Coach and the Estonian company Aktsiaselts Tallinna Linnatransport (TLT) signed a contract for 100 environmentally-friendly CNG-powered city buses. Of these, 65 of them are Solaris Urbino 12 vehicles, while the remaining 35 are Solaris Urbino 18 articulated units. The deliveries are scheduled to end in 2022. Pursuant to the contract, TLT can, as an option, order an additional 20 Urbino 12 CNG and 30 Urbino 18 CNG vehicles. The capital city of Estonia is one of the world's leading smart cities and one of the e-cities relying on ICT technologies to improve the interactivity and efficiency of its urban infrastructure. Therefore, it comes as no surprise that Estonia's largest public transport operator, Aktsiaselts Tallinna Linnatransport, has again decided to sign a large contract with Solaris for the supply of CNG-powered buses. 200 vehicles of this type, ordered by TLT in 2019-2020, are already operating on the streets of Tallinn.
- In 2021, Solaris also won a significant order for 161 Urbino 12 hybrid (diesel-electric) buses from Opérateur de Transport de Wallonie (OTW), a public transport operator in the French-speaking part of Belgium. Deliveries to Namur, Liège and Charleroi are scheduled for 2022.
- Moreover, it is worth mentioning that, in 2021, Solaris won its first orders for e-buses in the Czech Republic, one of its key markets. So far, the manufacturer had only delivered diesel, CNG and trolleybuses there. This time, Solaris signed an agreement with transport operator Dopravní Podnik in Ostrava (DPO) for the supply of 24 Urbino 12 electric buses, together with charging infrastructure. The deliveries are scheduled to end in 2022.

Hydrogen technology has played an important role in the development and sales strategy of the business. At the beginning of 2021, Solaris joined the European Clean Hydrogen Alliance. This is an initiative led by the European Commission. Its goal is to scale up, by 2030, the production and deployment of hydrogen as a fuel produced by low-emission technologies and renewable



energy sources. The European Clean Hydrogen Alliance is one of the many measures taken by the European Union to strengthen its position as a world leader in the production and deployment of hydrogen in industry and the energy grid. It is also one of a series of actions aimed at supporting the EU's goal of achieving carbon neutrality by 2050.

For Solaris, hydrogen technology is not only a harbinger of future development, but has already translated into tangible orders and generated revenues. In 2021 alone, the bus manufacturer delivered 54 zero-emission hydrogen buses to customers from Italy, Germany, the Netherlands and Sweden. In the same year, the company signed further contracts for hydrogen buses, among others, for the German market. 13 Solaris Urbino 12 hydrogen units will be handed over to carrier In-der-City-Bus, responsible for public transport in Frankfurt.

Apart from its leading position in Europe for electric, hybrid, CNG and hydrogen buses, Solaris is also Europe's largest supplier of trolleybuses. In 2021, the company sold a total of 118 Solaris Trollino 12-metre and 18-metre trolleybuses, and they made their way to operators from Germany, France, the Czech Republic, Romania, Poland and Hungary.

As is the case for the entire CAF Group, sustainable development and ESG issues are also an important component of Solaris' development strategy. In 2021, Solaris published its first Sustainability Report. It was drawn up in accordance with the GRI Standards guidelines, which is an international standard for reporting on both responsible business and sustainable development issues.

The report is the first publication to present the full range of data and information on the company's ESG-related initiatives in such a comprehensive manner. It provides an extensive description of the company's impact on the economy, the environment and society. Its three main chapters correspond to the pillars of the company's activity: "Responsibility along the value chain", "People – the greatest asset" and "Zero emissions future". The topics addressed in the document were selected during internal workshops and suggested by stakeholders.

The document was awarded the prize for 'Best debut' at the Sustainability Report competition. As emphasised by the jury, the prize was awarded "for a report that contains a lot of well-prepared information, with a clear layout, a concrete set of ESG actions and an interesting description of the company's role in the 'zero-emission' future".

The report is available on the company's website at: https://www.solarisbus.com/public/assets/content/firma/csr/Solaris_Raport_Zrownowaonego_Rozwoju_2020.pdf. It is available in Polish, English and German. To help protect the environment, the company has decided to publish the report on the Internet only. The 2021 report will be published in the second quarter of 2022.

In 2021, for the second straight year, due to the COVID-19 pandemic, Solaris Bus & Coach sp. z o.o. was forced to operate under unusual conditions when it comes to its trade fair and exhibition activities. Restrictions, lockdowns and the closure of entire sectors in several countries led to the vast majority of events in which the company had planned to participate being cancelled or postponed.

In 2021, Solaris took part in the Transexpo trade fair in Kielce from 27-29 October, where it exhibited three of its zero-emission models: the electrically powered Urbino 9 LE electric, the Urbino 15 LE electric, and the Urbino 12 hydrogen buses. The hydrogen-fuelled Solaris bus won the "best product" medal at the Targi Kielce Fair in the Bus category, while the battery-powered Urbino 9 LE bus, launched a month earlier, was awarded a distinction from the jury.

Solaris also took part in the Local Public Transport Days in Tampere, Finland, on 23 and 24 November, where the manufacturer exhibited its Urbino 15 LE electric bus. At the same time (23-25 November 2021), the bus manufacturer participated in the Czechbus trade fair in Prague (Czech Republic) demonstrating its latest achievements in electric mobility, namely the Urbino 12 hydrogen and the Urbino 9 electric buses.

In 2021, Solaris also continued its #SolarisTalks, industry meetings focused on exchanging experiences and discussing the future of urban mobility. Due to pandemic-related restrictions, the 2021 conference was held as a virtual event. The change of format opened up new possibilities. A virtual stage, on which various presentations took place, could be followed from anywhere in the world. Participants included our clients, business partners, local authorities and Solaris followers and from all over Europe. The programme was divided into two sessions: one on electrical issues and the other dedicated to hydrogen. The #SolarisTalks online conference was attended by almost 700 participants from 38 different countries. This widespread interest and geographical diversity show how important the topic of electric mobility is right now. All conference materials and videos are available at: https://www.youtube.com/channel/UCQaJOZ44gRiEbfzLfoB76xw

Unable to participate in conventional trade fairs or other promotional events, the manufacturer decided to introduce its latest product through the virtual marketplace. On 30 September 2021, the Solaris Urbino 9 LE electric bus was launched on the Internet. Thus, Solaris managed to keep its word when it came to the date of the presentation of its new product to the public and it enabled all interested stakeholders to take part in the event, while respecting all sanitary precautions.

Following the launch of this bus, which meets the requirements for vehicle classes I and II, the manufacturer continues to expand its range of electric vehicles that can be successfully deployed as city and intercity buses. Full coverage of the launch is available at: https://www.solarisbus.com/pl/premiera. The event has been viewed more than 60,000 times on various virtual channels.

In relation to new products, in 2021 in addition to the launch of its new midi-class e-bus, Solaris continued its work on the development and eventual launch of an 18-metre e-bus, which will use a new-generation hydrogen fuel cell for propulsion. Moreover, apart from the new cell, the bus will be equipped with cutting-edge advances and dedicated solutions related to the



use of hydrogen as a fuel. In 2021, work began on the construction of two prototypes, which are scheduled for completion in the second quarter of 2022. As a result, the Solaris offering from 2022 onwards will include hydrogen buses at the most common lengths seen in public transport: 12 and 18 metres (articulated).

Meanwhile, development work on a 24-metre bi-articulated electric bus continued at a good pace throughout 2021. This project is being pursued, among other things, in connection with an order for the delivery of 14 units to Aalborg in Denmark.

As for the future, the company has a healthy order book. At the end of 2021, it contained 1,260 buses, thus ensuring high levels of activity throughout 2022.



5 - INVESTMENTS

Capital expenditure by the CAF Group throughout 2021 amounted to EUR 22 million. The most salient investments are as follows:

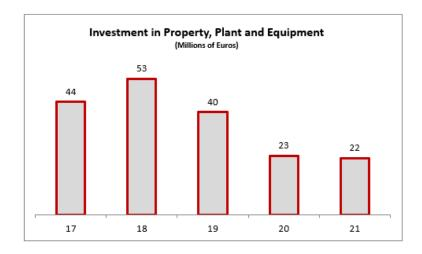
At the MiiRA wheelsets and components business, the wheel forging furnace floor was refurbished and updated; an investment that must be made periodically due to its deterioration caused by the activity. The painting area was also modernised, on the one hand, through the acquisition of a new axle painting machine, and on the other hand, through the automation of the wheel painting process, all with the aim of obtaining improvements in quality while reducing process costs.

Regarding the train manufacturing area, the process of transforming the production model continues affecting all manufacturing phases. Highlights here include the acquisition of new production equipment, such as sanding robots, paint mixers, electrical subunit stamping machines, as well as a new three-dimensional measuring machine for bogie frames. Further highlights are the investments made at the Zaragoza plant, which mainly include the modernisation of the facilities and equipment of the warehouse that will be used to centralise the manufacturing of the Urbos platform trains, which has the additional objective of optimising the layout and improving the shunting process for the manufactured units.

Another highlight was completion of construction on the new office building at the Beasain plant, which houses the project monitoring and inspection area, as well as the Corporate Quality and Marketing departments. In the Digital area, the technological renewal of servers has been carried out to increase processing capabilities and thus meet the needs of the business in terms of both availability and capacity, as well as the expansion of the storage infrastructure to respond to the organic growth in the organisation's data and information.

In the international arena, highlights for the period included the process of expanding and modernising the plant located in the French town of Bagneres de Bigorre, which this year will focus on remodelling the logistics zone. The facilities and equipment will be upgraded to improve delivery and storage capabilities and enable better management of materials and equipment as part of the plant's production process. The vehicle testing area was also renovated following the purchase of a new test bench and various upgrades made to the existing facilities. All this is to cope with the increase in the volume of projects that the CAF Group plans to carry out in France over the coming years.

Lastly, in the buses segment, Solaris is undertaking a major investment plan at its Bolechowo and Sroda Wielkopolska plants in Poland in a bid to modernise and increase the production capacity of its facilities. This comes in response to the subsidiary's extensive backlog and growth forecasts, mainly in the field of zero-emission vehicles such as electric and hydrogen bus models. A further highlight is the expansion of the logistics area at the Bolechowo factory, with the start-up of a new warehouse that will ultimately improve the plant's logistics process and increase charging infrastructure, which is needed to meet Solaris' current product mix, which has seen a significant increase in the production of electric buses, and to optimise the high-power vehicle testing process.





6 - MAIN RISKS AND UNCERTAINTIES

The CAF Group is exposed to various risks inherent to the activities it carries on and to the various countries and markets in which it operates, which might prevent the achievement of its objectives.

With the commitment to addressing this matter, the CAF Group's Board of Directors establishes the mechanisms and basic principles to appropriately control and manage risks through the General Risk Management and Control Policy. This policy, which is aligned with the Group's mission, vision and values, expresses its commitment to providing greater certainty and security in:

- · Achieving the strategic objectives set by the CAF Group with a controlled volatility;
- · Providing the utmost level of guarantees to shareholders;
- · Protecting the CAF Group's results and reputation;
- · Defending the interests of its stakeholders; and
- · Ensuring business stability and financial strength in a sustained way over time.

To do so, the General Risk Management and Control Policy is implemented throughout the entire CAF Group by means of an Integrated Risk Management and Control System. This system constitutes a series of rules, processes, procedures, controls and IT systems, whereby all the risks are appropriately managed by means of the following system phases and activities, which include:

- 1. Establishment of the risk management context for each activity by setting, inter alia, the level of risk the Group considers to be acceptable.
- 2. Identification of the various risk types, in line with the main risks detailed in the Policy, faced by the Group.
- 3. Analysis of the risks identified and what they entail for the CAF Group as a whole;
 - Corporate Risks Risks affecting the Group as a whole.
 - Business Risks Risks specifically affecting each of the businesses/projects, which vary in accordance with the particularities of each of them.
- 4. Risk assessment based on the level of risk that the Group considers acceptable (risk appetite).
- 5. The measures envisaged to address the identified risks; and
- 6. Regular monitoring and control of current and potential risks through the use of information and internal control systems.

The Integrated Risk Management System adopted by the CAF Group detailed above is aligned with international standards as regards the use of an effective methodology for the comprehensive analysis and management of risks and the Three Lines of Defence Model in relation to the allocation of responsibilities in the risk management and control area.

In this regard, the Board of Directors is ultimately responsible for the General Risk Management and Control Policy, and approves the appropriate procedures to identify, measure, manage and control risks. It is also responsible for establishing clear lines of authority and responsibility, and requires the existence of appropriate methodologies to measure the various types of risks and the effective internal controls to manage them. It is the body responsible for establishing and monitoring the Integrated Risk Management and Control System implemented at the Group and verifies whether the significant risks for the Group are consistent and fall within the defined risk tolerance level.

The Audit Committee is responsible for the independent oversight or assessment of the effectiveness of the Integrated Risk Management and Control System implemented and of the procedures designed to monitor it. To do so, it will be supported by the Risk Management Department and additionally by the Internal Audit function.

The most significant risks facing the Group can be categorised as follows:

- Strategic risks: these are risks arising from the uncertainty that macroeconomic and geopolitical conditions represent, in addition to characteristics inherent to the industry and markets in which the Group operates and the strategic planning and technological decisions adopted.
- Financial Risks: arising from market fluctuations (financial and commodities markets), contractual relations with third parties (customers, debtors) and counterparties related to investments in financial assets and financial liabilities (banks, investors). The subcategories of risks that are included are as follows:
 - Market risk, which includes the following risks:
 - Interest rate risk: risk of fluctuations in interest rates that might give rise to changes in the Group's profit or loss and the value of its assets and liabilities.
 - Foreign currency risk: risk arising from fluctuations in exchange rates of one currency with respect to another with a possible effect on future transactions and the valuation of assets and liabilities denominated in foreign currency.
 - Commodity price risk: risk arising from changes in prices and market variables relating to commodities required in the businesses' supply chain.



- Credit risk: this risk relates to doubtful debts, insolvency proceedings or bankruptcy or possible default on payment of
 quantifiable monetary obligations by counterparties to which the Group has actually granted net credit that is yet to be
 settled or collected.
- Liquidity and financing risk: in relation to liabilities, it is the risk tied to the impossibility of performing transactions or breach of obligations arising from operating or financing activities due to a lack of funds or access to financial markets, either because of a drop in the company's credit rating or other reasons. In relation to assets, it is the risk of being unable to find at any given time parties to purchase an asset at the arm's length price or to obtain an arm's length price.

The Group's exposure to market risk and credit risk is detailed in Note 5, "Management of financial risks", and the use of derivative financial instruments to hedge the risks to which its activities are exposed is detailed in Note 17, "Derivative financial instruments", to the consolidated financial statements. Liquidity risk is addressed further in the following section.

- Legal Risks: arising from the preparation and performance of various types of agreements and obligations (commercial, administrative, intellectual property, etc.) and the possible contingencies arising therefrom. Risks relating to legal proceedings, administrative procedures and claims are also included.
- Operating Risks: inherent to all the Group's activities, products, systems and processes that have an economic and reputational impact arising from human/technological errors, insufficiently robust internal processes, or the involvement of external agents.
- Corporate Governance Risks: arising from potential non-compliance with the Group's Corporate Governance System, which governs the design, integration and operation of the governance bodies and their relations with the Parent's stakeholders and that in turn are based on a commitment to ethical principles, best practices and transparency as the Group seeks to defend its interests and create sustainable value.
- Compliance and Regulatory Risks: arising from the breach of applicable national and international regulations and laws irrespective of the activity in question, included in the following large blocks: (i) Commercial and Competition (market abuse, corporate obligations and securities market regulations, antitrust and unfair competition), (ii) Criminal (prevention of crimes, including those arising from corruption), (iii) Labour, (iv) Tax and (v) Administrative (including personal data protection regulations, environmental laws, etc.).

Due to its global risk scope, the Integrated Risk Management and Control System is continuously updated to include new risks that might affect the Group as a result of changes in the environment or revised objectives and strategies, as well as updates that arise from lessons learned from monitoring and controlling the system.

The year 2021 was also marked by the world crisis in raw materials caused by the pandemic. This crisis led to delays and higher prices for raw materials, products and services all along the supply chain. In a bid to mitigate the impacts associated with supply problems, the CAF Group has undertaken the following actions and activities: i) Monitoring and cushioning the impact on prices and supply lead times; ii) monitor and manage the supply chain to avoid disruptions; iii) share risk with customers to the extent possible.

Moreover, during the year, italso continued to monitor and control specific activities to ensure: i) the health and safety of workers; ii) contractual compliance with clients and other third parties; and iii) the Group's financial health. These activities and other information regarding COVID-19 at the CAF Group are explained in the notes to the consolidated financial statements for the year ended 31 December 2021.

The contingencies managed in the realm of Compliance are part of the overall risks supervised within the system and a description of the material topics for 2021 can be found in Note 26 to the consolidated financial statements and in the Non-Financial Statement — Sustainability Report.

Liquidity and capital resources

Availability of short-term liquidity -

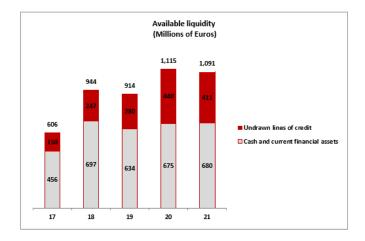
The CAF Group constantly assesses its available liquidity, including cash balances, short-term liquid investments, the availability of lines of credit, access to short-term capital market instruments and the generation of cash flows from operating activities, in order to meet the Group's liquidity needs at all times.

When assessing the CAF Group's short-term liquidity needs, the following factors, among others, are taken into consideration: the historic volatility of the Group's liquidity needs, their seasonality, the maturity profile of the liabilities, the needs arising from investment plans, the expected level of customer advances and the evolution of working capital. To define target levels of available liquidity worse-than-base-case scenarios are taken into consideration.

In December 2017, Construcciones y Auxiliar de Ferrocarriles, S.A. registered a short-term promissory note programme on the Irish Stock Exchange for a maximum issue volume of EUR 200 million. This programme was subsequently renewed for annual periods in both December 2018 and December 2019 and the initial amount of the issue was raised to EUR 250 million in 2019. In December 2020, the programme registered on the Irish Stock Exchange was replaced — as it was not renewed at maturity — by a substantially similar programme for the issuance of promissory notes, which was registered on 21 December 2020 with the Spanish Alternative Fixed Income Market (Mercado Alternativo de Renta Fija, or "MARF") and renewed on 22 December 2021. Since 2018, the Group has effected various placements under these programmes, thus providing it with an alternative source of funding to existing credit facilities and enabling it to diversify the sources of its funding and add an additional source of liquidity.



Sources of short-term available liquidity include liquid assets, current financial assets and undrawn lines of credit. The evolution of the Group's available liquidity in recent years is as follows:



Capital structure

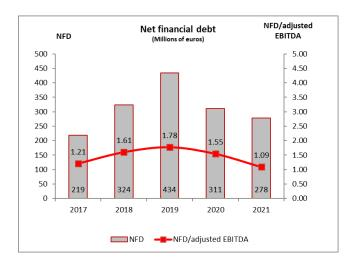
The Group's capital management is aimed at achieving a financial structure that optimises the cost of capital, ensuring a sound financial position. This policy makes it possible to make the creation of value for shareholders compatible with access to financial markets at a competitive cost in order to meet both debt refinancing needs and the investment plan financing requirements not covered by funds generated by the business activities carried on.

The Group sets as an objective maintaining a leverage ratio and creditworthiness in line with the profile of its businesses.

The CAF Group regularly assesses the appropriateness of its liability structure, and takes into consideration the projected cash flows, the maturity profile of its debt, the foreseeable evolution of its working capital and other future liquidity needs.

In 2018 Construcciones y Auxiliar de Ferrocarriles, S.A. acquired all the share capital of the Polish bus manufacturer Solaris. Also, in 2019 it acquired all the shares of EuroMaint, a leading Swedish train maintenance company. The cost of these acquisitions was financed primarily with additional long-term debt of the Group's Parent. These acquisitions have had a significant impact on the Group's gross financial debt figures, both due to the increase in debt in the Group's Parent company for the purchase of the shares, and due to the incorporation into the perimeter of the Solaris Group.

The main aggregates of the Group's liability structure have performed as follows in recent years:



(*) Adjusted EBITDA in 2019.

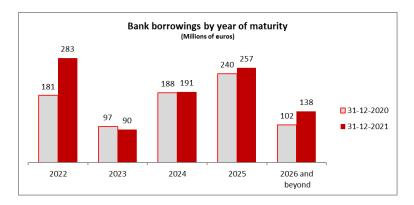
Millions €	2017	2018	2019	2020	2021
Gross debt Concesions	283	239	203	142	113
Gross debt Solaris	-	145	168	164	171
Gross debt Corporative	406	650	708	689	682
Total	689	1,034	1,079	995	967



Both net financial debt and the Net Financial Debt/EBITDA ratio performed well in 2021, following the trend set in 2020, during a period in which COVID-19 has had a strong negative impact on the global macroeconomic environment.

The CAF Group is constantly renegotiating its financial liability structure, in order to minimise borrowing costs and bring maturities into line with its needs, within the possibilities offered by bond markets.

The maturity schedule of the Group's borrowings at 31 December 2021, comparing with the year end of 2020 is the following:





7 – STOCK MARKET INFORMATION

	2021	2020	2019	2018	2017
Market price -					
Market capitalisation at year-end (millions of euros) Closing price (euros) Low (euros) High (euros)	1,255 36.60 33.05 42.10	1,346 39.25 25.20 43.30	41.00 35.30	1,241 36.20 31.30 43.60	1,172 34.18 32.22 39.50
Data per share (euros) -					
Earnings per share (EPS) Dividend per share	2.51 1.00	0.26 0.00	0.72 0,842	1.27 0,765	1.24 0.66
Market ratios -					
PER (average market price/EPS) Market average price/EBITDA adjusted PBV (average market price/BV) Dividend yield Pay-out ratio (Dividend/EPS)	14.88 5.02 1.76 2.7% 40%	127.70 5.71 1.82 0% 0%		30.14 6.50 1.74 2.0% 60%	29.06 6.84 1.64 1.8% 53%
Liquidity ratios -					
Free-float rotation Traded volume (millions of shares)	51% 8.6	70% 11.3	47% 8.4	65% 10.8	71% 11.8





8 - EVENTS AFTER THE REPORTING PERIOD

At 31 December 2021, the firm backlog, net of progress billings, amounted to approximately EUR 9,640 million (31 December 2020: EUR 8,807 million) (Note 12).

In addition, in January 2022, the consortium formed by CAF and construction company Shapir was selected by NTA (Metropolitan Mass Transit System) as the successful bidder for the Purple Line of the Tel Aviv light rail project. The contract not only envisions the actual construction of the line, but also the design and supply of 98 low-floor Urbos trams, the supply of the signalling, energy and communications systems, and line maintenance for a 25-year term.

The scope of the CAF Group's work on this contract encompasses both the design and manufacture of the new units and the supply of signalling, energy and communications systems, as well as the integration of the project.

Additionally, in January 2022, Auckland Transport awarded the CAF Group a contract for the supply of 23 electric units for the city of Auckland in New Zealand, together with the maintenance of the vehicles until the end of 2025.

Last but not least, Solaris signed a contract with Norwegian transport operator Unibuss AS for the supply of 183 Urbino 18 electric buses to Oslo.

The volume and scope of the CAF Group's work under these recently awarded contracts exceeds EUR 750 million.

9 - ACQUISITION AND DISPOSAL OF TREASURY SHARES

In 2021 neither Construcciones y Auxiliar de Ferrocarriles, S.A. nor its subsidiaries purchased or held treasury shares.

10 - PAYMENTS TO SUPPLIERS

The average period of payment to suppliers in 2021 was 92.20 days. In order to reduce this period to the maximum payment period established by Law 11/2013, the Group is making an effort to align events giving rise to payments with those giving rise to collection in order to reduce the payment time without losing the necessary liquidity.

11 - ALTERNATIVE PERFORMANCE MEASURES

The CAF Group's financial information contains not only figures and metrics drawn up in accordance with applicable accounting standards, but also other indicators known as Alternative Performance Measures (APMs). APMs are essentially figures adjusted from those presented in accordance with International Financial Reporting Standards, as adopted by the European Union (EU-IFRS). They should therefore be read in conjunction with the financial reporting measures and not in isolation.

APMs are important to those who rely on the financial information because they are the measures used by the CAF Group's management to assess its financial performance, cash flows or financial position in making financial, operational or strategic decisions for the Group.

The following APMs have been used as part of the financial information of the CAF Group:

<u>Order intake:</u> includes firm orders received during the period and modifications that may have been made to orders from prior periods. This measure does not include the backlog acquired through business combinations in the year.

	Millions of euros	
	31/12/21	31/12/20
+ Backlog at end of period	9,640	8,807
- Backlog at beginning of period	(8,807)	(9,446)
+ Revenue	2,943	2,762
Order intake	3,776	2,123

Book-to-bill ratio: obtained by dividing "Order intake" for the year by "Revenue" as shown on the consolidated statement of profit or loss for the period. This ratio gives an indication of the volume of future "Revenue".

	Millions of euros 31/12/21 31/12/20	
Backlog in the year	3,776	2,123
Revenue	2,943	2,762
Book-to-bill ratio	1.3	0.8

<u>Backlog:</u> this represents the volume of firm orders that will be recognised in the future under "Revenue" in the interim consolidated statement of profit or loss. An order is considered firm only when it generates obligations between the CAF Group and the customer, which, in the case of sales of trains, buses and services, is deemed to occur when the contract between the parties is signed. The outstanding amount includes only the contractual options already executed by the customer, less the best estimation of contractual penalties.



Order backlog / Revenue ratio: obtained by dividing the Backlog for the current period by "Revenue" as stated in the consolidated statement of profit or loss for the previous year. This ratio gives an indication of future turnover.

	Millions of euros	
	31/12/21	31/12/20
Backlog – current period	9,640	8,807
Revenue for the period	2,943	2,762
Order backlog / Revenue ratio	3.3	3.2

Adjusted EBITDA (Earnings Before Interest, Taxes, Depreciation and Amortisation): calculated by eliminating from "EBIT" the amounts shown under the headings "D&A" and "Impairment and gains or losses on disposals of non-current assets", as well as headings reflecting exceptional items or significant events that are not expected to occur in the coming years, such as those arising from litigation outside normal business operations, restructurings, costs of company acquisitions, etc.

	Millions of euros	
	31/12/21	31/12/20
Profit (Loss) from operations	165	121
Depreciation and amortisation charge	87	89
Impairment and gains or losses on disposals of non-current		
assets	3	(9)
EBITDA	255	201
Other adjustments	-	-
Adjusted EBITDA	255	201

Adjusted EBITDA margin: obtained by dividing "Adjusted EBITDA" by "Revenue" as shown on the consolidated statement of profit or loss for the period. This indicator provides useful information about the Group's operating profitability.

	Millions of euros	
	31/12/21	31/12/20
Adjusted EBITDA	255	201
Revenue	2,943	2,762
Adjusted EBITDA Margin	8.7%	7.3%

<u>Net margin:</u> obtained by dividing "Consolidated profit/(loss) for the year attributable to the Parent" by "Revenue" in the consolidated statement of profit or loss for the period.

	Millions of euros 31/12/21 31/12/20	
Consolidated profit/(loss) for the period attributable to the Parent	86	9
Revenue	2,943	2,762
Net margin	2.9%	0.3%

Working capital expenditure: calculated as the difference between current assets and current liabilities. Current assets and current liabilities exclude all items that are classified as Net financial debt, such as Cash and cash equivalents. This measure is used by CAF Group management when managing and making decisions related to the cash conversion cycle of the business, as effective working capital management enables an optimal level of investment in working capital so as not to jeopardise the company's solvency and ability to honour its short-term payment obligations. The following table provides a breakdown:

	Millions	Millions of euros	
	31/12/21	31/12/20 (*)	
+ Inventories	487	482	
+ Trade and other receivables	1,690	1,537	
+ Current hedging derivatives (assets)	48	15	
+ Other current assets	9	10	
- Current provisions	(286)	(216)	
- Current hedging derivatives (liabilities)	(69)	(20)	
- Trade and other payables	(1,733)	(1,702)	
- Other current liabilities	(6)	(5)	
+ Deferred amounts payable to the tax authorities (Note 19)	-	5	
Working capital expenditure	140	106	

(*) In 2021, there was a change in the parameters of this indicator due to the reclassification to "Noncurrent provisions" in the consolidated balance sheet of part of the provisions for guarantees that were previously recorded under "Current provisions" in the consolidated balance sheet. This change has led to an increase of EUR 54 million in Investment in working capital at 31 December 2020.

<u>Fixed assets:</u> calculated by subtracting from Total non-current assets the fixed asset items that form part of the calculation of the "Net Financial Debt" indicator, non-current hedging derivatives on the assets side and deferred tax assets.



	Millions of euros	
	31/12/21	31/12/20
Total Non-current assets	1,353	1,359
- Financial assets – Non-current assets (Notes 9-c and 14)	(9)	(8)
- Non-current hedging derivatives – Non-current assets	(35)	(42)
- Deferred tax assets	(145)	(147)
Fixed assets	1,164	1,162

Other assets and liabilities: includes the following non-current liabilities and current assets and liabilities:

	Millions	Millions of euros	
	31/12/21	31/12/20 (*)	
+ Current financial assets - Investments in group companies and associates	2	-	
+ Non-current hedging derivatives - Non-current assets	35	42	
+ Deferred tax assets	145	147	
- Total non-current liabilities	(1,103)	(1,258)	
+ Bank borrowings and debt instruments or other marketable securities	676	809	
+ Non-current interest-bearing advances (Notes 14 and 15)	6	8	
- Current financial liabilities - Other financial liabilities	(49)	(63)	
+ Current interest-bearing advances (Notes 14 and 15)	2	2	
Total Other assets and liabilities	(286)	(313)	

<u>CAPEX:</u> calculated as the sum of additions in the year to "Other intangible assets" and "Property, plant and equipment", excluding rights of use, which are detailed in Notes 7-b and 8-a to the consolidated financial statements.

	Millions of euros	
	31/12/21	31/12/20
Additions to Other intangible assets	24	23
Additions to Property, plant and equipment	22	21
CAPEX	46	44

<u>Cash-Flow:</u> calculated as the change in Net financial debt between the previous and the current period, excluding the effect of dividend payments to shareholders.

	Millions	Millions of euros	
	31/12/21	31/12/20	
+ Net Financial Debt at the beginning of the period	311	434	
- Net Financial Debt at the end of the period	(278)	(311)	
+ Dividends paid to shareholders in the period	29	-	
Cash-Flow	62	123	

The CAF Group has adjusted the calculation of the Cash flow indicator because it believes that the new calculation method is more representative of the Group's cash generation capacity.

<u>Net Financial Debt:</u> this is obtained by taking into consideration the items making up the calculation of this indicator, which are disclosed in Note 14-h to the consolidated financial statements.

Net Financial Debt / Adjusted EBITDA: "Net Financial Debt" divided by Adjusted EBITDA. This ratio gives an indication of the Group's ability to meet its Net Financial Debt with the cash flows generated by its ordinary activities.

	Millions of euros	
	31/12/21	31/12/20
Net Financial Debt	278	311
Adjusted EBITDA	255	201
Net Financial Debt / Adjusted EBITDA	1.1	1.5

<u>Gross Financial Debt:</u> comprises the liability items that make up the calculation of "Net Financial Debt", as detailed in Note 14-h to the consolidated financial statements.

	Millions	of euros
	31/12/21	31/12/20
Net Financial Debt	278	311
+ Financial assets - Non-current assets	9	8
+ Current financial assets	129	102
+ Cash and cash equivalents	551	574
Gross Financial Debt	967	995



<u>Liquidity available:</u> represents the amount of available Cash and cash equivalents plus the amount of undrawn credit facilities. It shows the Group's ability to honour its obligations from the normal course of its business. The following table provides a breakdown:

	Millions	of euros
	31/12/21	31/12/20
Current financial assets – Current financial investments (Note 9)	129	101
Cash and cash equivalents	551	574
Credit facilities and other undrawn financial balances (Note 16)	411	440
Available liquidity	1,091	1,115

<u>Stock market capitalisation:</u> means the total value of the shares of the Controlling Entity issued on the stock exchange at the end of the period, calculated as the product of the number of shares issued by their quoted price on that date.

	31/12/21	31/12/20
Number of shares issued (in millions of shares)	34.28	34.28
Quoted price at close	36.60	39.25
Stock market capitalisation (millions of euros)	1,255	1,346

<u>Dividend per share:</u> obtained by dividing the amount of dividends paid out in the year by the number of shares of the Parent issued on the stock exchange at the end of the period.

	31/12/21	31/12/20
Dividend distributed (in million euros)	34.28	-
Number of shares issued (in millions of shares)	34.28	34.28
Dividend per share	1.00	-

PER ratio: obtained by dividing the current period's average share price by "Net earnings per share".

	31/12/21	31/12/20
Average price for the year (in euros)	37.29	33.57
Net earnings per share (in euros)	2.51	0.26
PER	14.88	127.70

<u>Average share price/adjusted EBITDA:</u> obtained by dividing the product of the number of shares issued by the average share price for the current period by adjusted EBITDA for the period.

	31/12/21	31/12/20
Number of shares issued (in millions of shares)	34.28	34.28
Average price for the year (in euros)	37.29	33.57
Average share price (in million euros)	1,278.30	1,150.78
Adjusted EBITDA (in million euros)	255	201
Market average price/EBITDA adjusted	5.02	5.71

<u>PBV ratio:</u> obtained by dividing the current period's average share price on the stock exchange by the book value of the shares, where the book value is obtained by dividing "Equity attributable to the Parent" by the number of shares issued.

	31/12/21	31/12/20
Average price for the year (in euros)	37.29	33.57
Equity attributable to the Parent (in million euros)	727	633
Number of shares issued (in millions of shares)	34.28	34.28
Book value per share (in euros)	21.21	18.47
PBV ratio	1.76	1.82

<u>Dividend yield:</u> obtained by dividing the Dividend per share by the current period's average share price on the stock exchange.

	31/12/21	31/12/20
Dividend per share (in euros)	1.00	-
Average price for the year (in euros)	37.29	33.57
Dividend yield (%)	2.7%	0%

Pay-out: obtained by dividing Dividend per share by Net earnings per share.

	31/12/21	31/12/20
Dividend per share (in euros)	1.00	-
Net earnings per share (in euros)	2.51	0.26
Pay-out (%)	40%	0%



<u>Free-float rotation:</u> ratio that compares the volume of shares traded with the estimated number of shares included in the float, excluding those shares held by significant shareholders, members of the Board of Directors and treasury shares. The estimated free float % is disclosed in the Annual Corporate Governance Report (section A.11).



12 - NON-FINANCIAL STATEMENT — SUSTAINABILITY REPORT

The following English translation is provided by the Company for information purposes only, based on the original and official document in Spanish available on the Company's website (www.caf.net). In the event of any discrepancy between the English version and the Spanish original document, the latter will prevail.

Non-Financial Information Statement - Sustainability Report 2021





1

How we understand sustainability

Page 05

2

Good corporate governance

Page 22

3

Responsible business and innovation

Page 49

4

The excellence of our team

Page 74

5

Contributing to the care and decarbonisation of the environment

Page 98

6

The social value of our activity

Page 117

7

Additional information

Page 129



HOW WE UNDERSTAND SUSTAINABILITY

"CAF's main objective in terms of Sustainability is to conciliate the execution of its mission with the balanced meeting of the needs and expectations of the Stakeholders for the creation of value in a sustainable and long term manner. All of this is carried out in compliance not only with legal obligations, but also with best practices in Good Corporate Governance, Risk Management, Regulatory Compliance, and Sustainability."

CAF Sustainability Policy 17 December 2020

1.1 CAF's Overall Vision and Sustainability
1.2 Value creation and Stakeholders
1.3 Materiality
1.4 Sustainability Scorecard
1.5 Sustainable Development Goals
1.6 Sustainable Taxonomy of the European Union

External ESG ratings



1.1 CAF's Overall Vision and Sustainability

[102-16, 102-49, 102-40, 102-42, 102-43, 102-44]

CAF is a multinational group with over 100 years' experience offering integrated transport systems at the forefront of technology that provide high value-added sustainable mobility for its customers.

With multiple activities and plants and a leader in the railway industry, the Group offers its customers one of the widest and most flexible product ranges in the market, from integrated transport systems to rolling stock (railway and bus), components, infrastructure, signalling and services (maintenance, refurbishment and financing). All this value offer is available on the corporate website.

- In railway rolling stock, which has traditionally been its core business, the Group offers a
 wide range of products, from high-speed trains to regional and suburban trains (diesel
 and electric), mass rapid transit (MRT), trams and light rail transit (LRV), and locomotives,
 among others.
- In buses, the Group offers a wide range of battery and hydrogen buses with zero emissions, where it has held a leading position in the European market since 2012¹. In the current financial year, the "Solaris Urbino 15 LE" model was also awarded the "Sustainability Award 2021" for the best electric bus by the prestigious German magazine "Busplaner".

CAF is adopting prominent positions with a view to extending its value offer in sustainable mobility and contributing to decarbonisation. Further information is provided in chapters "3.3 Innovation and technology" and "5.3 Sustainable and efficient mobility".

The Group provides services to the most diverse customers all over the world, from private or public municipal and regional or national bodies, to other rolling stock manufacturers and private systems operating or maintenance companies, including complex corporate structures in conjunction with entities with a financial profile.

The Group has a strong presence in the international market, focusing heavily on Europe, with production plants in countries such as Spain, Poland, the United Kingdom, France, the United States, Mexico and Brazil. It also has offices and rolling stock fleet maintenance centres in more than 20 countries on the five continents. All this information can be found in its corporate website. This close relationship with customers allows the Group to produce more efficiently and provide an excellent range of assistance and maintenance services.

CAF's Mission reflects the added value in sustainable mobility of the Group's integrated transport systems, and aligned with the Mission, the Vision refers to the Group's comprehensive offer to respond to the new social needs for sustainable mobility.

We are a multinational group with over 100 years of experience in the supply of comprehensive transit solutions positioned at the forefront of technology for high value added sustainable mobility.

MISSION

Approved by the Executive Committee on 23 December 2016 The company is a leader of the railway industry offering one of the most comprehensive and flexible arrays of products in railway related markets, such as rolling stock, components, infrastructure, signalling and services (maintenance, refurbishing and financial services).

CAF's committed personnel and the cooperation with our business partners enable us to enhance customer satisfaction and create value for our shareholders.

Experience in global sustainable mobility



> 200 rolling stock projects



> 20,000 buses



> 50 markets

6

¹ Chatrou CME solutions



VISION

Approved by the Executive Committee on 23 December 2016 Thanks to our human and technical potential, we will grow in the railway sector, strengthening our presence in the largest, most demanding world markets.

We will increase and diversify our all encompassing transportation range beyond the railway sector so as to meet society's new sustainable mobility needs.

Thanks to the culture that is shared by all the people that make up CAF, we will meet the needs of our Stakeholders in a balanced manner.

Similarly, the corporate values applied to all the Group's activities reflect the commitment to the principles set out in the Sustainability Policy and make them more present in day-to-day business. In 2021 a new corporate value has been communicated, "Health and Safety in People and the Environment".

Honesty and Integrity	Acting in the right way, conforming to the rules.
Responsibility and Commitment	Taking charge, honouring commitments.
Results and Perseverance	Providing solutions to the situations that arise and establishing actions to do so. Achieving what you set out to do by overcoming the difficulties that may arise.
Excellence and Learning	Doing things well, improving the activity and providing new solutions. Being open to learn and undertake new activities.
Cooperation and Teamwork	Working with others brings greater value.
Health and Safety of People and the Environment	Working in safe environments by reinforcing the health and safety of all people

As a result of its commitment to sustainability and the environment in which it carries out its activities, the CAF Group (hereinafter CAF) has an updated Sustainability Policy approved on 17 December 2020 by the Board of Directors of Construcciones y Auxiliar de Ferrocarriles, S.A. (hereinafter CAF, S.A.). This policy defines the objective, principles and commitments that the organisation promotes while undertaking its activities and is available on the corporate website.

CAF's main objective in terms of Sustainability is to reconcile undertaking its mission with the balanced satisfaction of stakeholder needs and expectations for creating value in a sustainable and long-term manner. CAF undertakes this task, complying not only with its legal obligations but also with best practices in the areas of Corporate Governance, Risk Management, Regulatory Compliance and Sustainability.

To achieve its stated objective, CAF follows the following principles of action when carrying on its activities:

1	Legal compliance and prevention of corruption and other illegal conduct,
2	Respect for Human and Basic Rights
3	Compliance with best practices in Good Corporate Governance, Risk Management,
	Regulatory Compliance and Sustainability
4	Transparency and Confidentiality
5	Responsible Communication
6	Fiscal responsibility
7	Innovation and Sustainability
8	Environment

CAF continues to take steps to reinforce and consolidate the work carried out to meet the objectives set out in the Sustainability Policy, which are promoted through the Sustainability Committee. This forum is made up of a multidisciplinary team representing the areas with the greatest impact on sustainability, who are responsible for ensuring compliance with the commitments, as well as monitoring activities in this area, under the coordination of the Human Resources Department. The main responsibility of each member of the Committee is to ensure the deployment of Sustainability activities with a corporate scope in their respective areas of expertise. In this regard, he or she is the point of reference and interlocutor in this field in the areas he or she represents and the voice of these areas within the Committee. In addition, the members are responsible for communicating to the Committee relevant aspects in this area that require a shared vision to be established and for bringing relevant aspects to the executive and/or decision-making



bodies in their area. In this regard, the Committee evaluates the matters submitted to it and may issue recommendations on the substance and on the most appropriate channel for processing them.

The Nomination and Remuneration Committee has been assigned the functions of evaluating and supervising the policy and practices in environmental and social matters, so that it fulfils its mission of promoting the social interest and also the processes of relations with the different Stakeholders, taking into account the legitimate interests of the latter. In compliance with the above, it is responsible for monitoring and controlling the Sustainability Policy. The Board of Directors is regularly informed of activities in the area of sustainability and stakeholder relations in accordance with the provisions of this policy.

The preparation of this report was led and coordinated by the Human Resources Department and reviewed by the Nomination and Remuneration Committee for subsequent approval by the Board of Directors.

During the 2021 financial year, CAF has continued to improve its process management in line with its increasing sensitivity to ESG issues, as well as the increase in Stakeholder requirements in the different activities. In this period, it is worth highlighting the work carried out in the following areas of action:

- Incorporation of Sustainability among the three strategic challenges on which the 2021-2022 Management Plan is structured, together with growth and profitability.
- Updating of the Materiality Analysis in accordance with the requirements of the Global Reporting Initiative (GRI) reporting standard and the latest requirements in this area.
- Drafting the first Sustainability Plan that integrates specific initiatives in this area with corporate scope and direct impact on ESG.
- Creation of the Sustainability Scorecard including the Group's main non-financial targets.
- Preparation of Solaris' first sustainability report for 2020.
- Progress in the implementation of the Corporate Management Model aligned with ISO 26000:2012 with the deployment of corporate policies on ESG matters.
- Progress in the Organisational Structure through the Sustainability Committee and specialised Corporate Forums (User Health and Safety and Cybersecurity).
- Preparation of the first "ESG Equity Story", summarising what sustainability means for CAF, its governance, main achievements and future commitments.
- Incorporation of relevant aspects of non-financial information in interim earnings releases alongside financial information.
- Creation of a specific section on Sustainability on the corporate website.
- Improved perception of the Group's performance by rating agencies in the area of Sustainability
- Adherence to the SBTi (Science Based Targets Initiative) and Race to Zero, as part of the carbon neutrality strategy. This action is part of the alignment initiatives against climate change and with the Paris Agreement, which reinforces the company's commitment to the challenge of climate change.
- First exercise to calculate the CAF Group's carbon footprint for Scopes 1, 2 and 3 for the years 2019 and 2020.
- Continued adherence to the United Nations Global Compact by CAF, S.A., the Group's main company, confirming its commitment to the Ten Principles contained therein, which are derived from United Nations declarations on Human Rights, labour, the environment and anti-corruption and enjoy universal consensus.
- Preparation of a single document including the Statement of Non-Financial Information and the Sustainability Report following the information requirements and recommendations of the GRI Standards implemented by the *Global Reporting Initiative* (GRI), as well as the regulation relating to preparing Statements of Non-Financial Information (Law 11/2018, of 28 December), which forms part of CAF Group's Management Report.

The main objective for the next period is to continue to make progress in fulfilling the commitments included in the Sustainability Policy with the various Stakeholders in the different areas: environmental, social and governance aspects and work fronts: management, reporting and results.















1.2 Value creation and Stakeholders

[102-40, 102-42, 102-43, 102-44]

CAF's Strategic Framework is based on two pillars. The Business Strategy, which sets out which products, markets, customers and technologies to address. And the Management Strategy, which defines how this business strategy will be implemented (Company governance; policies, procedures, management committees, processes, etc.). The combination of both strategies results in creating value, in the form of Results. For CAF, creating value means satisfying the needs and expectations of its Stakeholders.

CAF does not have any market standard that supports the definition of value creation, but has established its Strategic Management Framework in response to different market standards, for example: ISO TS 22163 (IRIS), ISO 26000 and the EFQM (European Foundation for Quality Management) Model.

The stakeholders, who were first formally identified in the definition of the Code of Conduct in 2011, are at the heart of CAF's strategy, and the Sustainability Policy confirms its continuation and defines the commitments acquired with regard to the different types of stakeholders, namely, the shareholders, customers, people, suppliers and society at large.



These commitments are applied in the ordinary course of business in accordance with the corporate social responsibility guidelines included in the ISO 26000:2012 standard, through CAF's Management Model which establishes the policies, initiatives and objectives specific to each type of stakeholder. This model contains the CAF Group's Management Strategy which, together with the business strategy, forms part of the Group's global strategic framework.

The Management Model, personalised attention and ongoing improvement guide the Group to meet its customers' needs and expectations, and make each delivery into a recommendation for future business; this was evidenced by the more than 200 projects and orders awarded in over 50 countries in recent years, which have translated into a record backlog and repeat business from our customers.

CAF Group has a Policy on Communication of Economic-Financial, Non-Financial and Corporate Information, and Contacts with Shareholders, Institutional Investors and Voting Advisors (in compliance with the principles of good corporate governance set out in the Good Governance Code for listed companies, approved by the National Securities Market Commission in February 2015 and revised in June 2020 and applicable legislation). This Policy, initially approved by CAF's Board of Directors on 28 October 2015 as the Policy on Communication and Contact with Shareholders, Institutional Investors and Voting Advisers, and last amended on 17 December 2020, sets out CAF's commitment to the participation of, and dialogue with, stakeholders, and specifies the responsible communication practices that constitute a principle of the Sustainability Policy.

In 2021, work was carried out on preparing the Manual that implements this Policy, which aims to be a tool for implementing the basic corporate principles and criteria indicated in the General Communication Policy.



CAF aims to build a relationship of trust with the stakeholders. It therefore promotes continuous and effective communication with its Stakeholders through the following communication channels, with the aim of encouraging their participation and involvement in corporate objectives and in those areas in which their activities are affected.

Stakeholders - Shareholders and Investors Services Office - Spanish National Securities Market Commission (CNMV) communications - Annual General Meeting - Regular informative meetings - CAF Website (www.caf.net) - Whistleblowing channel - Shareholders and investors Survey - Meetings with potential customers - Customer meetings on projects
- Spanish National Securities Market Commission (CNMV) communications - Annual General Meeting - Regular informative meetings - CAF Website (www.caf.net) - Whistleblowing channel - Shareholders and investors Survey - Meetings with potential customers
- Annual General Meeting - Regular informative meetings - CAF Website (www.caf.net) - Whistleblowing channel - Shareholders and investors Survey - Meetings with potential customers
Shareholders ² - Regular informative meetings - CAF Website (www.caf.net) - Whistleblowing channel - Shareholders and investors Survey - Meetings with potential customers
- CAF Website (www.caf.net) - Whistleblowing channel - Shareholders and investors Survey - Meetings with potential customers
- Whistleblowing channel - Shareholders and investors Survey - Meetings with potential customers
- Shareholders and investors Survey - Meetings with potential customers
- Meetings with potential customers
 Customer meetings on projects
O 1 3
- Customer audits
Customers - Quality and Safety Management System Audits
- CAF Website (<u>www.caf.net</u>)
- Whistleblowing channel
- Customer Satisfaction Surveys
- CAF Portal
- Internal communication channels - Direct communication
- Union representation
People - Corporate magazine
- Whistleblowing channel
- CAF Website (<u>www.caf.net</u>)
- Organisation Health Survey
- Supplier portal
- CAF Website (<u>www.caf.net</u>)
Suppliers - Supplier audits
- Whistleblowing channel
- Supplier Satisfaction Surveys
- CAF Website (<u>www.caf.net</u>)
- Direct relationship with public authorities
- Participation at forums and in associations
Society - Whistleblowing channel
- Statement of Non-Financial Information - Sustainability Report
- Society communication assessment survey (Q4/2021)

In addition to helping maximise the dissemination and quality of the information available to the market and the CAF Group's stakeholders, these channels are central to ascertaining the latter's concerns and interests in relation to Sustainability, and are key to defining CAF's strategy and action in this area.

For that purpose, CAF has a systematize communication process which defines the relevant indicators for each type of stakeholder and establishes the related action plans for subsequent communication through the above channels. To ascertain stakeholders' perceptions, their satisfaction is measured and monitored, and the communication with stakeholders is assessed. The following table shows both the trend and the scope of the measurement:

 $^{^2}$ The information on shareholders is included in CAF's Annual Corporate Governance report, available on the corporate website

² Communication channel for both the institutional investor and the minority shareholder



Satisfaction of all stakeholders

Stakeholder type	Measure	Scope	Evolution	Outlook
Shareholders	% of affirmative votes in the approval of the financial statements and the directors' report (Annual General Meeting)	≥ 78% of subscribed share capital with voting rights	Positive. In line with the objective	Unchanged
Customers	Annual Railway Satisfaction Survey Biennial Bus Satisfaction Survey	≥ 84% Group sales	Positive. In line with the objective	Unchanged
Individuals	Organisational Health Index	≥ 85% Group workforce	Positive.	Improved
Suppliers	Annual Satisfaction Survey	≥ 80% Group purchases	Negative	Increase of scope Stable result
Company ³	Satisfaction Survey	≥ 59% Group workforce	First assessment	Scope extension Stable result

Assessment of communication with stakeholders

Stakeholder	Measure	Scope	Evolution	Outlook
Shareholders	Communication Assessment Survey	Not applicable (biennial)	Not applicable (biennial)	Unchanged
				Scope extension
Customers	Communication Assessment Survey	≥ 77% Group sales	Positive.	Stable result
				Scope extension
Individuals	Communication Assessment Survey	≥ 60% of the workforce	Positive.	Improved result
				Scope extension
Suppliers	Communication Assessment Survey	≥ 80% of purchases	Negative	Stable result
				Scope extension
Company	Communication Assessment Survey	≥ 59% of the Group	First assessment	Stable result

In addition to improving the performance of the indicator, we are also working to increase the scope of the measurement to the entire Group and all Stakeholders. To this end, there is a communication process in which measurement indicators have been defined for each Stakeholder group, which have become second-level objectives and have been included in the Sustainability Scorecard.

These are monitored through the Sustainability Committee and appropriate actions for improvement are established.

-

³ The Society Interest Group for CAF Group is identified with the communities in which it operates with presence of industrial and service activities, as well as the geographies where it delivers its products and services, considering both the economic and environmental impact. In addition, CAF Group promotes a positive impact with activities in collaboration with agents that contribute to economic development (public administrations, business associations, clusters, groups of companies, etc.), knowledge generation (innovation-oriented associations, knowledge centres, research and/or technological centres, etc.), promotion of education (educational entities or entities for the promotion of employment) and social and cultural promotion (public and/or private entities supporting social and/or cultural projects), in the regions in which it operates.



1.3. Materiality

[102-44, 102-46, 102-47, 103]

In the context of CAF and its sectors of activity, multiple economic, environmental and social factors intervene and define the Group's sustainability strategy and commitments. CAF's Sustainability Policy defines the Company's actions with respect to these factors under a sustainable development approach.

This Sustainability Report has been prepared on the basis of the expectations and requirements of the Stakeholders identified in this Policy, with special attention to those issues that are most relevant to them and have the greatest impact on the Group's strategy.

This year, CAF has updated the materiality analysis following the guidelines defined by the Global Reporting Initiative (GRI) standard, as well as Law $11/2018^4$ and the Reports on the supervision by the CNMV of the annual financial reports and main areas of review for the following year. The result of this analysis was published in July 2021 in the ESG Equity Story.

In this new materiality analysis, an initial list of potentially material ESG issues for CAF and its stakeholders has been identified from different sources of information and taking into account the long term as a time horizon. These issues have subsequently been prioritised according to the degree of relevance to CAF's stakeholders and to the business. When defining the degree of relevance of each subject in the interviews carried out in the prioritisation phase, the concept of double materiality was considered, taking into account both the relevance due to its impact from the outside-in and the relevance due to its impact from the inside-out. This has resulted in a prioritised list of material issues for CAF, as well as a materiality matrix, which have been validated by CAF's Sustainability Committee and Management Model Committee.

1 IDENTIFICATION

Initial list of potentially material or relevant ESG issues for CAF and its stakeholders

Development of an **initial list of potential material ESG issues** for CAF from different sources of information, among others:

- List of issues from CAF's 2016 materiality analysis.
- International benchmark, sector and sustainability prescribers
- Reporting frameworks.
- ESG investors and analysts
- Binding and non-binding ESG regulatory requirements.

7 PRIORITISATION

Ranking of issues according to the degree of relevance for CAF's stakeholders and for the business (GRI criteria).

The issues have been found to comply with the EU's principle of dual materiality, i.e. they are relevant in terms of their impact from the inside out and from the outside in.

External prioritisation

- Comprehensive analysis of the sources of information used in phase 1 identification, to assess the relevance of ESG issues.
- Comparative analysis *benchmark* of comparables.
- Conducting external interviews with shareholders, investors, customers and civil society representatives, among others.

Internal prioritisation

- Conducting internal interviews: Board of Directors, Executive Committee and Secretary of the Board, among others.
- Organisation of an internal focus group with the Sustainability Committee.
- Analysis of corporate policies and Sustainability Plan 2021-2022.

3 VALIDATIO

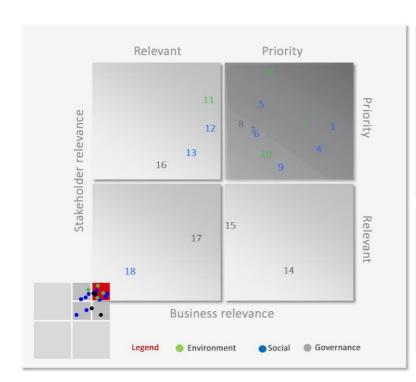
Validation of the materiality matrix and the prioritisation of material issues

Materiality matrix and prioritisation of material issues validated by the Sustainability Committee and CAF Management Model Committee

As a result of the materiality analysis, we set out below the 18 aspects that are relevant to CAF and its Stakeholders in the area of sustainability. Throughout this report, the significant risks and impacts in relation to each of them are exhaustively described.

⁴ Spanish Non-Financial Information and Diversity Law 11/2018, of 28 December, amending the Spanish Commercial Code, the Consolidated Spanish Limited Liability Companies Law approved by Legislative Royal Decree 1/2010, of 2 July, and Spanish Audit Law 22/2015, of 20 July.





Priority

- 1 Quality and safety of products and services
- 2 Climate strategy
- 3 Sustainable and efficient mobility
- 4 Respect for Human Rights
- 5 Health and safety in the workplace
- 6 Responsible and sustainable supply chain
- 7 Compliance and business ethics
- 8 Good corporate governance
- 9 Excellence in the relationship with stakeholders
- 10 Environmental management

Relevant

- 11 Circular economy and sustainable use of resources
- 12 Talent development
- 13 Diversity and equal opportunities
- 14 Fiscal responsibility and transparency
- 15 Risk and opportunity management
- 16 Innovation and technology
- 17 Information security
- 18 Contribution and social development

The various sections of this report respond to the issues identified, as set out in the table below. Likewise, chapter "7. Additional information" contains the table of contents of the Statement of Non-Financial Information, the GRI content index and the content index in relation to the Global Compact Principles.

MATERIAL ISSUES	CHAPTERS
1 Quality and safety of products and services	3.1 Quality and safety of products and services
2 Climate strategy	5.2 Climate strategy
3 Sustainable and efficient mobility	5.3 Sustainable and efficient mobility
4 Respect for Human Rights	4.3 Respect for Human Rights
5 Occupational health and safety in the workplace	4.4 Occupational health and safety in the workplace
6 Responsible and sustainable supply chain	3.4 Responsible and sustainable supply chain
7 Compliance and business ethics	2.3 Regulatory Compliance System: Business ethics, prevention of fraud and corruption, and respect for competition law
8 Good corporate governance	2.1 Good Governance System
9 Excellence in the relationship with stakeholders	1.2 Value creation and our stakeholders
10 Environmental management	5.1 Environmental management
11 Circular economy and sustainable use of resources	5.4 Circular economy and sustainable use of resources
12 Talent development	4.1. Talent development
13 Diversity and equal opportunities	4.2 Diversity and equal opportunities
14 Fiscal responsibility and transparency	2.4 Fiscal responsibility
15 Risk and opportunity management	2.2 Risk management
16 Innovation and technology	3.3 Innovation and technology
17 Information security	3.2 Information security
18 Contribution and social development	6. The social value of our activity



1.4 Sustainability Scorecard

			Real			Objective
Indicator	Unit	FY19	FY20	FY21		FY21
E. CO ₂ ⁵ emissions intensity	t Co ₂ eq./ MHW ⁶	4.0	3.1	2.4	•	< 3.0
E. Energy consumption per hour worked	kwh/hour	3.1	3.5	3.5	•	< 3.5
E. ISO 14001 Coverage	% of the workforce	62	65	70	•	> 70
E. Sustainable solutions order book	% electric, hybrid, hydrogen	70	72	79	•	> 74
S. Number of accidents with personal injuries in passengers	number	0	0	0	•	0
S. Number of Human Rights non-compliance cases	number	0	0	0	•	0
S. Preventive culture index	1-4	2.8	2.8	_7		> 2.8
S. Frequency rate	No. of accidents with sick leave per million hours worked	20.9	18.0	17.3	•	< 18.0
S. ISO 45001 coverage	% of the workforce		47	52	•	> 47
S. Suppliers assessed out of the total Risk Mapping to be assessed	% Suppliers		89.6	84.8	•	90
S. Purchases from high/medium risk suppliers	% Purchases	2.6	2.2	3.9	•	< 2.2
S. Customer satisfaction rating	survey 0 – 10	7.5	7.5	7.7	•	> 7.5
S. Net Promoter Score Index (loyalty)	survey 0 – 10	7.8	8.1	8.0	•	> 8.0
S. Shareholder satisfaction rating	% favourable vote management report at AGM	97.7	99.9	99.0	•	> 98.0
S. Supplier satisfaction rating	survey 0 – 10	7.8	8.1	7.9	•	> 8.0
S. Organisational health index (persons employed)	survey 0 – 10	6.2	6.3	6.4	•	> 6.3
G. Administrative sanctions derived from activities in the securities 38.5 (1) 0 market and related to Competition Law	Millions €	38.5 ⁸	0	1.78	•	0
G. Sustainalytics sustainability assessment	Risk level	High (31.8)	Medium (28.5)	Low (18.6)	•	Medium
G. MSCI Sustainability Rating	Level	BBB (5.1)	BBB (5.6)	_7		А
G. S&P Sustainability Rating	0 – 100	17	23	56	•	> 50
G. Ecovadis Sustainability Assessment	Level	Bronze (51)	Bronze (51)	Silver (65)	•	Silver
G. ISO 9001 certification coverage	% of the workforce	89	89	92	•	> 90
G. ISO TS 22163 (IRIS) certification coverage	% applicable railway workforce	82	82	86	•	> 85

 $^{^{\}rm 5}$ The calculation methodology was modified in 2021. See section 5.2 of this report.

⁶ Not evaluated in 2021

⁷ Amounts appealed in court.



1.5 Sustainable Development Goals

On 25 September 2015, the United Nations General Assembly unanimously adopted the 2030 Agenda for Sustainable Development, which contains the 17 Sustainable Development Goals (hereinafter SDGs). These goals are a universal call to action to end poverty, protect the planet and improve the lives and prospects of people everywhere.

Based on the materiality analysis and considering the strategic reflection of the main challenges and SDGs associated with Railsponsible, in 2019 the Sustainability Committee carried out an internal reflection that resulted in identifying the SDGs to which CAF contributes most with its activity, aligned with the Railsponsible proposal.



Environmental Axis

Promotion of sustainable mobility

- · Continuous research and development of products and services to respond to the global trend of increasing mobility, climate change and the limitation of fossil fuels
- · Designing greener means of transport, with lower noise emissions, consuming less energy in use and generating less pollution.
- · Involvement with the network of national and international innovation-oriented associations.















Reducing the environmental

footprint of operations

change by increasing energy consumption

Efficient management of natural resources

· Developing strategies to combat climate

Reduction, reuse and recycling of the

and promoting energy efficiency.

in production.

waste produced.

Promoting Responsible Purchasing

- · Sustainability commitment requirements in the Supplier Code of Conduct.
- Requirement to comply with REACH Regulation and UNIFEa Railway Industry Substance List of suppliers.
- · Assessment of supplier sustainability management through the Ecovadis platform.
- Participation in the Railsponsible sector initiative for the development of sustainable practices along the rail industry value chain.
- Employee training and awareness-raising on sustainability issues.
- Development of small and medium-sized local suppliers.

Social and Ethical Axis

Professional development and business ethics

- Commitment to scrupulous respect for basic rights, equal treatment and non-discrimination.
- Promotion of high standards of professional ethics, prevention of fraud and corruption and respect for competition law.
- Implementation of people development and occupational health and safety policies, shared among all the Group's activities in the different geographical areas.

Contribution to society

- · Economic promotion of the environment through the hiring of local workers and suppliers.
- Provision of products and services in accordance with high quality and safety standards for customers and users.
- Support for entrepreneurship, through collaboration with start-ups and entrepreneurs.

More information in chapter 6









More information in chapter 3.4.









1.6 Sustainable Taxonomy of the European Union

Introduction

In its Communication of 8 March 2018, the European Commission published its "Action Plan: Financing sustainable growth", with which it launches an ambitious and comprehensive strategy to make finance a key driver in moving towards an economy that ensures compliance with the objectives of the Paris Agreement and the European Union's (EU) 2030 Agenda for Sustainable Development.

In this context, the package of measures presented defines 10 concrete actions that have as one of their main objectives to redirect capital flows towards sustainable investments. As a consequence of the first of these actions, the Taxonomy Regulation, Regulation (EU) 2020/852, has been published, which aims to establish a classification system that, based on objective criteria, determines which economic activities are sustainable.

As indicated in article 8 of the Taxonomy of Sustainable Finance Regulation, for reports published from 1 January 2022 onwards on information for the 2021 financial year, non-financial companies that are public interest entities and have a number of employees exceeding 500 (as is the case of CAF Group), must disclose the proportion of eligible and non-eligible economic activities according to the Taxonomy in their total turnover, their investments in fixed assets (CapEx) and their operating expenses (OpEx), hereinafter KPIs (article 10.2 of the <u>delegated act</u> supplementing article 8 of the Taxonomy Regulation). So far the EU has published the Delegated Acts on climate change mitigation and climate change adaptation, which are the ones on which eligibility must be reported for this first year. An activity is eligible if it is included among the activities listed in those Delegated Acts.

Disclosure requirements for the 2022 financial year will be increased, not only for reporting on Climate Change eligibility, but also for reporting on alignment. An activity is considered aligned if it is eligible, and:

- They meet the criteria for substantial contribution to climate criteria (mitigation and adaptation),
- They do not cause significant harm to the other objectives (water protection, circular economy, pollution prevention and biodiversity),
- Meet minimum social guarantees

Scope of the report

All the companies that make up CAF Group's consolidation scope have been considered in the analysis carried out to establish the eligible activities under the European Commission's Taxonomy criteria.

Results

Below, we detail the eligibility and ineligibility of our activities, as well as an explanation of our results and our calculations.

In relation to the environmental objective "Climate Change Mitigation" the Turnover indicator shows 99.82% eligibility, the Opex indicator amounts to 99.80% eligibility and the Capex indicator amounts to 99.94% eligibility. This demonstrates the high degree of eligible activities that CAF Group has and, consequently, that CAF Group is a key player in driving the transition to a decarbonised economy.

Regarding the environmental objective "Adaptation to Climate Change" the Turnover indicator shows 81.67% of eligibility, the Opex indicator amounts to 84.55% and the Capex indicator amounts to 83.05% of eligibility.



	Clima	te Change Mitig	gation	Adapta	Change	
	Turnover	OPEX	CAPEX ⁹	Turnover	OPEX	CAPEX ⁹
	(%)	(%)	(%)	(%)	(%)	(%)
A. Eligible activities according t	A. Eligible activities according to the Taxonomy					
Total eligible activities according to taxonomy	99.82%	99.80%	99.94%	81.67%	84.55%	83.05%
B. Non-eligible activities accord	ding to the Taxor	nomy				
Total non-eligible activities according to taxonomy	0.18%	0.20%	0.06%	18.33%	15.45%	16.95%

Description of eligible and non-eligible activities

From the analysis carried out, it is established that according to the Delegated Regulation (EU) 2020/852, the eligible activities within CAF Group are the following:

CAF Group Activity	Taxonomy Activity			
	Climate Change Mitigation	Adaptation to Climate Change		
Manufacture, repair, maintenance, renewal, conversion and modernisation of vehicles and rolling stock.	3.3 Manufacture of low-carbon technologies for transport	3.3 Manufacture of low-carbon technologies for transport, where the technology is as defined in the Taxonomy.		
Lease services	6.1 Passenger interurban rail transport			
Construction and modernisation of rail transport infrastructure, as well as engineering and associated services (signalling, testing, etc.).	6.14 Infrastructure for rail transport			
Data-driven digital solutions for efficient performance and sustainable mobility	8.2 Data-driven solutions for GHG emissions reductions	Does not apply		

Description indicators

<u>Turnover</u>: The turnover ratio referred to in Article 8(2)(a) of Regulation (EU) 2020/852 shall be calculated as the share of net turnover derived from products or services, including intangibles, associated with economic activities that comply with the taxonomy (numerator), divided by net turnover (denominator) as defined in Article 2(5) of Directive 2013/34/EU.

Specifically, in the case of the CAF Group, the denominator corresponds to the net turnover of the Consolidated Financial Statements for 2021.

The numerator corresponds to the net turnover of the Consolidated Financial Statements of the activities we have considered as eligible in the Taxonomy.

For the Climate Change Mitigation objective, the table below shows the activities that CAF carries out and the activities included in the taxonomy that have been considered.

⁹Additions in CAPEX linked to business combinations are not included in the figures shown. If we consider these figures, in 2021, the eligible activities based on the CAPEX indicator and under the environmental objective "Mitigation of climate change" would be 78.77%, and the eligible activities based on the CAPEX indicator and under the environmental objective "Adaptation to climate change" would be 65.46%.



CAF Group Activity	Mitigation of Climate Change
Manufacture, repair, maintenance, renewal, conversion and	3.3 Manufacture of low-carbon technologies for transport
modernisation of vehicles and rolling stock.	As explained in the description of this activity in Annex 1 of the Climate Delegated Act, this includes not only manufacturing, but also repair, maintenance, refurbishment and modernisation.
	The CAF Group has carried out an analysis of the activity or activities carried out by
Lease services	each Group company, identifying the aforementioned activities. 6.1 Passenger interurban rail transport
Lease services	0.1 rassenger interurbantan transport
	As explained in the description of this activity in Annex 1 and Annex 2 of the Climate Delegated Act, it is defined as the acquisition, financing, rental, leasing and operation of passenger transport using railway equipment on long-distance networks, spread over a wide geographical area, of inter-city rail passenger transport and the operation of sleeping or restaurant cars as an operation carried out by the railway companies themselves.
	The CAF Group has carried out an analysis of the activity or activities carried out by each Group company, identifying some of the aforementioned activities.
Construction and modernisation of	6.14 Infrastructure for rail transport
rail transport infrastructure, as well	o.1 minuscrate for full cransport
as engineering and associated services (signalling, testing, etc.).	As explained in the description of this activity in Annex 1 and Annex 2 of the Climate Delegated Act, it is defined as the construction, upgrading, operation and maintenance of surface and underground railways, bridges and tunnels, stations, terminals, railway service facilities, safety and traffic management systems, including the provision of architectural, engineering, draughting, building inspection, surveying and mapping services, as well as services performing physical, chemical and other analytical testing of all types of materials and products.
	The CAF Group has carried out an analysis of the activity or activities carried out by each Group company, identifying some of the aforementioned activities.
Data-driven digital solutions for	8.2 Data-driven solutions for GHG emissions reductions
efficient performance and sustainable mobility	As explained in the description of this activity in Annex 1 of the Delegated Climate Act, it is defined as the development or use of ICT solutions for the collection, transmission, storage, modelling and use of data, where these activities are primarily aimed at providing data and analysis to reduce GHG emissions.
	The CAF Group has carried out an analysis of the activity or activities carried out by each Group company, identifying the aforementioned activities.



For the Climate Change Adaptation objective, the table below shows the activities that CAF carries out and the activities included in the taxonomy that have been considered. For the activity "3.3. Manufacture of low-carbon technologies for transport" in addition to the type of activity, a project-by-project analysis has been carried out identifying the associated technologies.

CAF Group Activity	Adaptation to Climate change
Manufacture, repair, maintenance, renewal, conversion and	3.3 Manufacture of low-carbon technologies for transport
modernisation of vehicles and rolling stock.	As explained in the description of this activity in Annex 2 of the Climate Delegated Act, it is defined as the manufacture, repair, maintenance, refurbishment, conversion and modernisation of vehicles, rolling stock and low-carbon transport vessels, where the technology is: Trains, passenger coaches and freight wagons that have zero direct CO ₂ emissions (exhaust emissions); Trains, passenger coaches and freight wagons that have zero direct CO ₂ emissions (exhaust emissions) when running on a track with the necessary infrastructure, and use a conventional engine when such infrastructure is not available (bimode); Urban and suburban passenger land transport devices with zero direct CO ₂ emissions (exhaust emissions); Until 31 December 2025, vehicles classified in categories M2 and M389 with a body type classified as "CA" (single-deck vehicle), "CB" (double-deck vehicle), "CC" (single-deck articulated vehicle) or "CD" (double-deck articulated vehicle), and which comply with the latest Euro VI standard. The CAF Group has carried out a project-by-project analysis identifying the technologies
Lease services	associated with the aforementioned activities. 6.1 Passenger interurban rail transport
	As explained in the description of this activity in Annex 1 and Annex 2 of the Climate Delegated Act, it is defined as the acquisition, financing, rental, leasing and operation of passenger transport using railway equipment on long-distance networks, spread over a wide geographical area, of inter-city rail passenger transport and the operation of sleeping or restaurant cars as an operation carried out by the railway companies themselves.
	The CAF Group has carried out an analysis of the activity or activities carried out by each Group company, identifying some of the aforementioned activities.
Construction and modernisation of rail transport infrastructure, as well	6.14 Infrastructure for rail transport
as engineering and associated services (signalling, testing, etc.).	As explained in the description of this activity in Annex 1 and Annex 2 of the Climate Delegated Act, it is defined as the construction, upgrading, operation and maintenance of surface and underground railways, bridges and tunnels, stations, terminals, railway service facilities, safety and traffic management systems, including the provision of architectural, engineering, draughting, building inspection, surveying and mapping services, as well as services performing physical, chemical and other analytical testing of all types of materials and products.
	The CAF Group has carried out an analysis of the activity or activities carried out by each Group company, identifying some of the aforementioned activities.
Data-driven digital solutions for efficient performance and sustainable mobility	Does not apply



<u>OPEX:</u> The OpEx ratio referred to in Article 8(2)(b) of Regulation (EU) 2020/852 shall be calculated as the numerator divided by the denominator; the latter includes non-capitalised direct costs that relate to research and development, building renovation measures, short-term leases, maintenance and repairs, as well as other direct costs related to the day-to-day maintenance of tangible fixed assets, by the company or a third party to whom activities are outsourced, and which are necessary to ensure the continuous and efficient operation of those assets.

Specifically, for the CAF Group, the denominator corresponds to the 2021 consolidated operating expense accounts associated with R&D, short-term leases, and maintenance and repairs. The numerator corresponds to R&D expenditures, and the amount of the short-term leases and maintenance and repairs expense accounts associated with the activities we have considered as eligible in the Taxonomy.

<u>CAPEX:</u> The CapEx ratio referred to in Article 8(2)(b) of Regulation (EU) 2020/852 shall be calculated as the numerator divided by the denominator; the denominator is the additions to tangible and intangible assets during the relevant financial year before depreciation, amortisation and any revaluations, including those resulting from revaluations and impairments, for the relevant financial year, excluding changes in fair value. The denominator shall also include additions to tangible and intangible assets resulting from business combinations.

Specifically, in the case of CAF Group, the denominator corresponds to the total additions to cost in 2021 of tangible fixed assets and intangible fixed assets reflected in the movement of fixed assets in the Consolidated Financial Statements. The numerator corresponds to the amount of additions to cost in tangible fixed assets and intangible fixed assets of the activities we have considered as eligible in the Taxonomy.



1.7 External ESG ratings

CAF aims to improve its ESG rating, supported by the deployment of its Sustainability Policy and the Group's Management Model. The main external evaluations of CAF Group in this area in force at the end of 2021 are set out below.

Agency	Scope	Qualification	Evolution
Ecovadis	CAF, S.A.	Gold	Improved
Ecovadis	CAF Group	Silver	Improved
Sustainalytics	CAF Group	Low risk	Improved
MSCI	CAF Group	BBB	Not updated in 2021
S&Ps	CAF Group	56/100	Improved

2 GOOD CORPORATE GOVERNANCE

"Follow the best and most recognised practices of Good Corporate Governance, Risk Management, Regulatory Compliance and Sustainability in general and in particular the practices described in the CAF Group Code of Conduct, as well as in the Code of Good Governance of the Spanish National Securities Market Commission (CNMV), in the Guidelines of the Organisation for Economic Cooperation and Development (OECD), in the United Nations Global Compact, and others."

CAF Sustainability Policy 17 December 2020

2 Good Governance System

2.2 Risk management

Regulatory Compliance System: Business ethics, prevention of fraud and corruption, and respect for Competition Law

2.4 Fiscal responsibility



2.1 Good Governance System

[102-16, 102-17, 102-18, 102-22, 102-24, 102-25, 102-26, 102-28, 102-30, 102-31, 102-32, 102-33, 102-35, 102-37]

The CAF Group carries on its activity mindful of the importance of appropriate and transparent management as an essential factor for generating value, enhancing economic efficiency and strengthening the trust of its shareholders and investors, which is implemented through a Corporate Governance System based on the principle of "Good Corporate Governance".

This Group's Corporate Governance System is based on the commitment to ethical principles, best practices and transparency, built around protection of corporate interests and the creation of sustainable value for CAF stakeholders. At the same time, the system provides for the implementation of these principles and best practices across the CAF Group's entire internal regulatory system, as described elsewhere in this report.

The CAF Group's Corporate Governance System comprises a set of principles and rules that regulate the design, integration and operation of the governing bodies and their relationship with the company's stakeholders.

In relation to the governing bodies, their definition and composition in light of this regulatory framework makes the following distinctions: (i) the corporate governance bodies (Annual General Meeting and Board of Directors of the CAF Group parent company) that adopt the decisions incumbent on the highest level of governance and decision-making bodies; and (ii) the management bodies (the Management Team as a whole) that are entrusted with the ordinary management of the Company, which, in any case, must abide by the general policies and strategies established by the Board of Directors.

This provides for the adoption and maintenance of an internal regulatory system in which ethics and sustainability govern and underpin all Group activity, aimed at achieving business objectives and complying with legal obligations as well as the implementation of widely recognised best practices.

To this end, CAF takes into account the relevant national and international benchmark principles and best practices, integrating them into its activities, at the internal regulatory level through its regulatory framework, at the organic level through the composition and distribution of functions of the governing bodies, and at the operational level through their integration into systems and processes.

As an example of CAF's commitment to the best and most widely recognised corporate governance practices, we highlight the degree of compliance of CAF S.A., in its capacity as the listed parent company, with the recommendations of the CNMV code of good governance for listed companies ("CBG"), revised in June 2020.

Recommendation	Complies	Complies partially	Explanation	Not applicable
1 – Statutory limitations	√			
2 – Listing of companies integrated in groups				√
3 – Information to the board on the most relevant aspects of corporate governance	✓			
4 – Policy on communication and contacts	√			
5 – No issues with exclusion of pre-emptive subscription rights for an amount greater than 20% share capital	✓			
6 – Publication on the website of reports for the board	√			
7 – Live webcast of AGMs	√			
8 – Annual accounts without limitations or caveats	√			
9 – Publication on the website of requirements and procedures to attend AGMs and exercise voting rights	✓			
10 – Shareholder proposals to complete the agenda or new proposals				√,



11. Delicy on attendance premium neumants		
11 – Policy on attendance premium payments		
12 – Social interest	<u> </u>	
13 – Appropriate size	<u> </u>	
14 – Selection policy	<u> </u>	
15 – Majority of proprietary and independent directors	✓	
16 – Proportion between proprietary and non-executive	\checkmark	
directors		
17 – Half independent directors	<u> </u>	
18 – Information about directors on the website	✓	
19 – Explanations about proprietary appointments by shareholders < 3%		✓
20 – Resignation of proprietary directors on disposal of ownership interest	✓	
21 – Non-dismissal of independent directors before the end of the mandate	✓	
22 – Information on indictments and trials	√	
23 – Opposition to proposals contrary to the corporate interest	<u>√</u>	
24 – Explanation of the reasons for dismissal before the end of the mandate	✓	
25 – Sufficient availability and max. no. of directors		
26 – At least 8 meetings a year		
27 - Absences		
28 – Record of unresolved issues in the minutes		
29 – Advice to directors	<u> </u>	
30 – Knowledge refresher programmes	√	
31 – Clear agenda on points for decision		
32 – Information on changes in shareholding and opinions of	√	
shareholders and others		
33 – Chairman's duties	<u> </u>	
34 – Additional powers of coordinating director	<u> </u>	
35 – Secretary applies good governance recommendations	<u> </u>	
36 – Board evaluation	√	
37 – Executive committee structure similar to the board and		√
has the same secretary 38 – The board is aware of matters dealt with and decisions		•
adopted by the executive committee		✓
39 – Audit committee members with expertise in the matter and majority independent	✓	
40 – Existence of internal audit	√	
41 – Audit committee is aware of the work plan and		
incidents detected by the internal audit	Y .	
42 – Additional audit committee functions	✓	
43 – Audit committee can summon any employee or manager	\checkmark	
44 – Audit committee has information on structural or		
corporate changes	✓	
45 – Content of risk control and management policy	 √	
46 – Existence of risk control and management function	<u>√</u>	
47 – Members of the nomination and remuneration	,	
committee with expertise in the matter and majority independent	\checkmark	
48 – Separate nomination and remuneration committees		
49 – Nomination committee consults the chairman on		▼
matters related to executive directors and senior managers	✓	
50 – Additional functions of remuneration committee	√	



51 – Remuneration committee consults the chairman on matters related to executive directors and senior managers	✓	
52 – Supervision and control committees have rules consistent with all other mandatory committees	✓	
53 – Supervision of compliance with corporate governance rules, internal codes of conduct and Sustainability policy	✓	
54 – Minimum Sustainability policy content	$\overline{\hspace{1cm}}$	
55 – Information on Sustainability in management report or special report	✓	
56 – Adequate remuneration that does not compromise the independence of non-executives	✓	
57 – Variable remuneration only for executives	✓	
58 – Remuneration policy ensures that variable remuneration is linked to professional performance and not to general market trends		
59 – Deferral of variable remuneration	√	
60 – Results-based remuneration takes into account the auditor's caveats	,	/
61 - % Significant variable remuneration of executives in shares or financial instruments	✓	
62 – Limits to the transfer of shares or exercise of options linked to remuneration	,	/
63 – Existence of clawback clauses	<u>√</u>	
64 – Payment for termination of contract not exceeding 2 years of total remuneration and deferred payment	✓	

As reflected in the CNMV dossier on the corporate governance reports of entities issuing securities admitted to trading on regulated markets for the year 2020 (latest year available), CAF is among the 40 companies (32% of the total sample) that followed more than 90% of the recommendations (only one company declared a higher degree of compliance), therefore exceeding the average compliance with recommendations by the entire sample, which was 83.7%.

In accordance with the provisions of Article 540 of the Capital Companies Act, the Company publishes an annual corporate governance report which, approved by its Board of Directors, provides information about its ownership structure, organisation structure, related-party transactions, risk control systems, internal control and risk management systems in relation to the financial reporting process (ICFR), degree of compliance with corporate governance recommendations, and other information of interest.

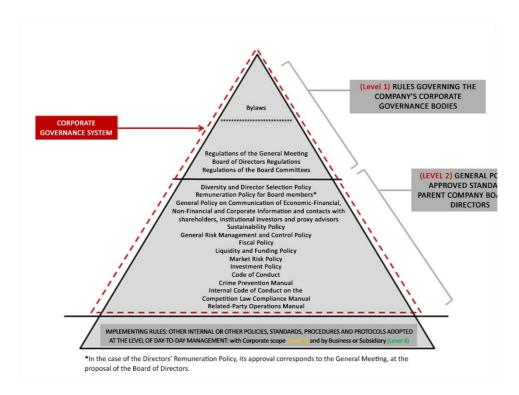
The CAF Annual Corporate Governance Report forms part of the Management Report and is available on the CNMV website and the Company's own website from the date on which the latest consolidated financial statements are published.

Regulatory Framework for Corporate Governance

General regulatory framework

The general regulatory framework for corporate governance comprises the Internal Regulatory System, divided into four hierarchical levels of standards: (i) those that regulate the composition and operation of the corporate governance bodies, i.e. the Annual General Meeting and the Board of Directors of the parent company (Level 1), (ii) the general policies and specific standards that apply to the entire CAF Group, which are approved by the Board of Directors of the parent company (Level 2; these first two levels make up the "Corporate Governance System"); and (iii) the implementation standards which, at the ordinary management level and in accordance with the previous standards, may in turn be approved by the Management Team to ensure the effectiveness and integration of the good governance standards into the Group's systems and processes, and which may have a corporate scope (Level 3) and also be implemented by different activities or subsidiaries (Level 4).





At both at the strategic and ordinary management levels, the CAF governing bodies apply and, where appropriate, develop the standards of the Internal Regulatory System at their respective levels, informing and raising awareness among the Group's various stakeholders through communication initiatives and regular training.

They also strive to adapt and update the corporate governance system as soon as possible to new legislation and the good practice codes and guidelines for listed companies which regulatory and supervisory bodies periodically publish.

The standards that regulate CAF corporate governance bodies and general policies are available to the general public on the corporate website, where they are regularly updated in line with the applicable regulations.

Effectiveness and application of the Corporate Governance System

The Sustainability Policy approved at Group level defines objectives, operating principles and commitments that effectively translate into tangible and verifiable compliance with Good Corporate Governance standards.

Aimed at achieving these objectives, CAF has established preventive measures to ensure strict compliance with the legal system in force in the territories in which CAF carries out its activities.

In accordance with the commitment to maintain a Corporate Governance System aligned with the latest legal and regulatory changes, in 2021 CAF modified the regulatory standards of its corporate bodies, primarily to adapt them to the amended Capital Companies Act as a result of Law 5/2021, of 12 April, regarding the promotion of long-term involvement of shareholders in listed companies ("Law 5/2021") which regulates remote attendance, therefore allowing annual general meetings to be held entirely online, and introduces other important changes regarding the identification of shareholders and the exercise of their voting rights, the remuneration of directors, and the system for approving and publishing related-party transactions, among other matters. Specifically, the following standards were updated during the course of the year:



Standard	Date amended
Bylaws	5 June 2021
Annual General Meeting Regulations	5 June 2021
Board of Directors Regulations	16 December 2021
Audit Committee Regulations	16 December 2021
Nomination and Remuneration Committee Regulations	16 December 2021

The updated texts of these standards are available on the corporate website.

The Group also developed and updated the corporate internal standards (Level 2) in 2021. Specifically, at its meeting of 16 December 2021, and within the framework of the above legal reform, the Board of Directors approved the CAF Group Related-Party Transactions Manual setting out the basic management rules for these operations in the Group, including their identification, analysis, approval, publication, monitoring and control. At the same meeting the Board also revised the CAF Group Crime Prevention Manual, as explained in Section 2.3 below.

In addition, it is important to note the progress made in 2021 in relation to the deployment of the Code of Conduct standards through the development and reinforcement of the Criminal and Business Ethics Compliance and Competition Law Compliance systems, respectively, which are also described Section 2.3 of this report.

Government Structure

The governance and administration of the Group and the parent company are entrusted to the Annual General Meeting and the Board of Directors.

In addition, the Company has two Board of Directors committees (Audit Committee and Nomination and Remuneration Committee).

The Annual General Meeting

The Annual General Meeting (AGM) represents all the Company's shareholders and is the highest decision-making body for the matters that fall within its scope.

These include the approval of the Group's non-financial information statement as a separate item on the agenda.

The rules governing the organisation and operation of AGMs are contained in the Bylaws and the Annual General Meeting Regulations, which are available at all times on the corporate website.

In 2021 the Annual General Meeting was held entirely online, guaranteeing the attendance and voting rights of all shareholders, with the following key indicators:

Main indicators (2021 AGM)				
Share capital	10,318,505.75 €			
Shares	34,280,750			
Voting rights	34,280,750			
Minimum number of shares to attend the AGM	1,000			
Attendance quorum	78.17 %			
Average percentage of votes in favour in the approval of resolutions	96.57 %			
Approval percentage of the non-financial information statement	99.99%			



The Board of Directors and its Committees

The Board of Directors

Except for business that falls within the scope of the Annual General Meeting, the Board of Directors is the competent body for adopting resolutions on all kinds of matters pertaining to the corporate purpose. The Board acts as the Company's decision-making centre at a strategic level and therefore focuses its activity on providing general guidance and supervision, establishing general strategies and controlling the ordinary management delegated to the Management Team, notwithstanding the powers attributed to it by Law which cannot be delegated.

As specified below, the Committees not only exercise the powers legally entrusted to them but have other functions assigned in accordance with best corporate governance practices and recommendations

The CAF Board of Directors is currently made up of eleven members, as described elsewhere in this report. This number of directors is considered adequate to ensure the due representation and the efficient operation of the Board, within the range provided for in the internal regulations.

The CAF Director Diversity and Selection Policy, which is specific and verifiable, is intended to ensure that any proposals for the appointment and re-election of directors are based on a prior needs assessment of the Board of Directors, as well as to enrich the diversity of knowledge, experience, age and gender of the Board members by following criteria that ensures adequate diversity among the members and the absence of any implicit biases that may lead to discrimination based on age, gender, disability or any other personal circumstance or situation.

It further aims to ensure that the Board of Directors and its Committees have a balanced composition that enriches decision-making and contributes a diversity of points of view, in full compliance with the conditions as to suitability, both individually and jointly, of the Board and its Committees. This is achieved by using the Board's competencies matrix, which the Nomination and Remuneration Committee constantly updates.

Accordingly, the professional expertise of a candidate, based on their academic background or professional experience, or a combination of both, is taken into account to guarantee the presence of a diversity of specialist profiles on the Board of Directors who can offer contrasting perspectives and encourage multidisciplinary and constructive discussions regarding the decisions to adopt, and ultimately to enhance the performance of the Board as a whole.

The Board members have up-to-date knowledge of the Company at all times. Directors are also invited to follow knowledge refresher programmes when considered appropriate.

The members of the Committees are appointed from among the directors, taking into account the profiles best suited to the each Committee.

In particular, wherever possible the directors who form part of the Audit Committee all have the requisite knowledge of accounting, auditing and the management of financial, non-financial and business risks. Likewise, the designation of members of the Nomination and Remuneration Committee takes into account their knowledge and experience in areas such as corporate governance, human resources, the selection of directors and executives, and the design of policies and remuneration plans, in line with the provisions of the Regulations of each Committee.

All of this translates into a balanced Board composition, with a large majority of non-executive Directors (more than 80% in the current composition), an adequate proportion between proprietary and independent Directors (in line with CBG Recommendation 15), and at least one third made up of independent Directors (in line with CBG Recommendation 17).

It is also important to highlight that since 2020 the Company has had four female directors, representing 36.36% of the Board composition (above the minimum 30% required in 2021 and very close to the 40% that CBG Recommendation 15 defines as the 2022 target).

The main actions with an impact on the composition of the Board during 2021 were as follows:



- Separation of the Chairman of the Board and CEO positions and other changes: On 29
 April 2021 the appointment of Javier Martínez Ojinaga as the new CEO was agreed with
 effect from 1 September 2021, with Andrés Arizkorreta remaining as non-executive
 Chairman of the Company. Meanwhile, Ane Agirre Romarate was appointed as the new
 coordinating director until the effective date of the separation of the Chairman and CEO
 positions;
- Changes in the composition of the Audit Committee: Likewise, on 29 April the Board agreed to cease Mr Javier Martínez Ojinaga as a member of the Audit Committee and appoint in his place the independent Director Mr Ignacio Camarero García as a new member of the committee; and
- Re-election, by resolution of the Annual General Meeting of 5 June, of Mr Julián Gracia Palacín as an independent Director for the statutory term of four years.

Accordingly, the composition of the Board of Directors of CAF, S.A. at the end of 2021 was as follows:

More than a third of independent directors

CBG Recommendation 17

More than 30% of women directors

CBG Recommendation 15

Name	Gender	Category	Position on the Board	Years on Board	Positions in Board Committees
Mr Andrés Arizkorreta García	М	Other External	Chairman	Over 6 years	-
Mr Javier Martínez Ojinaga	М	Executive	Executive Director	Over 6 years	-
Ms Marta Baztarrica Lizarbe	F	Executive	Director – Secretary of the Board	Over 6 years	-
Ms Carme Allo Pérez	F	Independent	Director	Between 3 and 6 years	Chairwoman of the Audit Committee
Ms Ane Agirre Romarate	F	Independent	Director	Between 3 and 6 years	Chairwoman of the Nomination and Remuneration Committee
Mr Julián Gracia Palacín	М	Independent	Director	Between 3 and 6 years	Member of the Nomination and Remuneration Committee
Mr Ignacio Camarero García	М	Independent	Director	Less than 3 years	Member of the Audit Committee
Mr Luis Miguel Arconada Echarri	М	Other External	Director	Over 6 years	Member of the Nomination and Remuneration Committee
Mr Juan José Arrieta Sudupe	М	Other External	Director	Over 6 years	Member of the Audit Committee
Ms Idoia Zenarrutzabeitia Beldarrain	F	Proprietary Director	Director	Less than 3 years	-
Mr Manuel Domínguez de la Maza	М	Proprietary Director	Director	Less than 3 years	-

In line with CBG Recommendation 18, the public information on directors containing greater detail, especially about their training and experience and their positions in other listed or unlisted companies, is constantly updated and available to the general public on the corporate website.



Remuneration of Directors

For the definition of the items and amounts that make up the remuneration system, CAF takes into account at all times the long-term interests of the Company and, in particular, guarantees a correspondence with the evolution of the Company's results and an adequate distribution of profits to shareholders.

In line with this, CAF has considered it advisable to approve a remuneration policy that takes into account the remuneration applied by comparable companies, using them as a reference when setting directors' remuneration, and at the same time taking into consideration the Company's commitment to its stakeholders.

The remuneration of non-executive directors is set at a level that in no case compromises their independence of judgement.

In relation to executive directors, and as stated in the Directors' Remuneration Policy, the parameters chosen to determine, where appropriate, their variable remuneration, must be both economic-financial and non-financial (including customer satisfaction).

These parameters are predetermined and defined in advance, and their level of fulfilment is verified by the Board of Directors once the definitive figures obtained at year-end are known. Every attempt is also made to ensure an adequate balance between variable remuneration and fixed components, therefore offering an appropriate incentive without distorting its complementary nature with respect to the fixed amounts.

Payment of the variable items is deferred until it has been verified that the performance-related parameters have been fulfilled, therefore allowing the Board of Directors to adequately measure the degree of achievement of the objectives, and also ensuring that the Company can claim the refund of any variable remuneration that may have been paid on the basis of inaccurate information.

CAF considers that this procedure reduces exposure to excessive risks and that the remuneration mix represents a balance between fixed and variable items and meets the Company's long-term objectives, values and interests.

The Annual Report on Remuneration of CAF Directors available on the corporate website includes this information in greater detail, as well as other relevant information about the Company.

The Directors' Remuneration Policy applicable to the years 2021, 2022 and 2023 was approved by a majority of 72.10% at the Ordinary Annual General Meeting held on 13 June 2020.

The Annual Report on Remuneration of Directors for 2020, put to a consultative vote at the Ordinary Annual General Meeting held on 5 June 2021, was approved by a majority of 70.67% of the votes of the shareholders present or represented.

Performance assessment of the Board of Directors and its Committees

In accordance with its Regulations, the Board of Directors must perform an annual assessment of its own operation and that of its Committees, and on the basis of its findings it must propose an action plan to correct any deficiencies found. To this end, the Board uses the reports prepared by the Committees relating to their own assessment and, in the case of the Nomination and Remuneration Committee, the report relating to the Board assessment. In line with the mandate contained in CBG Recommendation 36, every three years this process must be carried out by an external consultant, whose independence is verified by the Nomination and Remuneration Committee.

The assessment process is designed to annually determine the degree of compliance with legal requirements, corporate governance guidelines and best practices, and the Internal Regulatory System related to the operation of the bodies examined, and to monitor the action plans drawn up each financial year. The results of these assessments lead to the definition of new improvement initiatives to help the Board and its Committees design and comply with the Corporate Governance System.



The Board of Directors issued a positive assessment of its own work and that of its members and Committees in 2021, and verified that all the action plans drawn up for the year have been satisfactorily fulfilled, therefore approving the corresponding reports.

Supervision of the Board of Directors in matters of Sustainability/ESG

As the Sustainability Policy sets out, the main objective of the CAF Group is to reconcile the development of its mission with the balanced satisfaction of stakeholders' needs and expectations for the creation of value in a sustainable and long-term manner.

This has been formalised through public agreements and adherence to external initiatives, gradually leading to better results and increasing transparency.

In accordance with the provisions of the CBG, through its Committees the Board supervises all material aspects related to sustainability/ESG, drawing up specific reports requested during the year and an annual report for the year, as described below.

In any case, the Internal Audit, Compliance, Risk, Sustainability and Corporate Governance functions are able to inform the highest governance body of any concerns within the framework of their individual reports.

Committees of the Board of Directors

Audit Committee

The Audit Committee is made up of three non-executive directors, two of whom are independent, including the committee chairwoman who was appointed on the basis of her knowledge and experience in accounting and auditing. For more details about the composition of the Audit Committee, see the section on the composition of the Board of Directors.

In the wake of the publication of the Technical Guide on Audit Committees Public Interest Entities by the Spanish National Securities Market Commission, in 2018 the Audit Committee Regulations were amended in line with those guidelines and to make other technical improvements.

In 2020 the Regulations were amended again to adapt the contents to the amended recommendations in the partial reform of the CBG in June of that year, and in particular to reinforce the Audit Committee's specialist knowledge of the supervision of financial and non-financial information and risk control.

They were further amended in 2021, mainly to accommodate the new regulations on related-party transactions and other changes included in the Capital Companies Act by virtue of Law 5/2021, and to include other technical improvements and perfect the wording.

Among its new functions, the Audit Committee now has to prepare a report on related-party transactions for approval by at the Annual General Meeting or by the Board of Directors, and supervise the internal procedure established by the Company for transactions whose approval has been delegated in accordance with the applicable regulations.

In relation to Internal Control Systems, the main functions include:

- Supervise and evaluate the preparation, presentation and completeness of the financial and non-financial information on the Company and, where appropriate, the Group, checking compliance with legal provisions, the appropriate definition of the scope of consolidation and the correct application of accounting standards, and submit recommendations or proposals to the Board of Directors aimed at safeguarding its integrity;
- Supervise the effectiveness of the Company's internal control and in particular of the internal control of financial reporting (ICFR);



- Supervise and evaluate the financial and non-financial risk management and control systems related to the Company and, where appropriate, the Group, including operational, technological, legal, social, environmental, political and reputational risks or those related to corruption;
- Supervise the Company's internal risk control and risk management function;
- In general, ensure that the policies and systems established in matters of internal control are effectively applied in practice;
- Supervise compliance with the internal codes of conduct of the Company; and
- Establish and supervise a mechanism whereby staff and other people related to the Company and its Group, such as directors, shareholders, suppliers, contractors or subcontractors, can report irregularities of potential importance, including financial and accounting matters, or matters of any other nature related to the Company that may come to their attention within the Company or its Group.

For the Committee to be able to carry out its functions of supervising compliance with the internal codes of conduct and the whistle-blower channel, as well as the associated internal control systems, the Compliance Function reports annually to the Audit Committee about these matters.

In the same way, the Risk Function reports to the Audit Committee every six months on compliance with the Financial and Non-Financial Risk Control and Management System and the situation of the risk map and the main risks of projects underway.

In line with the above, the Committee periodically requires information on the management of Sustainability risks and receives an annual report on the application of the General Policy regarding the communication of economic-financial, non-financial and corporate information, as well as the communication with shareholders and investors, proxy advisors and other stakeholders.

The annual performance assessment of the Audit Committee carried out in 2021 yielded a positive result, confirming that it had discharged its functions properly.

Nomination and Remuneration Committee

The Nomination and Remuneration Committee is made up of three non-executive directors, two of whom are independent, including the chairwoman. For more details about the composition of the Nomination and Remuneration Committee, see the section on the composition of the Board of Directors.

In the wake of the publication of the Technical Guide on Nomination and Remuneration Committee s by the Spanish National Securities Market Commission, in 2019 the Nomination and Remuneration Committee Regulations were amended in line with those guidelines and to make other technical improvements.

The Regulations were amended again in 2020, mainly to adapt them to the amended recommendations in the partial reform of the Code of Good Governance and to redefine the committee's sustainability and corporate governance functions.

Like the Audit Committee Regulations, the Nomination and Remuneration Committee Regulations were further amended in 2021 to adapt them to changes in the Capital Companies Act affecting directors' remuneration (Law 5/2021) and to introduce other technical improvements.

Among its new functions regarding appointments and remuneration, this Committee now has to do the following:

 Draw up a report for the Board of Directors recommending the set individual remuneration for each Director, in their capacity as such within the statutory framework and the remuneration policy and in accordance with their individual functions and responsibilities; and



Draw up a report for the Board of Directors recommending the individual remuneration
of each Director based on their performance of the executive functions assigned to them
within the framework of the remuneration policy and in accordance with the provisions
of their contract.

The main functions of the Nomination and Remuneration Committee in relation to Corporate Governance and Sustainability include:

- Supervise compliance with the Company's corporate governance rules and ensure that the corporate culture is aligned with the Company's purpose and values;
- Verify compliance with the Director Selection and Diversity Policy on an annual basis and report on it in the Annual Corporate Governance Report;
- Regularly evaluate and review the Company's corporate governance system and Sustainability Policy to ensure that they fulfil the mission to promote the corporate interest and take into account, as applicable, the legitimate interests of the other stakeholders;
- Supervise the Company's environmental and social practices to ensure alignment with the established strategy and policy; and
- Supervise and evaluate the way in which relations with the various stakeholders are handled.

For the purposes of exercising its functions in relation to the Sustainability Policy and practices, this Committee receives an annual report on the matter from the Sustainability Function and analyses the contents. Based on the report for 2021, the Committee concluded that both the activities and the results indicate significant degrees of progress and positive levels of achievement in relation to sustainability, confirming that the Sustainability Policy is being properly deployed.

Likewise, in relation to the supervision and evaluation of the CAF corporate governance system and rules, the Committee receives an annual report from the Corporate Governance Function.

Based on the report for 2021, the Committee concluded that the evaluation of the Corporate Governance System must be considered favourable and positive and in accordance with the highest standards of corporate governance, therefore benefiting the corporate interest and stakeholder expectations, in line with the Company's strategy in this area.



2.2 Risk management

[102-15, 102-30]

CAF's Board of Directors approved and updated the General Risk Control and Management policies on 20 December 2016 and 12 November 2019, respectively, to create a comprehensive risk control and management system and ensure that the risks of all the Group's activities are managed effectively.

The implementation of the General Risk Control and Management Policy sets out the basic mechanisms and principles for adequate management with a level of risk that makes it possible to:

- Achieve the strategic objectives set by the CAF Group with a controlled volatility;
- Provide the utmost level of guarantees to shareholders;
- Protect the CAF Group's results and reputation;
- Defend the interests of its stakeholders; and
- Ensure business stability and financial strength in a sustained way over time.

The risk management system adopted by CAF is aligned with international standards, ISO 31000 and COSO ERM (Committee of Sponsoring Organisations of the Treadway Commission – Enterprise Risk Management) regarding the use of an effective methodology for integrated risk analysis and management and the Three Lines of Defence model for assigning responsibilities in the risk management and control area.

A uniform risk management model is applied across the entire company and all for all risk types. It consists of the following activities:

1	Establishment of the risk management context for each activity by setting, inter alia,
	the level of risk the Group considers to be acceptable
2	Identification of the various risk types to which the Group is exposed, in line with the
	main risks detailed in the Policy
	Analysis of the risks identified and their impact on the CAF Group as a whole:
2	 Corporate Risks – Risks affecting the Group as a whole
3	 Business Risks – Risks specifically affecting each activity/project, which vary
	in accordance with the particularities in each case
4	Risk assessment based on the level of risk that the Group considers acceptable (risk
4	appetite)
5	The measures envisaged to address the risks
6	Regular monitoring and control of current and potential risks through the use of
6	information and internal control systems
-	

Additionally, there is a single catalogue of risks for the whole Group. This catalogue defines a first hierarchical level consisting of strategic, financial, legal, operational, corporate governance and compliance risks. These are subdivided into more specific risks within each of the categories. Each category or subcategory of risk clearly defines the level of risk, type of management (corporate or business) and the management measures envisaged.

The main risks related to sustainability, due to their intrinsic nature, are operational, corporate governance and compliance with Human Rights, people, the environment and the commission of crimes. For these risks, all actions must be lawful and adhere to the values and standards of conduct contained in the Code of Conduct and the principles and best practices contained in corporate policies, with a "zero tolerance" approach to the commission of unlawful acts and fraud.

Regarding the Code of Good Governance for Listed Companies, CAF complies with all the recommendations concerned with the "risk control and management function".

In 2021 CAF focused on the continued deployment of the uniform environmental risk methodology across the entire Group and the unification of the risk management dynamics in the area of occupational health and safety (OHS).

With regard to environmental risk management dynamics, progress was made on the unification of the single control framework, leading to the generation of synergies that have made it easier for



the different members of the Environmental Forum to share their best practices, therefore enriching the evaluations and general control framework.

In the field of OHS risk management, the single methodology criteria are being implement for all members of the OHS Forum.



2.3 Regulatory Compliance System: Business ethics, prevention of fraud and corruption, and respect for Competition Law

[102-16, 102-17, 412-2, MA 205, 205-2, 205-3, MA 206, 206-1, MA 415]

Regulatory Compliance or Corporate Compliance System

The ethical principles that govern CAF's actions in the market are consistent with international standards, which is especially important in companies like CAF with global operations. The Regulatory Compliance or Corporate Compliance System comprises all the rules of the Internal Regulatory System, formal procedures and material actions that are intended to guarantee the CAF Group's actions in accordance with ethical principles and applicable legislation, and to prevent unethical or unlawful conduct, or conduct that contravenes the Internal Regulatory System, committed by the professionals within the organisation. The Code of Conduct is the essential rule and it is implemented through a specific system for each area managed directly by the Compliance Function (i.e. the Criminal Compliance and Business Ethics System and the Competition Law Compliance System, which are referred to in later sections of this report) and through the supervision of other areas managed by other managers.

For all these reasons, it may be concluded that CAF carries out its activities in accordance with ethical principles, with special emphasis on the prevention of fraud and corruption, scrupulous respect for the law, Human Rights, public freedoms and fundamental rights, the principles of equal treatment and non-discrimination, protection from the exploitation of child labour, and other principles contained in the Universal Declaration of Human Rights, in the OECD Guidelines for Multinational Companies and in the United Nations Global Compact on Human Rights, which CAF, S.A. has joined, and with full respect for the principles and laws on competition. These are priorities for CAF and therefore a fundamental aspect of its good governance and sustainability practices.

Code of Conduct

A good reputation is an essential intangible resource that favours a relationship of trust and value, both internally and externally, with all the agents with whom CAF interacts. This can only be achieved by fostering ethical conduct that promotes the relationship between the Group and the agents involved.

Drawn up in 2011, the CAF Code of Conduct sets out the general rules and principles of corporate governance and professional conduct applicable to all the Group's professionals and any other entity or party that collaborates or has a relationship with the Group. Furthermore, it serves as the basis for all other codes of conduct on specific matters that may be drawn up to supplement the Group code.

The Code of Conduct is built around three pillars (ethical structural principles, behavioural criteria for CAF professionals, and implementation mechanisms), which in turn translate into a set of specific mandatory regulations.

CAF Code of Conduct





The contents of the Code of Conduct are as follows:

Ethical structural principles

Behavioural criteria

Implementation mechanisms

- Scrupulous compliance with the law and Human Rights
- Involvement of shareholders
- Quality and excellence as our core pillar
- The reputation and prestige of CAF as calling card
- Protection and development of our human resources
- Respect and commitment to the community and the environment
- Confidentiality and transparency in all our relationships

- Relations with shareholders that seek to maximise the creation of value and share true, complete and current information
- Relations with customers based on honesty and professional responsibility, respecting confidentiality and privacy and avoiding conflicts of interest
- Relations with suppliers and other collaborators that consider the value of competitiveness and quality in their selection
- Human resources that recruit and manage staff according to criteria of equality and integrity, encourage training and promote health and safety
- Relations with public bodies, with scrupulous respect for legality and integrity, as well as compliance with all regulations on Competition Law
- Relations with the community and the environment, whose bases have been defined in the environmental policy and with a commitment to improve the quality of life of the people in the communities
- Operations in organised markets, underpinned by information transparency and control

- Compliance Function as the delegated body responsible for advising on the adaptation of policies related to ethical behaviour and compliance with the Code of Conduct
- Training related to the Code of Conduct in the annual training plan
- Whistleblowing channel
- Measures to be taken in case of violation of the Code of Conduct

The Code of Conduct is available on the CAF corporate website and has been disseminated to all employees through the Portal and internal corporate communication application. It is also made available to new recruits to the Group on a systematic basis.

Criminal and Business Ethics Compliance System

In implementation of the Code of Conduct, a crime prevention programme was introduced, leading to the creation of the CAF Group Crime Prevention Manual. Approved in its initial version by the Board of Directors of CAF, S.A. on 29 April 2015, the manual takes into account the changes introduced at the time in the Criminal Code and is built around the corporate Code of Conduct.

Both documents are adapted to the local legislation in each country in which CAF has subsidiaries on the basis of the requirements, which vary from a mere adaptation in a specific case to the adoption of a complete local Compliance programme in other cases.

Successive improvements and extensions have enabled the development of the Group's current highly robust Corporate Criminal Compliance System.

Meanwhile, the Criminal Compliance risk matrix provides a complete catalogue at all times of offences that may be committed by legal entities, known as "significant offences". Effectively, these are the offences that to a greater or lesser extent may be related to the corporate purpose of the CAF Group and that consequently determine the actions which warrant greater attention from a crime prevention standpoint.

CAF Crime Prevention Manual





Of the above list, the following offences are specifically related to combating corruption and bribery: (i) corruption between individuals; (ii) bribery; (iii) corruption in international transactions; and (iv) influence peddling. Money laundering is also included in the catalogue of significant offences for the CAF Group.

The CAF Group's activities that warrant particular attention for the aforementioned purposes can be summarised as follows: (i) public calls for tender; (ii) performance of public and private contracts; and (iii) integrated projects.

The risks identified in the risk map are specifically managed: (i) through the implementation of the guidance policies and the introduction of controls and risk mitigation measures; (ii) by raising the awareness of all the individuals in the CAF Group to which the Criminal Compliance System applies through training and dissemination activities; (iii) by managing a whistleblowing channel that enables detection of behaviours that breach the Code of Conduct or the Crime Prevention Manual; and (iv) by adapting the corporate Criminal Compliance System to the CAF Group subsidiaries to ensure the implementation of the general guidelines across all the Group companies as well as compliance with local regulations in countries that require the establishment of specific guidelines in accordance with their own legislation.

In relation to the legal obligation to report on contributions to foundations and non-profit entities, in 2021, as in the previous period, the CAF Group did not make any significant contribution to such organisations 10 .

The CAF Group's Crime Prevention Manual and its appropriate updates define the guidance policies and controls that shall be observed to avoid the commission of the offences identified in the risk map.

The impacts arising from such risks are economic penalties and other more serious penalties in relation to the offences described above, in addition to damaging CAF's brand image or reputation. These impacts have a direct effect on corporate activities in the medium- to long-term.

There were no confirmed cases of corruption in 2021.

Regarding the management during 2021 of Compliance contingencies from previous years, as described in note 26 to the consolidated financial statements, CAF Brazil participates in a consortium in Brazil whose purpose is the execution of a contract for the construction of a new tram line and the supply of the fleet for the line, with CAF's scope in the consortium being mainly supplying vehicles and signalling.

Various administrative and court proceedings have been initiated in relation to this project, in which, among other issues, the potential termination of the contract, alleged irregular practices, the imposition of payments for damages, fines and penalties or the potential breach of contract by both the consortium and the customer are under analysis, mainly in relation to civil engineering work. The CAF Group's subsidiary in Brazil is a defendant in these proceedings. In one of these proceedings, the competent judge granted an interim injunction against the subsidiary in Brazil in the form of a prohibition to dispose of real estate and vehicles as security for possible liabilities that may result from an eventual court ruling against the subsidiary. The subsidiary company is appealing the imposition of this injunction while continuing its defence in the proceedings, currently in the initial phase.

In addition, in another administrative procedure initiated by the authorities of the State of Mato Grosso in relation to this project, in the second half of 2021, the administrative body fined the Consortium and its members R\$ 96,170,604.55 (the subsidiary holds a 36.8% stake in the Consortium, which in the event of proportional distribution would be equivalent to approximately 5.6 million euros) and a ban on contracting with public entities for five years in the State of Mato Grosso and for two years in Brazil. The Consortium and the subsidiary have appealed the administrative sanction, which is in its initial stages of processing, and have obtained from the judicial authorities a precautionary suspension of the effectiveness of the prohibition to contract in Brazil. Also in relation to the same project, the subsidiary company continues to pursue its appeal regarding the termination of the contract requested by the State of Mato Grosso and the ensuing

 $^{^{10}}$ Contributions to foundations and non-profit organisations are less than 1% of CAF Group sales.



consequences. The subsidiary is also looking into the potential involvement of any of the subsidiary's employees in alleged corrupt practices.

The management of Competition and Labour Law contingencies in 2021 are described elsewhere in this report.

For its part, the guidance policies are protocols or procedures to be followed that are established by the CAF Group to prevent the commission of criminal conduct in the performance of risk activities.

To this end, both the legal representatives and professionals of the CAF Group, as well as the third parties that contract with CAF Group companies, are required to observe the General Principles of the CAF Code of Conduct.

The General Principles of the CAF Code of Conduct are mandatory rules of conduct and ethical standards based on a scrupulous respect for the law, Human Rights, public freedoms and Fundamental Rights, the principles of equal treatment and non-discrimination, protection from the exploitation of child labour, and any other principles contained in the Universal Declaration of Human Rights and in the United Nations Global Compact on Human Rights, labour and environmental rights, and fighting corruption.

The Crime Prevention Manual has been expanded to included the Due Diligence Manual for Contracting with Third Parties, which defines the minimum due diligence mechanisms that CAF Group professionals must apply in advance and systematically to assess the Compliance aptitude of Third Parties (i.e. Business Partners, Commercial Consultants and Suppliers) who contract with a CAF Group company, and which must be interpreted in conjunction with the CAF Group's Competition Law Compliance Manual and any implementing regulations.

All third parties that contract with the CAF Group have therefore previously been assessed in line with this procedure because the CAF Group can only contract with third parties that pass the compliance assessment.

Consequently, 100% of the Third Parties with which the CAF Group contracts are previously evaluated in accordance with the procedure described, since the CAF Group can only contract with Third Parties that obtain a favourable evaluation as "suitable" at the Compliance level. Furthermore, the CAF Group's culture of compliance has evolved favourably and with significant backing, as shown for example by the annual figures for internal enquiries about Business Ethics and Criminal Compliance:

	2021	2020	2019	2018	2017
Number of	107	80	41	33	19
enquiries	107	00	41	33	13

For Due Diligence in Human Rights matters, see the corresponding section in this report.

Dissemination and Training in Criminal Compliance and Business Ethics

The CAF Group's corporate internal communication application, which can be accessed from any device at any time, has a specific section on Compliance that gives all CAF Group employees access, in a single common place, to the most important rules and working documents on Criminal Compliance and Business Ethics, Competition Law Compliance and Market Abuse, distinguishing between the corporate area and specific countries.

The Compliance documents are translated systematically into the languages in use at corporate level and, on occasion, to other additional languages of companies in which the CAF Group operates, including, inter alia: Spanish, Basque, English, Polish, French, Brazilian Portuguese, Swedish, Italian, Romanian or German.



With regard to training activities that began in 2016, the actions aimed to raise awareness, disseminate and implement the Manual on Crime Prevention among the CAF Group staff continued during 2021.

At year-end, the training module on the Corporate Compliance Manual had been launched to the Group's entire scope of consolidation. 98% of the employees included in the training plan in this connection completed it. Since the start of the programme, more than 6,300 people have received training (more than 5,600 people in 2020). More than 700 people received training in 2021. Similarly, there is a system in place for training new employees, and the aforementioned programme is included in the new employee on-boarding plans. Training materials are constantly revised and updated.

In addition, 100% of the CAF Group's activity partners, in all the regions in which the Group operates, are informed of the existence and mandatory nature of their compliance with the General Principles of the CAF Code of Conduct.

International adaptation of the Criminal Compliance and Business Ethics System

The CAF Group's Crime Prevention Manual is binding for all the Group's Spanish and international subsidiaries, and shall also be adapted to the particular features and requirements of the legislation applicable to the international subsidiaries. As a result and as indicated above, the manuals receive basic adaptation for all the foreign subsidiaries and more detailed adaptation based on the needs identified.

The international rightsizing of the CAF Group at 31 December 2021 resulted in 74 foreign subsidiaries in 38 countries across the five continents.

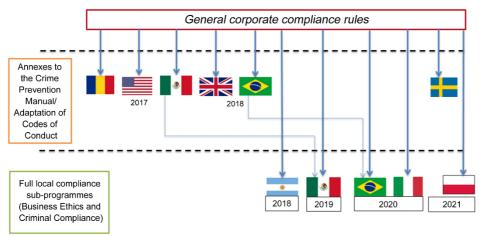
The basic adaptation of the Crime Prevention Manual in the different activities and subsidiaries of the CAF Group is carried out systematically whenever a new subsidiary is created and within the framework of the integration plan when an existing company which joins the CAF Group.

At the international level, crime prevention materials can be adapted for a specific country – and in certain cases for a specific subsidiary – by adapting the general corporate guidelines contained in the Crime Prevention Manual and by developing a Compliance sub-programme to set more specific guidelines, all of which will depend to a large extent on the existing legislation in the country in question and on the degree of flexibility provided by those regulations to maintain the common corporate model or not.

More specifically, in 2021 the following set of internationally implemented Criminal Compliance regulations were in place: 6 countries in which the general guidelines contained in the Crime Prevention Manual were adapted, and 5 countries that have their own complete Criminal Compliance sub-programme with specific guidelines.



Local adaptation of Compliance at the international level



Revision of the Crime Prevention Manual

We should also highlight that the Crime Prevention Manual is regularly revised and updated. More specifically, the manual was revised in 2016 and 2018, and then the 2018 version was revised in 2021 to adapt it to new legal developments in the criminal area as well as to make minor adjustments to improve its reception from a corporate point of view. Likewise, the structure of the Compliance Function has been adapted to incorporate changes in the best practices in this area. When any new version or development of the manual is approved, the appropriate dissemination and training measures are adopted.

Even so, the Crime Prevention Manual establishes that, whenever appropriate, the risks of committing the crimes referred to in the manual should be reassessed and the relevant internal risk map updated, and that this reassessment should in any take place at least every four years.

In 2021 the criminal risk map for each activity in the railway segment was amended and the complete reassessment of the criminal risk map entered a second phase consisting of revising the preventive controls. The third phase will address the technological deployment to manage these matters in line with the CAF Group's IT strategy.

Competition Law Compliance System

The CAF Group Code of Conduct establishes the Company's commitment to comply with any local, national or international regulations on Competition Law.

To honour this commitment and effectively prevent the risks of regulatory non-compliance in matters of competition law, the Group has implemented a corporate Competition Law Compliance System.

The design and implementation of the Competition Law Compliance System took into account the criteria of the corporate risk control and management methodology and the existing harmonised regulations, resulting in the creation of a model similar to the Crime Prevention and Business Ethics model.

In 2019 the Board of Directors of CAF, S.A. approved the CAF Group Competition Law Compliance Manual, which establishes the premises and corporate scope of the Competition Law Compliance System.

Within the framework of this Competition Law Compliance System, in 2020 the CAF Compliance Function approved a corporate model procedure for competition inspections (known as dawn raids) to supplement the system, all of which represented significant progress in regulatory

Competition Law Manual





compliance at the corporate level. The Competition Manual was also supplemented with an evaluation procedure for consortiums with competitors, to be applied systematically if any business partners with which the CAF Group plans to contract are also competitors.

Regarding risk management in this area, the year 2021 saw completion of the first phase of the complete reassessment of the competition risk maps for each activity of the railway segment. The start of the second phase, which will consist in revising the preventive controls, will depend on any changes and the approach adopted for the part concerning Business Ethics and Criminal Compliance.

The main topics or specific contingencies in this area that were managed in 2021 are described below:

As described in note 26 to the consolidated financial statements, in March 2014, following completion of an administrative investigation process initiated in May 2013 into the participation of several rolling stock manufacturers, one of which is a subsidiary of the CAF Group in Brazil, in public tenders, the Brazilian Administrative Council for Economic Defence (CADE) initiated administrative proceedings arising from possible anti-competitive practices.

The subsidiary submitted its preliminary pleas and has cooperated on an ongoing basis with the authorities and provided them with the information requested. In July 2019 the CADE tribunal issued an administrative decision ordering the subsidiary to pay a fine of BRL 167,057,982.53 and advised the competent authorities not to grant the subsidiary certain tax benefits for a period of five years. The subsidiary has appealed CADE's decision in court, following the completion of CADE's administrative process.

Also, as a result of the investigations carried out by CADE, other authorities, including the State Public Prosecutor's Office of Sao Paulo-MP/SP, initiated legal proceedings, either against CAF Brasil, CAF S.A. or any of its employees.

With regard to the penalty proceedings initiated in December 2017 by the Spanish National Markets and Competition Commission (CNMC), as of the date of this report the case concluded with notification of the resolution on 30 September 2021, bringing to a close the administrative route that has been the subject of a contentious-administrative appeal before the National High Court. The main aspects of the case and the resolution, which affect CAF Signalling, S.L.U., are that in 2015 this CAF subsidiary allegedly joined the cartel initiated in 2002 by other entities, consisting of distribution agreements between the various companies involved. The subsidiary company was charged with exercising this conduct for a shorter duration than all the other sanctioned companies (from April 2015 to December 2017) and received a fine of 1.7 million euros. CAF, S.A. is jointly and severally liable for payment of the fine based on the economic unit that makes up the parent company and subsidiary for the purposes of competition regulations. As part of this same case, two former directors of CAF Signalling were also fined. At the time of this report, CAF, S.A. and CAF Signalling have filed a contentious-administrative appeal against the CNMC resolution, requesting the precautionary suspension of payment of the fine until the National High Court rules on the merits of the matter. In addition to the above, CAF Signalling has also requested the suspension of the planned proceedings regarding a prohibition on contracting.

The CAF Group's culture of compliance in competition matters has been manifested by the awareness shown internally by professionals who face this problem, most notably in the way they assess potential consortiums with competitors and any interaction with them.

The internal enquires regarding Competition are shown below:

	2021	2020	2019	2018	2017
Number of enquiries	13	17	8	6	1



Dissemination and Training in Competition Law Compliance

Training related to the Competition Law Compliance Manual was carried out through the usual channels, starting with Senior Management and working down through all the other levels.

Specifically, the training consists of three online e-learning modules corresponding to the three corporate Competition Compliance standards mentioned above.

At the date of this report, 95% of the employees included in the Competition Compliance training plan had completed it. Since the start of the programme, more than 880 people have received training (more than 400 people in 2020). More than 460 people received training in 2021.

With regard to awareness raising measures, the CAF Group corporate communication app has a specific compliance section with a Competition sub-section that provides all employees with access, in a single common place, to the most relevant standards and models. The app also contains the forms and other work tools which the CAF Group provides for employees to help them carry out the mandatory competition controls properly.

Compliance Function

The Compliance Function is the body of the CAF Group, with autonomous surveillance and control powers, which is entrusted with the supervision and operation of the Corporate Compliance System as a whole and the Criminal Compliance and Business Ethics System and the Competition Compliance System in particular.

The Compliance Function may have a single-person or collegiate composition (the latter was the case in 2021), and all its members and the other people who carry out compliance tasks in the CAF Group as part of their main occupations must have the necessary knowledge, skills and experience to perform the functions entrusted to them. In particular, they must have integrity, autonomy and independence to be able to exercise their Compliance Function powers and avoid possible conflicts of interests (the Compliance Function Operating Rules describe various safeguard mechanisms for such situations), and no member may remain in the position if any convictions for unethical or illegal behaviour are directly attributable to them.

The members of the Compliance Function are appointed, replaced and dismissed by the Board of Directors or by the Chief Executive Officer, and they report their activity to the CAF Board of Directors, either directly or through a report to the relevant Board Committee, depending on the nature, scope and content of the report.

In any case, the Compliance Function approves at least one activity report for the year as an annual report.

The Operating Rules contained in the Crime Prevention Manual constitute in themselves the basic Compliance Function Regulations, although the Compliance Function has the power to approve separate regulations (which must be revised if deemed appropriate) within the framework of the functions and powers conferred on it by the CAF Board of Directors.

The Compliance Function may also appoint Compliance Officers in CAF Group subsidiaries or branches located in jurisdictions where demanded by the local legislation, or where recommended due to the size or characteristics of the subsidiary or branch.



Whistleblowing channel

The Crime Prevention Manual and the Competition Law Compliance Manual establish a general whistleblowing channel to report complaints, which is managed by the Compliance Function. This body periodically analyses the complaints received and, if appropriate, adopts the relevant actions related to the specific circumstances of each complaint. If the complaint merits more attention, the documentation may be sent to the relevant department for the purpose of conducting a joint assessment of the facts and determining the measures to be taken.

The Compliance Function reports to the Board of Directors or the Audit Committee or General Management, depending on the circumstances and nature of the presumed infringements detected. In all cases, the Audit Committee is responsible for supervising the functioning of the whistleblowing channel.



The CAF Group internal regulations establish the possibility of setting up other channels to receive complaints in jurisdictions where demanded by the local legislation.

The general whistleblowing channel is available at all times to all of the Company's stakeholders and any third party, allowing employees and others related to the Company, such as directors, shareholders, suppliers, contractors and subcontractors, to report potentially significant irregularities, whether financial or accounting irregularities, or irregularities of any other type related to the Company, which they may detect in any Group company.

The rules for the functioning of the aforementioned whistleblowing channel and the procedure for managing the offences or suspected offences that may have been disclosed are permanently available on the corporate website and encompass the verification of possible breaches of the CAF Group's Corporate Governance System in general and, in particular, (i) the CAF Group's Code of Conduct and any other breaches of internal rules or legislation regarding (ii) Crime Prevention, (iii) Competition Law, or (iv) Market Abuse and the handling of Insider Information.

The general whistleblowing channel accepts communications of all types and is always accessible through the Group's website in the main languages used at corporate level. The channel guarantees confidentiality and the aforementioned procedure envisages cases in which communications can be made anonymously, respecting the rights of the complainant and the respondent. In particular, the aforementioned procedure reflects the CAF Group's commitment not to take any direct or indirect retaliatory measures against the professionals who have reported an irregular action that might be investigated, unless they have acted in bad faith. The Compliance Function also coordinates with the person responsible for receiving complaints through other special channels which affect CAF employees, such as those related to situations concerning discrimination, harassment, bullying or safety at work and which are mentioned in the relevant section of this report.

Throughout 2021, the complaints mailbox was checked daily and monthly checks were also carried out to ensure that it was working properly. During this time, no formal complaints were received through the general CAF whistleblowing channel, although:

- It was noted that a business partner was excluded from a consortium for not complying with the CAF compliance standards;
- Checks related to a supplier Compliance contingency were carried out; and
- Two preliminary investigations were carried out in relation to two projects, with the corresponding monitoring in each case.



Issues from previous years were also monitored.

In 2021, five complaints were received in the special workplace whistleblowing channels and were investigated internally. The relevant labour measures were applied in all cases, leading to disciplinary dismissals in two cases.

The breakdown and trends in complaints and internal investigations carried out in the CAF Group over the last three years are shown below:

	2021	2020	2019
General channel complaints	0	0	3
Internal investigations without prior complaint	3	2	0
Complaints in special whistleblowing channels	5	1	n/a



2.3 Fiscal responsibility

[102-16, MA 207, 207-1, 207-2, 207-3]

Mission and Commitment in tax matters

The approval by the Board of Directors of a Corporate Tax Policy in 2017 enabled, inter alia, the principles that were already applicable internally to be expressly embodied and crystallised in the drawing up of CAF's tax objective and commitments; all of this was made accessible to all stakeholders through the publication of the aforementioned Policy on the corporate website, together with the other Corporate Policies.

A second element, designed to supplement the previous one, was the Tax Policy Implementation Handbook, approved on 4 December 2018 and updated in October 2020, which is published on the CAF Group's corporate website and is applicable to all the Group companies in all the countries in which the Group operates.

CAF's tax objective consists essentially of ensuring compliance with the tax legislation in force in each territory in which it operates, thus avoiding tax contingencies and fostering cooperation with the tax authorities.

CAF's ultimate objective is to build trust and distribute value in the domestic and international market through responsible action, particularly with regard to taxes; this objective also makes it possible to design a corporate strategy and ensure consistent tax behaviour throughout the organisation, which ultimately makes it possible to: (i) satisfy the stakeholders; (ii) maintain a relationship based on mutual trust with the tax authorities; and (iii) contribute to improving communities by paying taxes.

Principles of action in tax matters

The following principles for CAF's actions in tax matters are a development of the fundamentals of the Code of Conduct, the Sustainability Policy and the General Risk Control and Management Policy, and should guide the actions of all those persons and entities to which they are applicable:

- 1. Comply at all times with its tax obligations, always endeavouring to comply with the deadlines set out by tax regulations, both for the payment of taxes and for other tax obligations. To this end, CAF will ensure the quality, veracity and security of the information and data, as well as the accuracy of its tax returns.
- 2. To collaborate at all times with the Tax Authorities, providing the information and documentation of tax importance requested by the competent tax authorities and other regulatory bodies, in a complete and truthful manner, and in the shortest possible time.
- 3. Avoid the use of opaque structures, processes or systems designed exclusively for tax purposes, or for the purpose of preventing the Tax Administrations from knowing who is ultimately responsible for the activities or the ultimate owner of the assets and rights.
- 4. Avoid investments or transactions in or through territories classified as tax havens under Spanish law, or territories with low or zero taxation, for the sole purpose of reducing the tax burden. Investments or operations in these territories will only be permitted when they respond to business reasons and are aimed at undertaking the activity included in CAF's corporate purpose, subject to prior approval by the Board of Directors in the cases provided for by law and regulations.
- 5. Commit to ensure that there is always a valid economic rationale for tax actions.
- 6. Prevent and reduce, as far as possible, tax risks in the course of its activities, while maintaining a prudent risk profile. In this framework, investments and operations that may represent a particular tax risk will be carefully assessed.
- 7. Ensure compliance at all times with the obligations relating to related party transactions, maintaining a responsible transfer pricing policy in accordance with the arm's length principle, thus avoiding the erosion of tax bases through non-arm's length pricing.

1/ 2/ 3/ 4/ 5/ 6/ 7/



8. Manage its intangible assets responsibly, avoiding the use and generation of intangible assets for purely tax purposes.

CAF's Tax Policy specifies that all the principles mentioned above will be implemented in accordance with CAF's general principles, specifically those relating to good faith and integrity visà-vis all stakeholders.

8/

Monitoring and control

It generally lies with the Audit Committee and, ultimately, the Board of Directors, to ensure that the whole of the CAF Group complies with the Tax Policy, to which end internal control mechanisms have been expressly established within the latter, in addition to flows of information from the Economic and Financial Department to the Audit Committee, and subsequently to the Board.

Tax risk is managed within the Comprehensive Risk Management and Control System and it is headed by the Corporate Tax Function, which controls and monitors the main corporate tax risks affecting all the activities and geographical areas.

The Corporate Tax Function reports the Group's tax performance to the Audit Committee on a regular basis and at least once a year.

Additionally, the Audit Committee and the Board of Directors must approve any Group investment transaction in countries considered to be tax havens, to ensure that the CAF Group's activities in those countries are strictly for business purposes.

Stakeholder engagement and concerns management in tax matters

The Sustainability Policy approved by CAF's Board of Directors defines the Sustainability objective, principles and commitments to stakeholders that CAF adopts in the course of its activities. These principles specifically include tax responsibility.

The CAF Group has a cooperative relationship with the various tax authorities with which it has dealings as a result of its activity, based on the principles of transparency and good faith.

It thus promotes transparent, clear and responsible reporting of its main tax aggregates. The CAF Group is committed to preparing and filing the Country-by-Country Report in due time and form. These annual reports disclose key aspects of the financial statements for each of the jurisdictions in which the Group is present, and they provide the local tax authorities with visibility as to the earnings, tax paid, employees and other significant information regarding the business activities.

The tax commitments undertaken by the CAF Group in its Corporate Tax Policy with respect to compliance with its tax obligations in all the territories and jurisdictions in which it operates, where a prudent tax policy is always observed, also applies to its relationship with external tax policy advisers.



Country-by-country reporting

Below follows significant information regarding the earnings obtained on a country-by-country basis, and the income tax paid in the main locations in which the CAF Group operates:

_	2021 (thousands of euros)		2020 (thousa	ands of euros)
	Profit (Loss) before tax11	Income tax paid (recovered)12	Profit (Loss) before tax	Income tax paid (recovered)
Germany	2,822	430	3,658	1,553
Saudi Arabia	17,422	1,718	5,636	805
Australia	1,112	508	551	220
Brazil	25,632	6,703	23,809	3,806
Chile	2,401	(25)	90	(838)
Colombia	339	598	54	2
Spain	7,826	987	(98,377)	1,751
Israel	1,301	653	(139)	50
NAFTA ¹³	38,594	10,212	43,095	24,534
Poland	24,485	12,318	26,601	6,236
United Kingdom	5,031	86	225	238
Sweden	(7,312)	899	(5,646)	(854)
Other	2,127	1,639	1,483	770
Adjustments ¹⁴	8,052		48,037	
	129,832	36,726	49,077	38,273

Of note regarding the government grants received is the support of the public authorities for the Group's activity, particularly in terms of research, development and innovation activities, as indicated in the relevant section of the Directors' Report. The amount of the grants related to income recognised in the accompanying consolidated statement of profit or loss totalled EUR 5,238 thousand in 2021 (2020: EUR 5,366 thousand).

48

 $^{^{11}}$ Profit or loss before tax in each country, including additional consolidation adjustments to eliminate dividends and internal margins, among others.

¹² Tax payments in 2021 obtained from the consolidated statement of cash flows of the consolidated financial statements. These tax payments include payments on account of tax accrued in the year, as well as the settlement and adjustment of taxes accrued in previous years. Note 18 to the consolidated financial statements details the significant tax adjustments that determine the tax bases of each country, mainly the tax credits the Group maintains in Spain and the temporary adjustments to the tax base in Brazil and NAFTA due to accelerated depreciation.

¹³ This group includes countries in respect of which the related disclosures would involve revealing information that is protected by means of confidentiality clauses. With the current breakdown and that included in the individual and consolidated financial statements, investors and other stakeholders receive sufficient information to understand the Group's performance, results and situation and the impact of its activities.

 $^{^{14}}$ Profit or loss of entities accounted for using the equity method with elimination of the provision of investees on consolidation.

RESPONSIBLE BUSINESS AND INNOVATION

"Maintain and increase both its internal technological capacity and the quality and safety of the projects, products, and services it provides to its clients, ensuring that these guarantee the Sustainability of the company."

CAF Sustainability Policy 17 December 2020

- Quality and safety of products and services
- 3.2 Information security
- 3.3 Innovation and technology
- Responsible and sustainable supply chain



3.1 Quality and safety of products and services

[MA 416, 416-1, 416-2, MA 417]

At CAF we believe that in order to provide safe products and services to our customers and achieve maximum customer loyalty, we must involve all stakeholders in our operating processes (design, supply, manufacturing, validation, delivery, warranty and maintenance).

Thanks to its extensive experience in the development and implementation of the Management System, CAF collaborates with other stakeholders (operators, maintainers, suppliers, integrators, etc.) in working groups led by UNIFE with the aim of evolving and improving international regulations on quality and safety.

Product and service quality

In accordance with the provisions of CAF's Sustainability Policy and Vision, the Group defined the Excellence in Quality Policy at corporate level to establish the basic principles that will enable us to meet the needs and expectations of customers by offering products and services that are of high quality, and that are safe, reliable and available. It is the responsibility of the Economic and Financial and Strategy Department (CFSO) to ensure compliance with this Policy, which is monitored and controlled every month by the Corporate Management Model Committee with the participation of the Group's Executive Committee, all of whom are responsible for the materialisation of this policy.

The main risks CAF faces should it not be able to fulfil the commitments acquired in this area are: (i) difficulty in establishing a trust-based relationship with its customers, (ii) breach of contract and possible customer claims, and (iii) customer dissatisfaction with both the product/service and with the development process thereof with CAF.

The impacts of these risks would ultimately lead to claims related to projects committed to customers, reputational damage to CAF's image and a fall in the number of orders in the future. These impacts will have a direct short-, medium- and long-term effect, respectively. The management of these risks is integrated into the corporate risk control and management system described in the chapter "2.2 Risk management".

Process quality management systems

CAF management also undertook to implement process quality management systems in our organisations to ensure complete customer orientation and maximise customer satisfaction and loyalty, balanced with the results obtained by other stakeholders. This management system is certified or accredited under various standards, including the quality standards listed below.

Certificate	Field	Scope	Outlook
ISO 9001	Quality Management	92% Group workforce	Unchanged
ISO TS 22163 (IRIS)	Railway applications — Quality management system	86% staff of the Railway activity (design and manufacturing)	Unchanged

The management model was rolled across the entire Group and the actual scope of the system in each field therefore exceeds the scope of the certificates. The model is adapted to local legislation, customer requirements or the specific nature of the activity.

In addition to the project audits carried out by the customer to guarantee that CAF complies with contractual requirements, every year CAF conducts internal audits in order to continuously improve the Management System and guarantee fulfilment of the requirements of the standards under which CAF is certified or accredited.

It should also be noted that CAF is a founding member of the International Rail Quality Board (IRQB), a global consortium that brings together leading companies in the railway sector: operators (customers), system integrators (competitors) and equipment manufacturers (suppliers). Established in September 2018, the IRQB aims to foster a global culture of quality throughout the



rail sector, especially by promoting the use of the IRIS Certification® system worldwide, to ensure high product quality. We believe that better quality will ultimately improve daily mobility in sustainable and collective transport, rail and bus.

Communication with customers and guarantee of supply

In the market prospecting phase and before a project or order is awarded, the main channels of communication with potential customers are the website, trade fairs, magazines, social media, meetings, etc., usually included in the Marketing Plan.

CAF's contracts include numerous requirements related to meeting delivery deadlines, approval needs, manufacturing sourcing requirements, and other operational risks. Accordingly, once the project is awarded a multidisciplinary project team is formed, led by a manager, to execute the contract in line with the agreed quality, safety, cost and deadline, and also to maintain constant communication with the customer. This relationship makes it possible to anticipate the resolution of possible unforeseen events in an efficient and coordinated manner.

The specific communication channels with each customer are usually agreed at the beginning of the project or order. They typically include monthly reports, manager-level project follow-up meetings, and quarterly high-level project follow-up meetings. Additionally, the document management tool to be used for official project communications is agreed with the customer, as well as the approval flows and valid interlocutors (for example: Aconex, minutes of official meetings with the customer, project management plan, scorecard, project indicators, etc.).

The documentation provided to the customer in the project phase usually includes product safety manuals and documentation, accompanied by specific training on the correct use of the product.

In accordance with the "General policy for communication of economic-financial, non-financial and corporate information, and contacts with shareholders, institutional investors and proxy advisors", CAF uses annual satisfaction surveys with its customers to assess the efficiency of its communication channels, as described in the section "1.2 Value creation and Stakeholders". In 2021, as well as expanding the coverage of the survey, the result was positive and sustained over time. The objective is to consolidate this position and further expand the coverage of the survey.

Additionally, and exceptionally because of Covid-19, CAF reinforced its communication channels with customers. As shown in the 2021 survey, customers were satisfied with how this contingency was managed.

Customer complaint management

To meet customer expectations throughout the entire life cycle and ensure compliance with the applicable legal requirements, a proprietary quality and safety management system has been implemented, which includes the assessment of all of the Group's significant product and service categories. This system defines the customer claim and complaint procedures, which describe the mechanisms for following up on and resolving such claims and complaints, and for monitoring specific indicators.

CAF understands a customer complaint to be any formal complaint received from the customer about contractual aspects that cannot be classified as any of the following: (i) deviation report, (ii) pending points or customer cautions, (iii) deviations from customer audits, or (iv) quality lists shared with customers, with open points derived from product or process quality inspections.

Once the complaint is received, CAF follows the procedure for managing customer complaints, which comprises the following phases:





- Preliminary analysis or pre-diagnosis: A preliminary analysis of the complaint is carried out, initiating the complaint process and recording the initial information.
- Diagnosis and corrective actions: The complaint is shared with the technical team, who
 analyse and discuss the information received and then prepare the diagnosis, jointly
 defining the following aspects:
 - The need or not for immediate or remedial action. If needed, immediate/remedial actions are established with those responsible and deadlines.
 - The root-cause analysis of the complaint, using different problem-solving techniques such as the "5 Whys", "Ishikawa", 4D, 8D, etc.
 - The definition of corrective actions, establishing those responsible and deadlines
- Final report and feedback to the customer: Once the analysis has been carried out, the complaint report is drawn up and sent with initial feedback to the customer by the agreed deadline
- Follow-up and closure of the complaint: Active customer complaints (pending closure) are regularly monitored, as well as the status of immediate/remedial actions and corrective actions derived from them. Once all the actions of a complaint have been carried out, the complaint is formally closed and the Non-Conformity Report (NCR) is prepared.

To evaluate the correct implementation of this process, in addition to the previously mentioned customer satisfaction indicator, CAF also has a poor-quality cost indicator. Customer complaints form part of the poor-quality cost, among other aspects. The change in the aforementioned indicator was positive in 2017 to 2021 and in line with the targets set, as with the result of the customer satisfaction surveys mentioned in the introduction. All the measures of improvement in the management system indicate that the Group will continue to improve this indicator in the coming years.

Indicator	Measure	Scope	Change	Outlook
Non-			Positive.	Scope
Quality	Internal	70% of sales		extension
Costs			Above target	Unchanged

Product and service safety

In accordance with the provisions of the Sustainability Policy, in 2020 the Group defined the Safety Policy, which is corporate in scope, with the aim of establishing the basic principles that enable us to offer safe products and services for users, customers and other stakeholders.

For these purposes, product and service safety is considered to be everything that relates to the physical safety of individuals using our products and services, as well as the IT security of our products, services and facilities. The scope therefore excludes everything related to occupational health and safety, for which there is a separate policy.

Since this policy addresses two different areas (Safety and Cybersecurity), two corporate manuals were defined in 2021, the first to deploy the principles regarding user safety and the second to deploy the cybersecurity principles.

Health and physical safety

This year the aforementioned Safety Policy Manual was defined to deploy the principles regarding user safety, approved by the Executive Committee and which contains more details about the policy to facilitate its deployment and implementation. The Group also defined and approved the safety governance model, which describes the roles and responsibilities regarding safety at both the corporate level and the individual level of each activity performed in the Group. CAF also appointed the Corporate Safety Manager and established the Corporate Safety Committee to



continuously improve the management and awareness of safety across the organisation and to comply with legal obligations and stakeholder needs and expectations.

The Technology Department is responsible for ensuring compliance with the Safety Policy. Failure to comply with the commitments regarding safety in the area in which CAF carries out its activities can have a direct impact on the health and physical safety of people. The risks that CAF faces in this area are, among others, and ordered by the time horizon of the impact: (i) stoppage of operations if a safety problem arises or is suspected, (ii) return of products and services suspected of not being safe, (iii) fines and/or lawsuits initiated by customers or other affected parties, and (iv) reputational damage impacting the Company's relationship with all the stakeholders. The management of these risks is integrated into the corporate risk control and management system described in the chapter "2.2 Risk management".

As stated in the Safety Policy, CAF's objective is to continuously promote and improve safety management to ensure compliance with legal and contractual obligations and to satisfy the needs and expectations of customers and other stakeholders.

The Group's organisations each have their own safety management system, although these are integrated into the Group's management system. All systems have undergone mandatory (and, more usually, voluntary) certification process that certify their solvency and compliance with the basic regulatory and legislative benchmarks on which they are based. Meanwhile, the Corporate Safety Committee ensures that synergies are harnessed to align the systems.

In general, therefore, the activities associated with the railway sector verify the conformity of their safety management systems with the EU 402/2013 and/or 779/2020 Regulations (and subsequent amendments), which refer respectively to the adoption of a common safety method for risk assessment and the mandatory certification of entities in charge of vehicle maintenance. Most of them comply with the provisions of the European reference standard on rail safety: EN 50126: 1999 (or its most recent version of 2017) "Railway Applications - Specification and Demonstration of Reliability, Availability, Maintainability and Safety (RAMS)".

Certificate	Field	Scope	Outlook	
EU 779/2020	Maintenance Safety Management	85% staff of the Railway	Unchanged	
(Rail Europe)		activity		
EU 402/2013	Operational Safety Management	91% staff of the Railway	Scope extension	
- EN 50126	activity (design and			
(Rail)		manufacturing)		

It should be noted that it is also common for customers and/or relevant authorities to require the assessment of all projects prepared for the railway sector according to processes regulated either legally or in accordance with the relevant prescribed regulations. These project conformity assessments require the additional participation of independent bodies to judge the degree to which the safety management systems apply specifically to the development of each product (or provision of each service).

In the bus sector, products are subject to international legally established approval processes which on their own guarantee safety. Even so, these are supplemented by the Group's commitment to establish its own safety management system (currently in the process of development), which is also based on compliance with the ISO 26262 standard "Road Vehicles – Functional Safety".

The CAF policy also establishes a commitment to protect people from both physical and IT accidents and incidents originating with or relating to our products and services.

As the following indicators clearly show, the early identification of safety incidents proves that the implemented safety system guarantees compliance with the target of zero accidents. The safety incident indicator shows a stable trend in line with this target.



Health and physical safety indicators	Measure	Scope	Change	Outlook
Security incidents	Safety incidents without personal injury per year caused by our products/services	Group	Stable. In line with the objective.	Unchanged
Accidents	Accidents per year caused by our products/services, with bodily injuries	Group	0 accidents In line with the objective.	Unchanged

Any safety incident or accident requires immediate remedial actions, a root-cause analysis and definitive corrective actions.

Lastly, it should be noted that CAF is a member of UNIFE's "Safety Assurance Mirror Group". This group contributes to the activities of the ERA in relation to the Railway Safety Directive (EU) 2016/798, which establishes provisions to ensure the development and improvement of the safety of the Union's rail system. It contributes to the development and application of the Common Safety Methods (CSM) and Entities in Charge of Maintenance (ECM) Regulations, as well as the activities of the ERA in Safety Culture and Human and Organisational Factors.

The Group also shares topics related to standardisation, such as railway safety standards EN50126, EN50128 and EN50129.

CAF is also a member of the CENELEC WG26 Forum, which aims to establish cybersecurity railway regulations based on IEC62443.

Product cybersecurity

Digital transformation is bringing substantial benefits in the efficiency and reliability of operations in the transport sector, as well as a better experience for passengers, but it is also inevitably increasing the vulnerability to cyber threats. Systems are increasingly based on networks (signalling, passenger information, control centre, etc.) that use standard communications (IP-based) and other digital technologies (sensors, etc.)

Likewise, the standards and regulations regarding cybersecurity, such as the European NIS directive and other technical specifications such as TS50701 (IEC62443) for the railway sector, or the new regulation R155/R156 for the automotive industry, require compliance with current legislation as well as the organisation's adaptation to market trends and requirements.

Consequently, and based on the principles established in the Safety Policy, CAF has established a product cybersecurity management model that is being deployed through a "master plan" to ensure that cybersecurity is integrated into the design, manufacturing, testing and maintenance of all our products and services.



3.2. Information security

[MA 418]

The information security management model is based on the recently approved Security and Safety Policy and the international standard ISO27001. In 2021 the Executive Committee defined and approved the "Cybersecurity Policy Development Manual", which explains the policy in greater detail to facilitate its deployment and implementation.

The Group also defined and approved the information security governance model, which describes the roles and responsibilities at both the corporate level and the individual level for each activity performed in the Group. A "Corporate Cybersecurity Manager" was also appointed and the Corporate Cybersecurity Committee was created. All of this greatly reinforces information security management and its continuous improvement, guaranteeing the deployment an information security culture across the entire organisation and establishing all the necessary organisational and technical measures to guarantee the confidentiality, completeness and availability of information.

The model is governed through the aforementioned cybersecurity committee, which among other things is responsible for implementing the policy through its development manual. A dashboard with measurement indicators was also created to ensure the monitoring, deployment and reporting of the status of information security at all times.

CAF adopts a zero-tolerance approach to security to guarantee compliance with legal and contractual obligations, in addition to satisfying the needs and expectations of our customers and other stakeholders.

CAF has an Information Security Management System based on and certified by the ISO27001 standard. The scope of the certificate and the future outlook are shown below:

Certificate	Field	Scope	Outlook
ISO 27001	Information security	32% Group workforce	Scope extension

Together with the Information Security Management System, the management model improves information security and privacy and establishes controls to identify, prevent, detect and respond to any information security incidents. All of this addresses the Group's digitisation process, the greatest existing threats and the increase in cyber attacks from outside the organisation.

Zero risk does not exist, which is why CAF continues to increase the necessary resources to deploy security measures that mitigate existing risks and reduce the possibility and impact of serious incidents. CAF does this by carrying out a risk analysis of its most significant assets and establishes an acceptable level of risk that maintains a balance between functionality and cybersecurity.

In 2021 the incident indicator remained positive.

Cybersecurity indicator	Measure	Scope	Change	Outlook
Serious cybersecurity incidents	Actual serious information security incidents per year (IT leaks or ransomware)	Group	O actual serious incidents In line with the objective.	Unchanged

Any cybersecurity incident or accident requires immediate remedial actions, a root-cause analysis and definitive corrective actions.



Information security breaches

One of the main objectives of the information security management model implemented at CAF is to reduce the probability and impact of potential security breaches. To meet this objective, the Group has defined a series of processes and procedures to manage security breaches, from prevention and detection to mitigation and recovery.

CAF periodically carries out technical audits of systems and applications to detect vulnerabilities, prevent the generation of security breaches and, consequently, mitigate the risks they generate. In addition to these technical audits, CAF has established a SOC (Security Operations Centre) to monitor cybersecurity events generated by systems and applications. This central unit manages and coordinates the monitoring and detection of possible security incidents, alerting the relevant managers and reducing response and management times.

CAF understands the need to promote a culture of information security as a key process for detecting and reducing the impact of security breaches, and it therefore regularly carries out training actions and awareness plans for employees.

Security of personal data

CAF has created and deployed a personal data protection policy to guarantee compliance with current legislation in all the territories in which it operates. This policy and the accompanying manual set out the organisational and technical measures necessary to guarantee the correct management of personal data processed by CAF staff and third parties that engage with any Group company.

The organisational measures adopted this year include the creation of a Privacy Compliance Committee aimed at ensuring the correct management and deployment of the policy and manual across the CAF Group. A Data Protection Officer (DPO) was also appointed to guide CAF on compliance with the applicable regulations, supervise general compliance with these regulations, advise employees, and cooperate with and act as a point of contact for the supervisory authority.

Each CAF company ensures correct compliance with local regulations on the protection of personal data. In any case, the CAF regulatory framework on data protection places special emphasis on European privacy regulations, specifically on Regulation (EU) 2016/679 of the European Parliament and of the Council of 27 April 2016 on the protection of natural persons with regard to the processing of personal data and on the free movement of such data, repealing Directive 95/46/CE ("GDPR"). In recent years, the GDPR has become a worldwide benchmark for data protection, setting global standards and serving as the basis for the development of local privacy regulations worldwide

In 2021 the Group introduced an indicator to measure the number of serious incidents related to data protection. The results of the indicator were positive, showing zero incidents.

CAF has established the necessary mechanisms to ensure coordination with the information security area in the event of information breaches affecting personal data.

Cybersecurity indicator	Measure	Scope	Change	Outlook
Serious incidents related to personal data protection	Actual serious security incidents related to the protection of personal data	Group	0 actual serious incidents First measurement	Unchanged



Security of confidential and sensitive information

The information security management model establishes the guidelines for defining the necessary measures to manage confidential and sensitive information. In addition, the Group carries out a risk analysis of the organisation's most important assets, which could lead to the introduction of new security measures to reduce the probability and impact of a possible information leak.

As mentioned above, raising awareness and training CAF staff in information security is one of the commitments made in the policy. As part of this culture, staff are trained in the correct use of confidential and sensitive information, as well as in the measures to be taken to manage it.



3.3 Innovation and technology

In recent decades innovation has become a key process for CAF, enabling the Company to grow and supply products at the forefront of technology. This growth has occurred both by developing proprietary components for critical vehicle subsystems such as electric traction, energy storage systems and an electronic control and diagnostic system for trains, and by developing new products and services to complete a range of global transport systems that includes feasibility studies, civil works, electrification, signalling, maintenance and operation.

Aware that the key to innovation lies in knowledge and in the people who develop it, CAF remains committed to increasing internal technological development capabilities.

Innovation in products and services

CAF attaches great importance to continuous innovation in its product and service offerings to respond to the global trend of increased mobility, the limitation of fossil fuels and climate change, which directly influence the sustainability of the transport sector.

This determination is materialised in activities to generate new knowledge and develop new technologies and products aimed at offering more advanced transport solutions, considering both the needs currently perceived as well as the global mega-trends and the visions of future passenger transport that will lead to more efficient, accessible and ecological solutions.

The CAF Group channels and coordinates its product and service innovation initiatives through its corporate innovation strategy. The innovation strategy is designed and reviewed annually following an established process that aligns the technological and product/service development activities with the Company's main strategic challenges identified by the management, aimed at developing sustainable solutions for our customers while simultaneously guaranteeing our competitiveness.

The key lines of action in the CAF Group's innovation strategy are:

- Zero emissions: This line of action encompasses activities aimed primarily at the development of alternative propulsion systems to diesel and the reduction of consumption and emissions of its products and services.
- Connected and automated mobility: This line of action is focused on the development of vehicles that operate in an automated manner and increase the safety and efficiency of transport systems.
- Passengers and operator: The aim of this line of action is to offer the market better
 products and services both for CAF customers and for the passengers who will travel in
 its vehicles and transport systems.
- Competitiveness: The activities in this line of action are aimed at reducing the life cycle cost of products and services and reducing delivery times.

The Group's innovation strategy is materialised in an annual innovation plan.

This plan consists of activities to generate the proprietary knowledge and technology that will allow the CAF Group to stand out from its competitors and supply products with high added value in sustainable mobility.

Within the variety of activities and lines of work included in the Innovation Plan, we highlight the following that are particularly aligned with the current and future priorities of society.



Energy and Environment

Within the framework of a coordinated strategy aimed at reducing environmental impact, the Group pursues several areas of work:

- Optimisation of on-board energy accumulation systems based on batteries. Approximately every two years a new generation of batteries appears with clearly superior performance to that of its predecessor. For example, in high-energy batteries, the energy density per kg of battery increased by 77% between 2014 and 2020. High-power batteries also deliver a superior performance, particularly as regards charging power. These improvements have a crucial impact on the performance of vehicles and considerably increase their autonomy.
- Development of new hydrogen-based propulsion systems.
- Both systems (batteries and hydrogen) have applications for vehicles driven on infrastructure that has no continuous electrical power.
- Development of specific technologies aimed at reducing the energy consumption of vehicles by improving the energy efficiency of their components (for example, power equipment based on new Silicon Carbide SiC transistors) or by making the vehicle lighter (e.g. new materials, simplification of architectures, less wiring, etc.). CAF was the first train manufacturer to put a European metro into commercial service with SiC technology. This technology allows trains to reduce their consumption by between 8 and 10%.
- Smart management of the energy used by vehicles, including driving assistance systems, efficient driverless systems and smart systems for managing the operation and consumption of the different vehicle components.
- Reduction of both exterior and interior noise levels and reduction of vibrations transmitted to the ground, as well as electromagnetic emissions (EMI/EMC).

In this area, it is worth highlighting the European collaboration projects FINE, PINTA, X2RAIL, PIVOT, IN2STEMPO, IN2SMART, FR8HUB, FR8RAIL, FCH2RAIL, ASSURED, TRUSTONOMY, VIRTUAL-FCS and STASHH described in the following section.

Automation

Smart mobility delivers significant benefits to operators and increases safety and comfort for passengers. The development of automatic and autonomous vehicles is also a key element for increasing transport capacity, energy efficiency, punctuality and the fluidity of door-to-door travel.

In this field, the CAF Group is carrying out activities in the following work areas:

- Cvbersecurity
- 5G communications and the future railway mobile communication system (FRMCS)
- Interior and exterior perception of vehicles through vision and artificial intelligence developments.
- Safe positioning without the need for beacons mounted on the infrastructure.
- On-board control and diagnostic system capable of performing critical safety functions
- Automatic train protection systems: ERTMS Baseline 3.
- Automatic train operation systems: ATO over ERTMS and ATO over ATB.
- Communications-based train control (CBTC) system.
- Advanced driving assistance systems (ADAS).

In this area, we should highlight the European and national collaboration projects CONNECTA, X2RAIL, LINX4RAIL, TAURO, 5GRAIL, UP2DATE, SELENE, CBTC-2020 and ADAS, described in the following section.



Digitalisation

CAF is aware of the immense importance of the digital transformation process that is currently taking place in all areas of society, and it therefore dedicates a significant part of its R&D efforts to developing its own vision of digitisation for rail and bus transport, focused on the following lines:

- Development of technology to provide an infrastructure for capturing and transmitting data throughout the entire transport system, including aspects such as sensorisation and communications between the vehicle and the infrastructure.
- Management and analysis of large amounts of information using big data techniques.
- Application of advanced data analysis techniques (Artificial Intelligence. Machine Learning, Deep Learning, etc).
- Use of these tools for the development of applications in areas of special significance such as diagnosis, maintenance, energy consumption and operation.
- Model-based systems engineering (MBSE) to support system requirements, design, analysis, verification and validation activities, beginning in the conceptual design phase and continuing through development and later phases of the cycle of life.
- Development of BIM (building information modelling) to centralise all the construction project data in a digital information model created by all the agents involved.

In this area, we should highlight the European collaboration projects CONNECTA, X2RAIL, LINX4RAIL, IN2STEMPO and IN2SMART, described in the following section.

Featured innovation projects underway or completed in 2021

The CAF Group participates in the main collaborative R&D initiatives in the sector and is therefore playing an active role in evolving the entire mobility sector.

Listed below are some of the key projects carried out in 2021 within technology and product/service innovation activities and that have an impact on all CAF Group's activities.

Of particular importance in this area is the European Shift2Rail initiative, currently one of the main agents for change in the railway sector. This is a major European initiative, within the Horizon 2020 Framework Programme, dedicated to collaborative research and innovation between the different agents in the sector (operators, infrastructure managers, manufacturers, technology centres, etc.) aimed at accelerating the integration of new technologies in the railway sector. Shift2Rail brings together the major players in the European railway sector. CAF is playing a key role as one of the eight founding members of the initiative, and it also responsible for the coordination of the "Innovation Programme 1: Rolling Stock", which includes all developments related to vehicles. The key Shift2Rail projects are indicated below:





European project FINE-2

<u>FINE-2</u> was launched within the framework of Shift2Rail and aims to develop improvements in the areas of noise and energy. Specifically, experts will explore innovative technology solutions to **reduce the noise and energy consumption** of railway systems.

CAF is playing a key role in the project.







European projects CONNECTA-2 and CONNECTA -3

<u>CONNECTA-2</u> was launched within the Shift2Rail initiative with the aim of overhauling the train control, diagnosis and monitoring system (TCMS). It will incorporate advanced capabilities such as wireless communication in the train network, the ability to execute high safety functions (SIL4), and the validation of the system's performance before it is deployed. These developments are in line with the trends towards **digitalisation** and **automation** in the railway sector.

In addition to being one of the main technical contributors, CAF coordinated the CONNECTA-2 project for the entire consortium. In 2021 CONNECTA-3 was launched aimed at validating the developments of previous projects in an urban demonstrator vehicle.





European projects PINTA-2 and PINTA-3

<u>PINTA-2</u> and <u>PINTA-3</u> were launched within the framework of Shift2Rail with the aim of developing the next generation of railway traction systems. Teams of experts are working on new technologies for power electronics components (Silicon Carbide – SiC) aimed at **reducing their volume and weight while increasing their energy efficiency**. Methods are also being developed to increase the reliability and availability of traction equipment, as well as to reduce the time and cost of validation and certification processes.

CAF Power & Automation is playing a key role in the consortium as one of the members with the highest volume of activities. Thanks to this project, CAF Power & Automation has put the first European metro into commercial service with SiC technology.



European projects X2RAIL-1, X2RAIL-2, X2RAIL-3, X2RAIL-4 and X2RAIL-5

<u>X2RAIL-1</u>, <u>X2RAIL-2</u>, <u>X2RAIL-3</u>, <u>X2RAIL-4</u> and <u>X2RAIL-5</u> were launched within the framework of Shift2Rail with the aim of developing a control, command and communication system which rather than simply contributing to the control and safe separation of trains will become a **smart and flexible real-time traffic management and automation system**. Work is currently underway to overcome the limitations of existing communication systems, improve usable track capacity, create innovative signalling architectures to transition to less centralised and less expensive systems, **minimise energy consumption** and develop **new cybersecurity systems**.

CAF Signalling is playing a key role in the project.



European project PIVOT-2

The PIVOT projects launched within the framework of Shift2Rail focus on the development of new technological concepts for the next generation of rolling stock, applied to key subsystems such as structure, bogie, brakes, doors, modular interiors and HVAC.

The aim of the <u>PIVOT2</u> project is to create **lighter and more energy efficient passenger trains** that are more comfortable and have less impact on the track to **reduce the life cycle cost** of the entire railway system.

CAF Signalling is playing a key role in the project.



European project IN2STEMPO

The <u>IN2STEMPO</u> project launched within the framework of Shift2Rail aims to reduce life cycle costs and improve reliability and punctuality while increasing capacity, improving interoperability and enhancing the passenger experience.

The activities of IN2STEMPO Smart Power Supply will contribute to the development of a smart railway network based on a single **more efficient rail power grid** in an interconnected system.

CAF Turnkey & Engineering is playing a key role in the project related to energy measurement and the energy efficiency of railway infrastructure. Infrastructure



monitoring systems and big data analysis techniques were developed to improve energy efficiency and define condition-based maintenance (CBM) criteria.



European project IN2SMART2

The management of rail sector assets needs to improve considerably to ensure their sustainability, which can be done through innovative technologies, new economic possibilities and legislative improvements. With this in mind, the EU-funded IN2SMART2 project within the framework of Shift2Rail has developed a multi-action plan called the Intelligent Asset Maintenance Pillar to deliver **innovative asset management**. The project team aims to achieve this by creating new and optimised strategies, tools, products and systems for holistic, prescriptive and risk-based asset management. By focusing primarily on the tactical and operational plane, the project will contribute to the increased efficiency of the railway sector.

CAF Turnkey & Engineering is playing a key role in the project by developing a sustainable tram depot in BIM.

FR8RAIL

European projects FR8RAIL-II, FR8RAIL-III and FR8RAIL-IV

The key aim of the <u>FR8RAIL</u> project proposal, launched within the framework of Shift2Rail, is to develop the functional requirements for **attractive and sustainable European rail** freight transport.

The objectives of FR8RAIL are a 10% reduction in the cost of freight transport measured in tonnes per km, a 20% reduction in time variations during freight transport, and the increased attractiveness of logistics chains by making all information on rail freight transport available to the information systems of the logistics chain.

CAF is playing a key role in the project, for example by developing a thermostable wheel design that helps to **reduce noise** in freight transport.



European project FR8HUB

The key aspect of the FR8HUB project, launched within the Shift2Rail framework, is the emphasis on increasing efficiency in the nodes, centres and terminals of the freight rail system and continuing with the development of the freight locomotives of the future. CAF Power & Automation is playing a key role in the project, for example by contributing to the on-board energy system of the locomotives.



European project LINX4RAIL

The aim of the <u>LINX4RAIL</u> project, launched within the framework of Shift2Rail, is to develop a common advanced functional rail system architecture for the sector supported by a conceptual data model (CDM). The project will also create a standard to ensure **sustainable interoperability** between systems.

CAF Signalling is playing a key role in the project.





European project TAURO

The <u>TAURO</u> project, launched within the framework of Shift2Rail, will shape the future of European rail transport by developing the **technologies to make autonomous rail transport** a reality. This will be achieved by working on state-of-the-art systems for environmental perception, remote operation, automatic monitoring and diagnostics, and easing the transition to these new autonomous control systems.

CAF is playing a key role as coordinator of the project.

In November 2021 the EU-Rail Partnership, successor to Shift2Rail, was established within the Horizon Europe programme (2020-2027). The partnership aims to accelerate the research and development of innovative technologies and operational solutions to lead the transformation of the rail sector, working towards the dual green and digital transition of Europe.



As with Shift2Rail, CAF is playing a key role as one of the founding members of the initiative.

CAF is also participating in another series of European and national projects focused on improving the sustainability of its products:





European project FCH2RAIL

The FCH JU, an agency of the European Commission engaged in promoting the development of hydrogen and fuel cells, has selected the <u>FCH2RAIL</u> project, for which CAF is the technical lead, to **develop a prototype railway powered by hydrogen**.

The main objective of the FCH2RAIL project is to design, prototype and standardise the next generation of hydrogen trains based on a new concept of dual-mode electric-hydrogen traction. These trains will be able to operate with the electricity provided by the catenary and, in non-electrified sections, with the energy obtained from the hydrogen cells and the hydrogen on board. The train also uses batteries, which will significantly reduce consumption.

Another key objective of the project is to collaborate in the definition of the regulatory framework to put this type of vehicle into service.



European project 5GRAIL

The global 5G standard for railway operational communications will be the future railway mobile communication system (FRMCS). This means that the European Railway Agency will need to update the interoperability technical specifications of the control-command and signalling system by the end of 2022. In order to meet this challenge, the EU-funded <u>5GRAIL</u> project aims to **develop and test prototypes of the FRMCS ecosystem**. The project will verify the first set of FRMCS specifications and standards, as well as potentially updating the FRMCS V1 specifications and identifying technical limitations related to application issues. CAF is playing a key role in the project.





European project UP2DATE

The computer systems of cars and trains contain mixed criticality cyber-physical systems (MCCPS) which, along with the wireless delivery of new software or data for their routine functions, need constant updates and repairs. Over-the-air software updates (OTASU) contain enhanced features and fix bugs and threats, but the update processes create security issues for user data, or are impractical. The aim of the EU-funded UP2DATE project is to develop a new security update model (SASE) for software in MCCPS systems. The consortium of knowledge generators (IKL, BSC, OFFIS) and technology integrators (IAV, TTA), as well as end users in the automotive and railway sectors (MM, CAF), will test two examples of this new architecture.

CAF Signalling is playing a key role in the project.

SELENE

European project SELENE

High-performance computing using off-the-shelf components offers an alternative path to increasing the computational capacity of critical security applications. Despite their potential in various fields, the use of these systems is limited due to the lack of certified and reliable hardware platforms. The EU-funded <u>SELENE</u> project aims to change this by creating a safety-critical cognitive computing platform (CCP) with self-aware and self-adaptive capabilities. SELENE's CCP uses artificial intelligence techniques to maximise the effectiveness of the critical safety system and adapt its behaviour in different fields such as automotive, space, avionics, robotics and factory automation.

CAF Signalling is playing a key role in the project.



European project ForZDM

The aim of ForZDM (European Integrated Zero Defect Manufacturing Solution for High Value Adding Multi-stage Manufacturing systems), funded under the H2020 programme, is to develop and demonstrate tools to support the rapid deployment of ZDM solutions in industry and design more competitive and robust multi-stage manufacturing systems. As a result, the production system will reduce overall energy consumption due to a more efficient system, while also reducing the scrap rate.

CAF Signalling is playing a key role in the project.



ASSURED project

<u>A research and innovation project</u> aimed at **boosting the electrification of urban commercial vehicles** and their integration with high-power fast-charging infrastructures, evaluating various infrastructures in different cities throughout Europe. The key objective of the project is for each of these solutions to be capable of charging different types of vehicles and supplying power to an entire fleet of buses.

Solaris is involved in the research on the stability, safety, reliability and standardisation of the electrical grid by contributing vehicle data.



European project TRUSTONOMY

The <u>TRUSTONOMY</u> project was launched under the Horizon 2020 Framework Programme. Its key objective is **to maximise the safety, trust and acceptance of autonomous vehicles**. Trustonomy investigates different relevant technologies and approaches, such as the driver condition monitoring system, HMI design, risk models and driver training methodologies, from the perspective of performance, ethics, acceptability and trust.

Solaris is playing a key role in the consortium as the partner responsible for testing the Trustonomy system on the test track. It is also helping to create test procedures and define the guides for integrating the system into the vehicle.





European project VIRTUAL-FCS

The general objective of the VIRTUAL-FCS project is to develop an open-source softwarehardware tool that can be adopted as a global standard for the design of hydrogen fuel cells for the transport sector. The platform will give the integrator confidence that the system will meet the required performance, reliability and durability requirements.

Solaris is contributing its experience in the field of hydrogen buses.



European project StasHH

This project is developing an open standard for hydrogen fuel cell modules in terms of size, interfaces and control and testing protocols, with the aim of promoting the use of hydrogen fuel cells in the heavy mobility sector when battery electrification is not feasible. Solaris is contributing its experience in the field of hydrogen buses.



Second Life ESS project

The Second Life ESS project in which Solaris is participating aims to create a prototype for an electrical energy storage system based on used bus batteries. The key goal is to use lithiumion cells whose parameters are no longer optimal for powering vehicles but can still serve as energy storage. The project is co-funded by the NCBiR (Polish National Centre for Research and Development).



Hybrid Beams project

The project focuses on a new concept of bus structure based on the addition of layers of carbon fibre and foam padding, used as local reinforcement of the entire structure. This makes the new lightweight structure more useful and effective for buses with added masses (electric, hydrogen and CNG buses). The key objective of the project, in which Solaris is participating, is to investigate the suitability of these hybrid joints in the construction of buses (hybrid beams and structural nodes). The ultimate goal is reduce vehicle weight, reduce energy demand, increase the stiffness of the structure against overturning, and maintain or increase the fatigue behaviour of the structural nodes. The project is co-funded by TA ČR Starfos (Czech National Centre for Research and Development).



ADAS project

Devised jointly by engineers at Solaris and Poznań University of Technology, the system will not only make it easier to perform simple and complex manoeuvres, such as driving forward, reversing and parking, but will also be of invaluable support when performing more precise movements, such as connecting the pantograph at the charging point, which can be particularly difficult in the case of articulated vehicles. The objective of the project is to **improve the safety of bus passengers and drivers** in urban traffic. It will also help operators to perform manoeuvres bus depots. The new system will also guarantee optimal energy consumption by vehicles.





CBTC-2020 project

Collaborative consortium of five companies, including CAF Signalling, for the development of a CBTC GoA2 system aimed at increasing the safety and sustainability of rail transport. This is a project within the CIEN Strategic Programme funded by the Centre for the Development of Industrial Technology (CDTI).



Innovation in processes

The CAF Group constantly works to optimise its processes to achieve the excellence required by its stakeholders. Two key initiatives developed for this purpose are the global transformation programmes and the lean manufacturing methodologies adopted by several Group companies.

In 2018 CAF launched a global transformation programme called MOVE within the vehicle activity with the aim of encouraging all areas to think about how to improve their efficiency in terms of cost, quality and time. This programme will continue in 2022 with an exclusive focus on improving competitiveness, ensuring continuous innovation in business processes. All MOVE initiatives are grouped along various workflows covering Operations, Quality and Contract Management, from the bidding phase to guarantees.

Examples of the type of process innovations introduced by MOVE during this period are listed below.

- Performance management of the engineering area, innovating the task management system and governance and reaching productivity improvements of up to 5%.
- Development of electronic equipment validation benches for URBOS platforms and other product lines with an improvement of up to 0.5% in project costs.
- Automation of wiring continuity ("ringing") and vehicle stiffness tests online, obtaining up to 0.2% cost reduction for a project.
- Standardisation of TCMS variables and alarms with a cost reduction of up to 0.1% in a project.
- Quality door reinforcement and project rework procedures with up to 0.5% savings for projects.

Cost reduction was not the only reason for the improvements implemented in the processes during this period. The following additional factors were also taken into account during the transformation: product quality, customer satisfaction, digitalisation of processes, improvement of technical capacity and technical specialisation, increase in both production capacity and engineering, and improvements in deadlines. The fact of having several workflows covering the entire activity was what made it possible to include all these factors, which are essential for process innovation.

Meanwhile, the lean manufacturing concept applied in the CAF Group's production facilities focused on the layout of those facilities and adaptation of the manufacturing processes to the lean manufacturing methodology. Lean manufacturing is a management model focused on minimising losses in manufacturing systems while maximising value creation for the end customer. It therefore uses the minimum amount of resources, i.e. only the ones strictly necessary for growth. The main objectives for applying this methodology were to reduce manufacturing costs, improve product quality, reduce delivery times, increase manufacturing capacity, improve working conditions (safety and ergonomics), reduce the emission of harmful substances (VOC), and reduce environmental impact by reducing waste. The use of this methodology has led to changes in multiple production processes and the introduction of new generation solutions which have made it possible to improve and reduce the cost of these processes.

CAF has also automated several activities in its production process, most notable of which is the automation carried out in the manufacturing process of railway axles, leading to the implementation of the following stations:

- Automatic station for axle forging.
- Station for the laser geometric measurement of axle forging performs.
- Cold rolling station for axles.

Digitalisation

The development and growth of CAF Group in recent years has led to a digital transformation in terms of processes, technology and management aimed at improving efficiency, robustness and flexibility, therefore laying the foundations for meeting the challenges defined in the strategic plan for the different areas and activities of the Group.

As part of the digital transformation currently underway in terms of product, production and management, the adoption of a new ERP is enabling the transformation of all management tools.





The implementation of a new resource planning system or ERP will facilitate global, corporate, integrated, flexible and evolving management. This digital transformation supports other transformation initiatives that are being carried out at CAF and is the technological benchmark for accommodating new needs.

The implementation of the new ERP will be key to the development of existing services, processes and communications, as well as integrated relationships with digital continuity between the different functions and activities of the Group. It will also deliver greater agility and flexibility in the monitoring and management of the CAF Group's end-to-end projects. The implementation of the new ERP will involve changes from the point of view of the integration and standardisation of many business processes, improving information management and the centralised real-time control of the entire budget of an end-to-end project.

This change will also improve the harmonisation, standardisation and visibility of all activities related to supplier management, for both direct and indirect purchases, with the consequent optimisation of costs in this area.

Another far-reaching implication, but which due to its complexity will be gradually rolled out over the course of several years, is the digital continuity between design tools (PLM) and operations management tools (ERP), with all the processes that carried out in that environment (purchasing, quality, manufacturing and testing).

The new system should enable us to achieve solid data governance, resulting in both a unified coding of materials and suppliers (single data) as well as more accurate and reliable analytical reports in the new business intelligence tool.

The ERP adopted, a leading tool in the market, offers the possibility of incorporating the best practices of leading companies as well as permitting the development of a global map of applications with total connectivity and integration.

The implementation project for the new ERP, called Ziaboga, was launched in 2020 with the selection and signing of the contract with the ERP supplier, continuing in 2021 with the correction and exploration phases. In the correction phase, the processes and sub-processes to be implemented in the tool were reviewed and completed, and during the exploration phase work commenced on the detailed design of the ERP based on its functional specification, including aspects related to the configuration and the user experience. All processes will be developed and tested in 2022, and the tool should be operational in 2023.

In addition to the adoption of different computer programs to digitalise and automate multiple Group processes, the CAF Group launched the following digitalisation measures to improve the Company's processes:

- Virtual validation and approval processes to limit the dependence on physical tests to test, approve and certify different properties of the products supplied by the Group.
- Systems and tools to digitalise manufacturing, quality and maintenance documentation.
- Developments aimed at digital continuity between different IT systems.
- Graphical programming languages to simplify code generation activities.

Open innovation

For more than a decade, CAF has been collaborating with various suppliers, business partners, technology companies and research centres to accelerate the Group's innovation capabilities. European and national R&D funding programmes, such as Shift2Rail and EU-Rail mentioned above, also value and promote this type of collaboration.

As an example of the multiple collaborations with research centres, in recent decades CAF has been working closely with the Ikerlan Technology Centre (www.ikerlan.es). The relationship began in 2006 with the development of CAF's own traction inverters. Ikerlan's contribution has covered the development of traction systems for all catenary voltages, different topologies, cooling technologies, control strategies and semiconductors. Ikerlan has also participated in the development of CAF's on-board energy storage system (OESS) and its evolution in recent years.





However, in addition to the field of electric traction, the collaboration with Ikerlan has covered activities related to signalling and railway infrastructure.

CAF has set up several subsidiaries to market the products developed after several years of R&D. The earlier examples were Traintic (2002) and Trainelec (2007). Traintic and Trainelec, now CAF Power & Automation (www.cafpower.com), were created to supply traction equipment and train control and monitoring systems (TCMS) developed by CAF's R&D Department. These CAF Group subsidiaries have since improved and increased their range of products, and today they are benchmarks in their sector, again thanks to significant investments in innovation.

The most recent example of a subsidiary created by CAF is CAF Digital Services (www.cafdigitalservices.com). Founded in 2020, the company markets LeadMind, CAF's data-based digital platform. This product was the result of several years of R&D projects for the digitalisation of trains (Digital Train). The Digital Train projects were focused on data acquisition, data management (big data, data transmission and storage) and data analysis.

The CAF Group's collaborations also extend to the startup ecosystem. In 2015 CAF launched CAF Ventures as a corporate investment initiative, and in 2020 it launched the Venture Client CAF Startup Station (www.cafstartupstation.com).

CAF Startup Station is designed to partner with top-tier startups working on relevant and innovative solutions for the rail and bus sectors. The key objective is to build and consolidate customer-supplier relationships between the different startups and the CAF Group.

CAF Startup Station follows the Venture Client model, which focuses on achieving a real impact on the business. This model allows the Group to acquire and test the startup's solutions through a pilot project. As a result of the success cases, a long-term customer-supplier relationship is established with the startups, which could ultimately lead to an eventual purchase. A CAF Startup Station success story is to implement software for the management and reporting of non-financial information in an agile and accurate way by collaborating with a local startup.

The CAF Group also collaborates through technological licences, both by giving access to developments carried out by the Company to other companies (e.g. the licensing of interlocking technology for TEXMACO, India), and by adopting development licences from other companies to incorporate them into its own processes and products, such as Straton's Graphical Programming Environment. These collaborations permit faster product development and commercialisation with proven solutions and proven reliability levels.







3.4 Responsible and sustainable supply chain

[102-9, 102-12, 102-17, MA 204, 204-1, MA 308, 308-2, MA 414, 414-2]

The sustainable management of CAF Group's supply chain covers environmental, social and governance aspects. The Group monitors sustainability risks to avoid negative impacts derived from the supply chain and encourages suppliers to comply with all the legal requirements of the sector and country in which they operate and to incorporate sustainability into all their operations.

This management approach is based on the Corporate Purchasing Policy, the Environmental Policy, the Code of Conduct for Suppliers, and the General Purchasing Conditions, all of which incorporate the principles of the United Nations Global Compact on Human Rights, the Environment and the Fight Against Corruption and provide guidance for the organisation and its suppliers.

In 2021 the CAF Group spent approximately 2,000 million euros on nearly 8,000 Tier-1 suppliers (i.e. suppliers that deal directly with and invoice the CAF Group directly) located in more than 60 countries, although most of the suppliers are located in the European Union.

Most of the products and services provided by CAF's suppliers have a predominantly technological component, while the labour component is concentrated in subcontractors, maintenance service providers and civil works.

The following risks relating to social, ethical and environmental matters have been identified in this area: (i) violation by suppliers of business ethics; (ii) breach by supplier of laws and regulations; (iii) disregard for the protection of Human Rights; and (iv) involvement in acts of corruption (bribery).

The impacts arising from these risks could result in loss of suppliers and penalties/breaches of contract with customers and damage to the image or reputation of the CAF brand. These impacts have a direct short-term effect; however, they may extend to the medium term due to the search for replacement suppliers.

These risks are covered by the corporate risk control and management system described in Chapter 2 which includes a series of activities aimed exclusively at managing such risks.

Meanwhile, sustainability management in the supply chain has provided the following opportunities: (i) participation in the Railsponsible sector initiative, where the main operators and manufacturers in the sector collaborate to develop sustainable practices and share best practices throughout the value chain of the railway industry; and (ii) continuous improvement of suppliers in matters of sustainability also improves their resilience and competitiveness.

As reflected in the materiality analysis updated in 2021, the CAF Group is aware of the severity of the potential economic and reputational impacts of these risks. To mitigate them, the Sustainability Committee and the Corporate Purchasing Committee have established the strategy described below

RAILSPONSIBLE

Supply chain strategy and objectives

The CAF Group is committed to promoting and supervising sustainability in its supply chain. The Sustainability Committee has established the following objectives for the Responsible Purchasing Programme in 2022:

- More than 90% of the suppliers identified in the risk map as risk suppliers must have been
 evaluated or audited.
- Spending on suppliers assessed as medium or high risk must be less than 1.8% of total spending.

In 2021 the Corporate Purchasing Committee continued to implement the Purchasing Policy in the Group's main activities. In 2022 the main activities will transfer to their respective processes the requirements for due diligence and supervision of the sustainability of the supply chain established by the Purchasing Policy.



The Sustainability Plan of the Purchasing Committee for 2022 includes the implementation of a supplier registration and qualification process that covers due diligence in matters of risk and sustainability, as well as the extension of the Responsible Purchasing Programme, operational in the rolling stock activity since 2018, to other Group activities. The Solaris and Comprehensive Solutions and Systems activities will implement their own programme during the course of 2022. The company CAF Power and Automation laid the foundations for its own programme in 2021, taking advantage of the collaboration in the area supervised by the Purchasing Committee.

Communication with suppliers

CAF is aware that good communication and sharing information between the Company and its suppliers are key to maintaining efficient processes and long-term business relationships, and it has opted to ensure this two-way dialogue through supplier satisfaction surveys. Although the survey results show a notable level of satisfaction in 2022 the Group will analyse and address the identified improvement opportunities.

Additionally, all suppliers have a specific separate communication channel for raising any questions regarding the general Code of Conduct and the Supplier Code of Conduct, procurement@caf.net, as well as another channel to report to the CAF Compliance Committee any current or potential conflict of interest or breaches of the principles of business ethics by CAF professionals: whistleblowerchannel.suppliers@caf.net. In 2021 no conflicts of interest or breaches of the principles of business ethics were received through this reporting channel.

Supplier Code of Conduct

The CAF Group requires all suppliers to comply with the ethical principles set out in the CAF Code of Conduct published on the corporate website, including social, ethical and environmental commitments¹⁵.

In addition, the commitments to comply with the general principles of the Code of Conduct, working conditions, health and safety, the environment, commercial ethics and confidentiality are implemented in the Corporate Suppliers Code of Conduct available on the corporate website and via the usual means of internal communication. The Supplier Code of Conduct requires CAF suppliers to transfer the same sustainability standards to their own supply chain.

CAF reserves the right to verify compliance by its direct suppliers. This verification may be through assessments conducted by ESG rating agencies, self-assessment questionnaires, or audits at supplier facilities. If a supplier's behaviour does not comply with the principles of the general Code of Conduct or this Supplier Code of Conduct, either in its activity with CAF or in the market with third parties, CAF is entitled to take the appropriate measures and may refuse to collaborate with the supplier in the future, or even terminate the current relationship depending on the circumstances.

In 2021 work continued on the implementation of the requirement that all suppliers in the process of qualifying for the Group's various activities must accept this Code.

The CAF Group's performance in terms of sustainability in the supply chain is monitored annually and has been recognised by the main ESG rating and certification agencies. Certifications in this area are available in the sustainability section of the Group's corporate website.

Sustainability in supplier management

The supplier qualification processes guarantee that our suppliers contractually commit to the Supplier Code of Conduct and incorporate sustainability checks of the following aspects:

 $^{^{13}}$ This requirement applies to 81% of purchases made at Spanish and international subsidiaries in relation to the main lines of business in 2021 (Rolling Stock, Buses, Railway Services, Components, Signalling, Power and Traction Equipment, and Engineering).



- Sustainability, Environment and Occupational Health and Safety management certifications, among others¹⁶
- Product Quality Management related to IRIS certification¹⁷
- Compliance with the CAF Code of Conduct
- Compliance with the Sustainability Policy

In 2021 a specific questionnaire on sustainability was incorporated into the mandatory quality audits for approval as a supplier of railway equipment and material for the railway vehicles and buses activity. Based on this initiative, aspects of sustainability were checked in 41 on-site audits.

Meanwhile, quality inspections at origin make it possible to identify any deviations from the principles of the Supplier Code of Conduct.

Supply chain monitoring methodology

In the monitoring of sustainability criteria in the supply chain, the evaluation effort prioritises those that represent the greatest environmental, social and ethical risks, whether due to the potential environmental impact of the product or because they are located in countries with a higher level of exposure to such risks.

In 2021 the railway vehicles activity extended its Responsible Purchasing Programme, which already supervised suppliers of railway equipment and material, to the purchase of indirect services and products.

Based on these criteria, the evaluation effort is focused on 427 target suppliers out of a total of approximately 10,000 suppliers.

The evaluations are carried out by Ecovadis, the world leader in this field. Ecovadis adapts the evaluation questionnaire to each supplier based on the locations in which it operates, its sector and its size to evaluate 21 aspects of sustainability aligned with the most demanding international norms, regulations and standards, including those of the Global Reporting Initiative (GRI), the International Labour Organisation (ILO), the UN Global Compact and ISO 26000. Suppliers' responses are evaluated by specialised analysts who check whether the documentary evidence is consistent, recent and evidences a dynamic review of the policies, actions and results in the different subjects. This analysis results in a general rating with a maximum score of 100 points, which represents excellent sustainability management.

If the result of an evaluation does not meet the requirements established by CAF (a general score of 45 out of 100 in sustainability management), the supplier is required to implement an action plan to improve the weaknesses identified. If the supplier does not raise its assessment to acceptable levels or does not show a commitment to improve, it is audited by experts in the field.











Results of the responsible purchasing programme

¹⁴ SA8000 Social Responsibility Certification, ISO 14001 Environmental Management System Certification, OSHAS 18001 Occupational Health and Safety Management System Certification, ISO 22301 Business Continuity Management Systems Certification, etc.

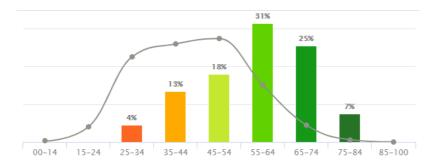
¹⁵ Risk analyses, quality certificates and supplier management are evaluated, among others.



At the end of 2021, 85% of the prioritised suppliers (67 business groups) had been assessed in terms of their sustainability management, i.e. their environmental, social and governance management, which represents ¹⁸56% of the expenditure in this activity.

The assessed suppliers have an average overall rating of 58 out of 100, representing a medium-high level of sustainability management, which is 14 percentage points higher than the average of all suppliers assessed by Ecovadis worldwide (44/100). In addition, 61% of CAF suppliers reassessed in the last year improved their rating.

The following graph shows the distribution of the overall rating of the suppliers assessed by the Vehicle activity in the columns and the grey line shows the distribution of the overall rating of all companies assessed by Ecovadis:



		2021	2020	2019
General Sustainability	Of suppliers of CAF's Vehicles activity	58/100	56/100	53/100
indicato ^{r19}	Of all suppliers evaluated by Ecovadis at worldwide level	44/100	43/100	43/100
Change in the	Improved	61%	65%	50%
Sustainability indicator of CAF's suppliers	Unchanged	16%	19%	20%

As a result of these assessments it has also been identified that 4% of the Group's total purchases are made from suppliers with average or lower sustainability management and an improvement plan has been agreed with all of them. Furthermore, no relevant negative impacts have been identified in the supply chain, so no sustainability audits have been required in 2021. In 2020, three suppliers were audited and during this year have shown an improvement in their assessments so that all of them have low risk assessments.

In addition, during 2021 both Solaris and CAF Power & Automation have developed their prioritisation criteria for the extension of the Responsible Sourcing Programme in their supply chains.

¹⁸ Comprising a total of 350 companies.

¹⁹ Assessment scale: 0 – 25: Low; 25-45: Medium/low; 45-65: Medium/high; 65-100: High



The following table summarises the results of the 2021 supplier assessment campaign:

	2021	2020	2019
Number of business groups assessed in terms of their sustainability/ESG management	67	46	39
Coverage of sustainability assessments on the amount of purchases of the Vehicle activity	56%	-	-
Purchases from high or medium risk suppliers: Total Group volume of expenditure on suppliers with a medium or lower sustainability management rating	4%	2%	-
The percentage of suppliers with an average or lower management evaluation with whom improvements have been agreed as a result of an evaluation.	100%	100%	-
Number of suppliers identified as suppliers with significant negative environmental, social or governance impacts	0	0	0

Development of local suppliers

The CAF Group is committed to developing supply chains in the countries where it carries out its most significant operations.

For example, in 2021 local suppliers accounted for 61% of the Group's spending in countries with significant operations²⁰ (in 2020, 65%). CAF therefore not only guarantees supplies and maintains relations with the community, but helps to promote a stable local economy.

The CAF Group is committed to managing the relationship with strategic suppliers to improve technical training, quality and the integration of the business processes of both organisations.

The Vehicles activity has an ongoing programme to develop the small and medium-sized local suppliers with whom it works by adapting their processes and capacities to the growth strategy for this line of business, and also to improve delivery performance, quality and profitability. In 2021 the programme focused on suppliers of painting processes.

In addition, the Railway Vehicles and Services activities continued the extended industry and value chain organisation project begun in 2020 to improve the integration and synchronisation of the logistics processes shared with their suppliers through the development of electronic data exchange channels. This has led to greater competitiveness and resilience of the entire value chain. In 2021 eight suppliers benefited from this initiative and CAF is committed to significantly extending its use in 2022. The initiative was supported by the Etorkizuna Eraikiz programme of the Gipuzkoa Provincial Council and conducted in collaboration with the Igarle technology consultancy.

²⁰ Including the data relating to expenditure made at the Group's significant establishments, which represent 90% of CAF's workforce. A supplier is considered local when it is located in the same country as the significant activity that procures its services.

THE EXCELLENCE OF OUR TEAM

"CAF is committed to promoting the professional development of its employees and to using the necessary means to eliminate or reduce occupational risk by promoting a culture of prevention among all the people who work at CAF. Additionally, CAF is committed to respecting diversity, the right to equal treatment, and equal opportunities in access to work, training, promotion, and working conditions, as well as the integration of people with disabilities."

CAF Sustainability Policy 17 December 2020

- Talent development
- 4.2 Diversity and equal opportunities
- A Respect for Human Rights
- Occupational health and safety in the workplace



4.1 Talent development

[102-7, 102-8, 102-41, MA 401, 401-1, MA 402, MA 404, 404-1, 404-3]

The people who make up the CAF Group are key to developing a sustainable project, as reflected in the Sustainability Policy and Code of Conduct.

These commitments are rolled out as part of the Corporate People Management Process, which defines a proprietary standard common to all the Group companies. The standard's comprehensive nature endows it with a broad scope, from ensuring organisational adequacy, through hiring and internal mobility, and the assessment and qualification of its professionals, to their training and development. It also includes policies on remuneration and labour relations.

The main activities in 2021 were the definition and deployment of the initiatives included in the corporate people plan with the aim of improving talent management in all Group activities and on every work front: from the promotion of values, progress in measuring organisational, improvements in talent recruitment and development activities, and the deployment of commitments regarding health and safety in the workplace.

In 2021 special attention was also paid to improving organisational health in the Group's different activities. Significant efforts were invested in the implementation of the action plans defined for this purpose. As a result of these plans and despite being conditioned by the impact of the health crisis and the implementation of measures to improve competitiveness, the organisational health index was positive compared to previous years. Surveys were rolled out in all the main activities, reaching 85% of the Group's workforce. Looking ahead to future years, the Group anticipates further improvement in this field as a result of the deployment of the improvement plans already defined and the monitoring system implemented. The generation of a shared culture within the Group is a cornerstone of these initiatives.

In this area, the following risks relating to both occupational risk prevention and adequate professional development of employees have been identified: (i) staff turnover; (ii) insufficient training and professional development; (iii) lack of diversity and equal opportunities; (iv) accidents and the effects on health.

The impacts arising from these risks may result in reduced employee productivity, impairment of employee health and motivation, and fines relating to employee occupational safety. Since these risks and their impacts materialise gradually over time, this will occur in the medium term.

The aforementioned policies, code of conduct and procedure constitute the main corporate principles, procedures and controls required in order to address matters relating to personnel.

The corporate risk control and management system covers the risks described above and provides a series of activities aimed exclusively at managing them. This process meets the risk and opportunity analysis of the frame of reference.

Talent attraction

In 2021 the Group's average workforce totalled 13,113, and at 31 December 2021 the workforce was 13,284 people. ²¹ The average workforce of the CAF Group therefore remains stable. At yearend the workforce had increased by 227 people, adapting to the Group's needs in its different lines of business and geographical areas. This increase is also partially owing to the integration derived from the labour reform that affected the activities carried out in Mexico. Provided below there is a breakdown of employees by the following diversity criteria: gender, age, professional group and country.

 $^{^{21}}$ The data were obtained from the information systems of each company, and employees involved in furloughtype arrangements on a full working day and full year basis were included in the calculation since the impact thereof was not generally considered to be significant. In order to perform the activities that the company considers it is necessary for outsourced personnel to carry out at its facilities, CAF enters into service contracts, which define the type of activity to be performed. CAF supervises the outsourcing activities performed and does not record statistics in relation to outsourced personnel since this is not considered to be significant.



CAF Group headcount (At year-end)

	(At year end)							
	20)21	2020)	201	19		
	Number	%	Number	%	Number	%		
By gender								
Male	11,235	85%	11,080	85%	11,263	85%		
Female	2,049	15%	1,977	15%	1,916	15%		
By age								
Under 30 years of age	1,746	13%	1,785	14%	1,993	15%		
Between 30 and 50 years of age	9,219	70%	9,050	69%	9,139	69%		
Over 50 years of age	2,319	17%	2,222	17%	2,047	16%		
By professional group								
Employees	6,794	51%	6,386	49%	6,209	47%		
Operators	6,490	49%	6,671	51%	6,970	53%		
By country								
Europe	11,699	88%	11,460	88%	11,522	88%		
Spain	6,572	49%	6,483	50%	6,602	50%		
Poland	2,641	20%	2,451	19%	2,406	18%		
Sweden	1,015	8%	996	8%	1,013	8%		
United Kingdom	784	6%	672	5%	662	5%		
Rest of Europe	687	5%	858	7%	839	7%		
America	1,113	9%	1,157	9%	1,247	9%		
Mexico	504	4%	423	3%	421	3%		
Brazil	220	2%	250	2%	294	2%		
US	203	2%	301	2%	325	2%		
Rest of America	186	1%	183	1%	207	2%		
Rest of the world	472	3%	440	3%	410	3%		
Total								
	13,284		13,057		13,179			

At CAF, talent management is a key factor in the organisation's success. The attraction, development and retention of talent are therefore critical phases for the Company. As a global company, CAF has a specific appointments activity, included in the people management process, which defines the common corporate framework for appointments and internal mobility made up of a first phase consisting of approval of the appointments plan, a selection process that can be both internal and external, recruitment and, lastly, the onboarding plan. This process guarantees equal opportunities as regards access.

CAF is currently carrying out a series of activities to provide adequate resources to the different activities in the different geographical areas, of which the main ones are: presence at national and international job fairs, open days, and the publication of vacancies on various employment platforms, social media and the corporate portal.



During 2021, 1,701 recruitment processes were carried out in the Group's different activities. It should be noted that growth has been mainly in Europe in absolute terms and the highest relative growth has been seen in the Americas and Rest of the World. The details of this process are shown below:

New hires

		2021
	Number	Rate ²²
By gender		
Male	1,412	13%
Female	289	14%
By age		
Under 30 years of age	627	36%
Between 30 and 50 years of age	934	10%
Over 50 years of age	140	6%
By region		
Europe	1,155	10%
America	439	39%
Rest of the world	107	23%
Total		
	1,701	13%

Non-voluntary departures account for 2% of the total workforce (in 2020 and 2019 they accounted for 2.5%). In relative terms, the rate of non-voluntary departures is the same for both men and women, the highest rate is concentrated in the over-50 age group and the Americas is the region with the highest number of non-voluntary departures as a proportion of the active workforce at year-end.

Non-voluntary departures

	2021		
	Number	Rate ²³	
By gender			
Male	211	2%	
Female	41	2%	
By age			
Under 30 years of age	39	2%	
Between 30 and 50 years of age	117	1%	
Over 50 years of age	96	4%	
By professional group			
Employees	132	2%	
Worker	120	2%	
Total			
	252	2%	

77

²² New hires/workforce at the end of the period.

 $^{^{\}rm 23}\,\mbox{Non-voluntary terminations/employees}$ at the end of the period.



Quality employment

CAF is committed to quality, stable employment. Employee experience and knowledge constitute one of the cornerstones of CAF's competitive position in all its current activities. The percentage of permanent staff at the end of the period in the CAF Group was 91%, representing a stable trend compared to 2020 (92%). For women, the percentage is 90%, the same as in 2020 (90%). Similarly, the percentage of the permanent workforce according to professional category (employees²⁴ and workers) exceeds 91%, again remaining stable with respect to the previous year (in 2020, 92%). These figures demonstrate that permanent employment with the Group has remained stable in recent years²⁵.

Workforce by type of contract (At year-end)

	2021				2020			2019				
	Perma	nent	Temp	orary	Perma	nent	Temp	orary	Permai	nent	Temp	orary
	No.	%	No.	%	No.	%	No.	%	No.	%	No.	%
By gender												
Male	10,316	92%	919	8%	10,291	93%	789	7%	10,077	89%	1,186	11%
Female	1,836	90%	213	10%	1,783	90%	194	10%	1,663	87%	253	13%
By age												
Under 30 years of age	1,284	74%	462	26%	1,366	77%	419	23%	1,422	71%	571	29%
Between 30 and 50 years of age	8,631	94%	588	6%	8,560	95%	490	5%	8,344	91%	795	9%
Over 50 years of age	2,237	96%	82	4%	2,148	97%	74	3%	1,974	96%	73	4%
By professional gro	oup											
Employees	6,219	92%	575	8%	5,850	92%	536	8%	5,587	90%	622	10%
Operators	5,933	91%	557	9%	6,224	93%	447	7%	6,153	88%	817	12%
By region												
Europe	10,950	94%	749	6%	10,601	93%	859	7%	10,188	88%	1,334	12%
America	826	74%	287	26%	1,127	97%	30	3%	1,206	97%	41	3%
Rest of the world	376	80%	96	20%	346	79%	94	21%	346	84%	64	16%
Total												
	12,152	91%	1,132	9%	12,074	92%	983	8%	11,740	89%	1,439	11%

78

 $^{^{24}}$ The Professional Group of Employees includes University Graduates, Middle Management and Administrative Staff.

²⁵ The annual average number of part-time contracts is not broken down by gender, age and professional classification, as they do not represent a significant proportion of the Group's workforce with a representation of less than 1%.



79

Workforce by type of contract (Average workforce)

		2021				2020			2019 ²⁶			
	Perma	nent	Temp	orary	Perma	nent	Tempo	orary	Perma	nent	Temp	orary
	No.	%	No.	%	No.	%	No.	%	No.	%	No.	%
By gender	•											
Male	10,278	93%	824	7%	10,183	91%	957	9%	9,498	89%	1,157	11%
Female	1,813	90%	198	10%	1,724	89%	218	11%	1,586	87%	243	13%
By age												
Under 30 years of	1,187	75%	406	25%	1,272	73%	466	27%	1,233	70%	529	30%
age												
Between 30 and	8,616	94%	534	6%	8,442	93%	634	7%	8,103	91%	782	9%
50 years of age												
Over 50 years of age	2,288	97%	82	3%	2,193	97%	75	3%	1,748	95%	89	5%
By professional grou	ıp											
Employees	6,065	96%	548	4%	5,716	91%	578	9%	5,329	90%	579	10%
Operators	6,026	96%	474	4%	6,191	91%	597	9%	5,755	88%	821	12%
By region												
Europe	10,742	94%	745	6%	10,434	91%	1050	9%	9,461	88%	1,293	12%
America	964	84%	181	16%	1,141	97%	35	3%	1,271	96%	49	4%
Rest of the world	385	80%	96	20%	332	79%	90	21%	352	86%	58	14%
Total												
	12,091	92%	1,022	8%	11,907	91%	1,175	9%	11,084	89%	1,400	11%

The generation of quality employment also implies the need to organise work in accordance with the labour legislation of each country and the applicable collective bargaining agreements. Each Group company therefore determines matters relating among other things to working hours, rest periods, work calendars, holidays, special leave and leave of absence, as well as social welfare benefits in accordance with market practices, such as contributions to pension funds and medical insurance. This is included in the defined labour relations policy applicable to the Group. Also, each company establishes measures aimed at facilitating the work-life balance, certain of which relate to the regulation of working hours, which are generally monitored by means of the clock-on/clock-off register.

A significant development in 2021 was the regulation of remote work in some of the most relevant legal entities. This new regulation allows for certain activities to be carried out from home, on a voluntary basis and to a greater or lesser degree depending on the situation, mainly related to work-life balance. It also includes measures concerning the right to digital disconnection.

The training and evaluation process as a cornerstone of professional development

The training process is a cornerstone of the training activities and this is evident both in the parent company and in all the national subsidiaries linked to its main activities.

In order to ensure that the training plan is efficient and effective, three main blocks of activity have been defined within the process, which are monitored regularly using a series of indicators. The initial phase consists of carrying out a training needs assessment, integrating both the vertical perspective of each function, as well as the horizontal perspective in cross-cutting training subjects (for example: occupational health and safety, quality, product safety, regulatory compliance, etc.). Once this training plan has been approved and announced, it can begin to be implemented and assessed on three levels (satisfaction, effectiveness and annual review) so that it can be brought further into line with the activity's priorities and rendered more effective.

 $^{^{\}rm 26}$ Data recalculated on the basis of the methodology applied in 2020 and 2021.



This process has been systematically reviewed over the years under a dynamic of continuous improvement, integrated into process management in some cases and always in response to the activity's needs.

In 2021, further progress has been made in the deployment of a more flexible learning model by combining different formats. The development of content on the "CAF E-learning" platform, launched in 2020, has been promoted. During 2021, face-to-face training coexisted with virtual training, complying with the health measures required at any given time as a result of the health crisis. Asynchronous access to training content has also been made possible.

At Group level, more than 210,000 training hours were received²⁷, with each person having received an average of 18 hours of training, five more than in the previous year. In terms of gender, women have received four hours more training than men. The average number of training hours for employees has been higher on average, receiving 22 hours of training, eight hours more on average than workers.

		2021	2020	2019
	Total	Average hours	Average hours per	Average hours per
	hours	per person	person	person
By gender				
Male	171,848	17	-	-
Female	38,934	22	-	-
By professional group				
Employee	125,547	22	14	15
Worker	85,235	14	12	19
Total				
	210,782	18	13	17

Similarly, the results of satisfaction and the effectiveness of all training actions exceed the objectives set for the 2021 period, standing at 8.77 and 8.67 points, respectively²⁸.

Integrated in the same process is the performance evaluation as one of the elements that stimulate the development of the people in the organisation. Eighty-five percent of people from both the parent company and all national and international companies²⁹ have received an evaluation, following the defined systematic approach. The distribution of assessed workers according to gender and occupational groups, 79% of women have received an assessment and 86% of men. In addition, 88% of the workers have been assessed by 2021, as well as 83% of the employees.

The corporate people management process defines a model for assessing both general and technical competencies associated with each person's position. In addition, university graduates and middle management are included in an evaluation system through which individual objectives are set for them. Throughout 2021, evaluation processes have been launched in all of the Group's main activities and will continue to be rolled out in the following period. The evaluation processes launched have been adapted to the needs of the different activities and groups.

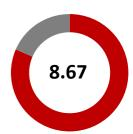
It highlights the new evaluation process deployed in the activity linked to railway rolling stock. The new model aims to align all people with the values by deploying specific behaviours according to the type of responsibility in the organisation. It also aims to clarify what is expected of people and what their contribution to the objectives is.

In this chapter and in different Group activities during 2021, actions have been undertaken to promote leadership for people and project or programme managers. The programmes aim to clarify the role as a leader and improve communication or team management, among others. In addition, development tools such as coaching and mentoring are incorporated.

Training Satisfaction



Training Effectiveness



²⁷ Data representative of 92% of the CAF Group workforce.

²⁸ Data relating to those sites where the system of evaluation of the training received is implemented.

 $^{^{29}}$ Data relating to those sites where the performance appraisal system is in place.



In addition, as in the previous period, various training actions were carried out this year to align the people management systems required by the Group's activities in the transformation programmes being undertaken and in the integration processes underway.

Internal mobility as a development tool

In addition to providing flexibility to respond to the needs of ongoing projects, internal mobility is regarded as a fundamental tool for the development of employees during their working lives. Mobility is facilitated through training programmes included in the training plans as well as through ad-hoc training activities designed to provide people with the skills they need to take on new responsibilities. All the main activities of the CAF Group include internal mobility processes.

A variety of exercises have been carried out with a medium-term perspective to identify talent with potential, and they will continue this year with the aim of ensuring that the Group has people equipped to meet the challenges of the different activities.

The main activities in 2021 were the publication of internal vacancies in some of the Group's main activities and the definition of career plans related to the evaluation processes. In this area, as well as defining and deploying development plans, an initiative was launched to define career plans with a medium-term vision as specified in some of the potential itineraries: leadership of people and projects/programmes, functional versatility and technical specialisation.

Social dialogue

With respect to the organisation of social dialogue, we should mention the permanent communication between employees, their representatives and the Company with a view to discovering their interests and expectations and reaching agreements that benefit all parties. The procedures for informing and consulting employees and negotiating vary across the Group, which provides greater flexibility to use the most appropriate routes based on the traditions and customs in each region and legal jurisdiction.

All the employees of the Parent Company and the Spanish subsidiaries of all the Group's business lines are covered by industry-specific or company-specific collective agreements, which together are generally applicable to all employees. At the international level, collective bargaining on different issues (pay, working time and working hours) is also noteworthy in different geographies. Eighty-nine percent of the CAF Group's workforce is subject to collective bargaining or regulations. Meanwhile, the Group's workforce under a collective bargaining agreement stands at 70% with the breakdown by region as shown below.

Percentage of employees covered by collective bargaining agreements by country

Europe		73%	
	Spain		100%
	Sweden		100%
	United Kingdom		32%
	Rest of Europe ³⁰		19%
America		41%	
	Brazil		100%
	Mexico		80%
	Rest of America		29%
Rest of the world		14%	

81

³⁰ Significant countries by headcount such as Poland and the United States are not covered by collective agreements and are included under the respective headings Rest of Europe and Rest of America.



Additionally, various initiatives were carried out in 2021 to promote extended, systematic and agile internal communication in line with current customs.

In 2021 work commenced on the definition of a manual for the development of the General Communication Policy approved in 2020. This manual will include the internal communication guidelines revised in 2021. Applicable to all CAF Group companies and activities, these general internal communication guidelines aim to ensure consistency in matters of internal communication, guaranteeing that everyone has access to relevant up-to-date information and that fluid and constant interactions take place, both face-to-face and indirectly, at all levels of the organisation.

Additionally in 2021, internal communication plans were deployed at different levels in conjunction with e-learning activities and the implementation of collaborative tools.

Furthermore, with the aim of facilitating channels and ways for fluid interaction to take place and ensure that each person in the organisation has constantly updated information, in 2021 the Group continued to make intensive use of the corporate internal communication application available to all CAF employees, providing remote access to relevant information at all times. As a supplement to this dynamic tool, in 2021 the Group launched a fortnightly news bulletin sent to all employees.

As in 2020, direct communication activities continued to be promoted both in virtual and face-to-face format. Employees' perceptions of communication matters are systematically collected.





4.2 Diversity and equal opportunities

[MA 202, 202-1, MA 405, 405-1, MA 406]

Equal opportunities

One of the cornerstones of CAF's commitment to people, as indicated in CAF's Code of Conduct, Sustainability Policy and Diversity and Director Selection Policy, is respect for diversity and the right of men and women to equal treatment and opportunities. To this end, the Group actively rejects any direct or indirect discrimination, especially gender discrimination, defends and actively applies the principle of equality between men and women in the workplace, and is making progress in introducing measures to favour the work-life balance.

The CAF, S.A. collective bargaining agreement (for the Beasain, Irún and Madrid centres) seeks to promote the access of women to employment and the effective implementation of the principle of equal treatment and non-discrimination in working conditions between men and women.

Recruitment and selection processes guarantee the same access opportunities, upholding non-discriminatory principles through recruitment drives open to everyone, the use of objective selection requirements and without taking into account situations not related to the job. In 2021 women represented 17% of new hires to the CAF Group, raising the overall presence of women in the Group's workforce to 15%.

Likewise, equal access to training is guaranteed for men and women in order to promote career development and adaptability to job requirements, thus improving internal employability.

The Group is committed to promoting equal opportunities through internal policies and strategies, and to ensuring that employees have the same opportunities to develop their potential. Consequently, it adopts the appropriate measures and decisions in response to any action that might constitute or cause gender discrimination.

In order maintain comprehensive control of these commitments and their respective initiatives, at year-end all Group companies comply with the legal regulations regarding the development of equality plans³¹ and they have different management mechanisms such as the action protocol in case of sexual harassment or gender harassment and equality committees on which the Company and employees are represented, the aim of which is to prevent and, where applicable, resolve cases of sexual harassment and gender-based discrimination. Noteworthy due to its size at the Parent Company is the existence of an equality commission that is responsible for the preparation, implementation and monitoring of equality plans and analysing possible measures and actions to contribute to the work-life balance. This commission analyses and monitors equality indicators each year, analysing issues such as periodic monitoring of selection processes, monitoring of staff who request and/or avail themselves of the work-life balance measures that apply to the headcount as a whole, broken down by gender, and monitoring of the promotion system for operators and employees.

Similarly, in recent years the Company has been taking steps to disseminate the equality plans and sexual and gender-based harassment protocols internally through the usual means, and to promote the use of egalitarian and inclusive language both in internal and external communications.

The principles of non-discrimination and equal opportunities applied at the CAF Group are included in the Code of Conduct. In 2021 five cases of gender-based harassment were reported, leading to the relevant internal investigation, management and resolution in line with the pertinent employment measures. One such case was detected in 2020.

.

³¹ The companies affected have started adapting their equality plans to Royal Decrees 901/2020 and 902/2020.



Remuneration and gender pay gap

Remuneration is set and managed at the CAF Group on the basis of the remuneration management policy applicable to the Group. The purpose of this corporate regulation is to ensure that remuneration is addressed appropriately in terms of internal consistency while taking into account external competitiveness and the alignment of remuneration with the challenges and needs of the lines of business. The Group usually refers to information prepared by specialist consultants to establish salary levels on the basis of the market and role.

These general criteria have given risen to appropriate remuneration levels and in 2021 the average remuneration of employees³² amounted to €38,353.28.

Average Remuneration (2019³³–2021)

	2021	2020	2019
Average remuneration	38,353.28€	37,015.01€	36,355.22€

The gender pay gap^{34} is negative (-0.5%) for all Group activities since the average remuneration for women as a whole is higher than that for men.

Average remuneration by gender, age and employee category

		<u> </u>		·
	2	021	2020	2019
	Average remuneration €	Gender pay gap ³⁵	Gender pay gap ³⁶	Gender pay gap
By gender				
Female	38,502.40 €	(0.5%)	(0.2%)	0.3%
Male	38,326.09€	(0.5%)	(0.2%)	0.3%
By age				
Under 30 years of age	24,212.57 €	(8%)	(8%)	(5%)
Between 30 and 50 years of age	39,154.81 €	(5%)	(5%)	(2%)
Over 50 years of age	45,813.57 €	7%	4%	(1%)
Professional group				
Employee	45,825.83 €	16%	16%	15%
Worker	30,530.71 €	10%	27%	20%

The average remuneration by age at the CAF Group reveals a correlation between age and remuneration earned, as shown in the table. Likewise, in terms of the gender pay gap, if we analyse the data by age group it is negative (-8%) in the under 30 years of age segment and the remuneration of women is higher than the remuneration of the men. The gap is also negative in 30–50 years of age segment (-5%). However, in the over 50 years of age segment women's remuneration is lower, with a positive gap of 7%.

Remuneration in the CAF Group for professional groups is organised into two broad categories: employees³⁷ and workers. The average remuneration for employees is €45,825.83 compared with

84

³² All annual fixed remunerative items for full-time employees available to all the Group's employees were used. Variable concepts were not included since they are treated as non-material due to the amount they represent over the total (less than 2%). The average exchange rate for the year was used to translate the data to euros.

³³ The data on the gender pay gap for 2019 are as published in the Non-Financial Information Statement for 2019

³⁴The gender pay gap was calculated on the basis of all employees, including senior management and executive directors.

 $^{^{35}}$ (Average Remuneration of Men by Group – Average Remuneration of Women by Group)/Average Remuneration of Men by Group.

³⁶ The gender pay gap for 2020 has been recalculated to include the remuneration of senior management and executive directors.

³⁷ The Professional Group of Employees includes University Graduates, Middle Management and Administrative Staff.



€30,530.71 for workers. In both cases the pay gap is positive, as in previous periods. In the employees' category the pay gap is 16%, remaining stable compared to previous periods. The pay gap in the workers' category is lower, at 10%. This reduction is due to changes in the configuration of the women's group within the workers' category following adaptation to the labour regulation implemented in Mexico in 2021.

If we analyse the data by groups, length of service is a one of the factors affecting the gender pay gap. On average, men's length of service across all CAF activities is 25% higher among employees and 26% among workers.

General pay gap by gender, professional group and length of service

	2021			
Professional group	Gender pay gap ³⁸	Difference in length of service ³⁹		
Employee	16%	25%		
Worker	10%	26%		

The data relating to the pay gap are also influenced by the asymmetrical nature of the gender distribution of the various socio-demographic groups. While the average remuneration of women is higher than the total average remuneration of the men, when the averages of both groups are compared by professional category, remuneration is lower both in the employees' category and in the workers' category. This is because there are fewer women than men (women account for 15% of the total) and their distribution by professional group is asymmetrical.

Distribution of the workforce by professional group and gender (At year-end)

	2021	
Professional group	Female 2021	Male
Employee	88%	44%
Worker	12%	56%
Total	100%	100%

This is due to the fact that the majority of women belong to the employees' category (specifically 88%) and the average remuneration for this category is higher than that of the workers' category. Meanwhile, 56% of the men at CAF belong to the workers' category, the average remuneration of which is lower than that of the employee's category.

In any case, the collective agreements in force, together with the regulations relating to remuneration applicable at the CAF Group companies, nevertheless guarantee equal treatment by setting salary conditions without taking gender into account.

The treatment of remuneration of the Parent's directors responds to transparency criteria applicable to a listed company. In this regard, the details and individual breakdown of the conditions for the group of directors, which includes the only female senior executive, are reflected in the remuneration report prepared for this purpose and published in accordance with the regulations in force. In addition, the remuneration of the other members of senior management is included in the Annual Corporate Governance Report of Listed Companies.

85

 $^{^{38}}$ (Average Remuneration of Men by Group - Average Remuneration of Women by Group)/Average Remuneration of Men by Group.

³⁹ (Average Length of Service of Men by Group – Average Length of Service of Women by Group) / Average Length of Service of Men by Group.



Universal accessibility

With a view to encouraging diversity, CAF respects universal accessibility by taking into account criteria that enable both its working environment and its manufactured products to respect human diversity and to be safe, healthy, functional, understandable and aesthetically pleasing.

CAF promotes physical access to its facilities by ensuring that all new investments in industrial buildings and services, and all refurbishments and fitting out of general service facilities are conducted pursuant to the accessibility regulations and standards of the location.

As regards the accessibility of its products and services, CAF's priority from the design stage is the accessibility of its products and services to guarantee universal use for the entire population. The designs must be usable, without special adaptations or modifications, by disabled and able-bodied people alike.

All products manufactured by CAF are designed to meet, and in some cases exceed, the accessibility requirements laid down in the legislation of each country in which tender processes are held, as well as the requirements of reference EU legislation.

Railway rolling stock manufactured by CAF meet the requirements set out in the 2014 EU technical specifications for interoperability relating to accessibility for persons with reduced mobility, while urban buses are built in accordance with the specifications indicated in Annex IV of Directive 2007/46, which creates a framework for the approval of motor vehicles, recently amended by EU Regulation 2017/2400. These provisions include the requirements of Regulation No. 107 of the Economic Commission for Europe of the United Nations (UNECE) on uniform provisions concerning the approval of category M2 or M3 vehicles with regard to their general construction and in particular their accessibility for passengers with reduced mobility.

CAF's extensive experience in the implementation of accessibility projects enables the Group to offer maximum quality in this regard, guaranteeing ease of use, since any passenger can use its transport without the need for prior experience, usability, as the vehicles' access points are perfectly signposted and there are mechanisms that ensure that all types of passengers can use them, and simplicity, since physical ability or disability does not affect the user experience.

In terms of information accessibility, CAF is firmly committed to the accessibility of its website, and wants its contents to reach as many users as possible, regardless of their disability status. For this purpose, it uses standard technologies established by W3C and follows the WAI 1.0 Accessibility Guidelines. The use of web standards established by the W3C, such as XHTML 1.0 Transitional for valid semantic markup and cascading style sheets (CSS) for design, allows the website to be viewed on various devices and platforms and also enables its content to be printed properly.

Lastly, it should be noted that the CAF Group meets the requirements of the legislation relating to the rights of people with disabilities and their social inclusion in each country. This is achieved through the direct hiring of workers with a certified disability⁴⁰ and through the adoption of alternative measures envisaged in current legislation.

_

⁴⁰ To comply with the legal obligations in this area, as well as the alternative measures, CAF's headcount includes 85 employees with a certified disability (2020: 98).



4.3 Respect for Human Rights

[102-12, MA 407, MA 408, MA 409, MA 411, MA 412, 412-2]

In addition to committing to the strictest respect for the law in force in all the territories in which it carries out its activities, the CAF Code of Conduct and Sustainability Policy include a commitment to adopt measures that ensure scrupulous respect for fundamental rights, the principles of equal treatment and non-discrimination and any other principles included in the Universal Declaration of Human Rights, the OECD Guidelines for Multinational Enterprises and the United Nations Global Compact, which CAF, S.A. has joined.

Risks associated with respect for Human Rights can arise in various areas such as people management, the environment, operations, business ethics and others.

Without prejudice to the management of Human Rights matters in every area and in accordance with the circumstances, CAF has adopted measures that are systematically applied in two ways: (i) due diligence in the field of business ethics, by implementing due diligence mechanisms that enable respect for Human Rights to be managed in the framework of each project and contract in which a CAF Group company takes part, and also with the third parties with which CAF Group companies have a relationship; and (ii) people management, which is implemented through the corporate people management process, which includes employment and occupational risk prevention policies, and ensure achievement of commitments in this regard in all the Group's activities.

The following risks have been identified that might jeopardise the fulfilment of these commitments: (i) violation of the principles of equality and/or non-discrimination in the workplace; (ii) a lack of freedom of association or the right to collective bargaining at own and/or third-party workplaces; (iii) child exploitation at own and/or third-party workplaces; (iv) forced labour at own and/or third-party workplaces; (v) violation of the rights of indigenous peoples; (vi) psychological harassment; (vii) insufficient integration of people with disabilities; and (viii) other risks that are analysed on a case-by-case basis depending on the particular features of the project in question.

The impacts resulting from these risks could give rise to fines relating to occupational safety and violation of Human Rights, in addition to damaging the CAF brand image and reputation due to such violations being reported in the media. The former has a short-term impact; the latter, however, have an impact in the medium term since they materialise more gradually.

The management and control of Human Rights risks are included in the framework of the ongoing implementation of the Risk Management, Corporate Compliance and Control System.

To this end, an analysis is carried out of whether the country, region or city in which the project is located, or the characteristics thereof, have a risk level that a priori requires the adoption of special measures on the potential impacts associated therewith.

The requirement regarding compliance with Human Rights is a priority in all CAF Group activity in 2021 the Due Diligence Procedure of the CAF Group in relation to Human Rights due diligence procedure was reviewed and updated by the Compliance Function to ensure more efficient management and control of the related risks and, specifically, to verify the possible existence of international sanctions that must be taken into account in carrying out different activities of the CAF Group.

In line with this corporate procedure, all potential projects (defined as any business activity) must be systematically evaluated in advance so that the CAF Group can ensure that its participation does not give rise to a breach of Human Rights, either through its own activities or as a direct result of its operations, or due to the sale of its products or the services provided.

In the design of the procedure all the recommendations and indications of the OECD Guidelines for Multinational Enterprises and the United Nations Guiding Principles on Business and Human Rights were scrupulously followed. In particular, since its initial approval the procedure has maintained a key difference in the approach to risk assessment in this area insofar as the risks analysed necessarily include the interests of the affected parties, i.e. the holders of Human Rights, rather than only the Company's interests).



At the same time, all third parties that enter into contracts with CAF Group companies are required to, inter alia, scrupulously respect the law, Human Rights, public freedoms and Fundamental Rights, the principles of equal treatment and non-discrimination, protection against child labour and any other principles included in the UN Global Compact's Universal Declaration of Human Rights and in the UN Global Compact in relation to Human Rights. Thanks to the application of the internal procedures established, no Human Rights violations arising from the CAF Group's involvement in any project were detected in 2021.

Meanwhile, following on from the report in the 2020 Non-Financial Information Statement concerning a project in Jerusalem that led to a complaint about CAF to the National Point of Contact ("NCP") based on an alleged misapplication of the OECD Guidelines, at the end of 2021 CAF was still awaiting the approval of the final report by the NCP.

In any case, CAF agreed to cooperate at all times with the NCP and claimed that there had not been any breach of either the OECD Guidelines or Human Rights in general, but rather that the utmost caution and due diligence had been employed in the application of its internal compliance procedures. More specifically, the potential risks linked to the CAF Group's activity in this project were reviewed on several occasions, as was their management in accordance with the procedure described above.

In 2021 no Human Rights violations were detected among the workers employed by the Group directly or through business relationships. Matters relating to non-discrimination and equal opportunities are detailed in the chapter on the working environment.

The following table summarises the monitoring and evolution of Human Rights procedures in CAF Group over the last three years:

	2021	2020	2019	Objective
No. of complaints received	0	1	0	0
Cases of Human Rights violations detected	0	0	0	0
Projects analysed from a Human Rights	100	100	100	100
perspective (%)				

The CAF Group has also undertaken awareness raising and training activities on the commitments adopted in this area among the Group's employees in the framework of general Compliance training.

However, to promote an improvement in these aspects, the Group is currently developing a new e-learning module to standardise internal training on due diligence at the corporate level and to offer specific training on Human Rights Due Diligence.

As regards the area of Human Rights relating to people management, the corporate people process mentioned above establishes, by means of the Labour Relations Policy and the guidelines implementing it, certain minimum requirements to ensure internal consistency in matters such as employment legislation, collective bargaining and the elected representative of the employees, Fundamental Rights, the principles of equality and non-discrimination and hiring and Social Security.

The CAF Group adopts the measures it deems necessary to guarantee both in its own operations and upstream, among its suppliers.¹, compliance with the provisions of the fundamental conventions of the International Labour Organisation (ILO) relating to:

- The ability of workers to exercise their rights to freedom of association and collective bargaining in all the countries in which they carry out their activities;
- Avoidance of child labour, forced or compulsory labour, and the assignment of hazardous
 work to young people. In this regard, in application of the declaration against slavery and
 human trafficking of the Modern Slavery Act approved in 2015 in the United Kingdom
 and the Modern Slavery Act of 2018 approved in Australia, respectively, CAF publishes an
 annual report on the prevention commitments and measures implemented, and where
 appropriate the elimination of these practices at both CAF and in the supply chain; and



 Equality and non-discrimination in working conditions, prohibiting the adoption of decisions that may lead to direct or indirect discrimination of workers based on gender, origin, including racial or ethnic origin, marital status, social status, religion or convictions, political ideas, sexual orientation, union membership or not, family ties with people belonging to or related to the company, and language.

In relation to this, two specific protocols are defined: (i) the Protocol for action in the event of sexual harassment or gender harassment, and (ii) the Psychological Harassment Prevention Protocol, included in the Occupational Risk Prevention Management System. Both Protocols include a statement by management in relation to these areas, are aimed at establishing the measures required in order to prevent and avoid the aforementioned situations, and establish procedures so that the Group's employees will know how to proceed in the event that such situations arise.

In 2021 no case involving a breach of Human Rights was detected among the workers employed by the Group directly or through business relationships. Matters relating to non-discrimination and equal opportunities are detailed in the chapter on the working environment.

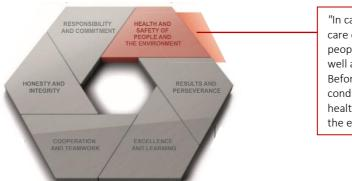


4.4 Occupational health and safety in the workplace

[MA 403, 403-1, 403-2, 403-3, 403-4, 403-5, 403-6, 403-7, 403-9]

Occupational Health and Safety Policy and Management Systems

The CAF Group management plan includes a strategic initiative entitled "Deployment of commitments in occupational health and safety". One of the most relevant milestones derived from this initiative has been the decision by CAF to give the health and safety of people and the work environment the same importance as the Company's other values, which has led to the definition of a new corporate value of health and safety in the workplace.



"In carrying out your work, take care of your own and other people's health and safety, as well as that of the environment. Before adopting any decision or conduct, first consider the health and safety of people and the environment"

To ensure that this value occupies its rightful place, the corporate health and safety policy includes a vision of health and safety in the workplace, which is worded as follows:

"At CAF we will build a positive preventive culture, through the leadership of management and the chain of command, and with the participation of our people, maintaining safe, healthy workplaces, where our people set an example of self-care and care for others, as well as for the working environment."

CAF management is aware that its activities can generate risks for the safety and health of people, and it is therefore developing actions to build safety by promoting measures to protect people from occupational risks.

In 2021 CAF defined a Corporate Occupational Health and Safety Policy, the main objective of which is to guarantee health and safety, extending to all stakeholders the commitment to people established in the CAF Sustainability Policy, where it undertakes to employ the necessary means to eliminate or reduce occupational risks and promote a preventive culture among all the people who carry out their professional activities at CAF. This policy covers all CAF companies and applies to all Group employees.

In order to implement these commitments, the Corporate Occupational Health and Safety Policy defines the following basic principles:

- Build a positive preventive culture through the leadership of management and the line of command, in consultation with and the participation of employees and workers.
- Establish or reinforce the occupational health and safety management systems that are focused on continuous improvement and that contribute to integrating the preventive culture into all activities.
- Respect current occupational risk prevention regulations in the countries where the Group operates and, as far as possible, anticipate the introduction of new regulations and comply with the occupational health and safety commitments voluntarily acquired by the Group.
- Continuously identify and evaluate the working conditions of the activities carried out to generate safe and healthy work environments.
- Report clearly on the results and actions in the area of health and safety in the workplace, maintaining the appropriate channels to promote communication with employees and workers and with stakeholders in general.



The Group has also drawn up the development manual for the Corporate Occupational Health and Safety Policy to define and specify how the basic principles set out in the policy should be developed through guidelines and actions which the CAF Group must follow to ensure proper implementation. Both the corporate policy and the development manual were developed by the Environmental Forum on Occupational Health and Safety, made up of the different people responsible for managing occupational safety and health in the Group's main activities, and they were subsequently approved by CAF management.

Following the definition of the Corporate Occupational Health and Safety Policy and Manual, the Corporate Forum on Occupational Health and Safety carried out a GAP analysis for all CAF Group activities. Objectives have also been set for each activity, aligned with the policy, and work has commenced on the definition of improvement action plans. These will be continued in 2022 to achieve the stated objectives. Additionally, in 2021 a unified methodology for occupational health and safety risk management was defined for the CAF Group.

One of the principles of the occupational health and safety policy is to establish or reinforce the occupational health and safety management systems that are focused on continuous improvement and that contribute to integrating the preventive culture into all activities. These management systems identify and evaluate the applicable legal requirements and establish periodic controls to check compliance. The effectiveness of the measures adopted is also evaluated to ensure achievement of the stated objectives. Through the occupational health and safety policies defined in the management systems of the Group's activities, CAF management expressly declares its firm commitment to maintain and improve the systems in a way that guarantees compliance with current legislation, assuming the protection of workers against occupational risks. These policies integrate prevention management into all Group activities and decisions, both in technical processes and in the organisation of the work and with respect to the conditions in which it is performed, boosting integration at all hierarchical levels: executive, management, employee and trade union representative. To this end, the human and material resources necessary to achieve these objectives are made available.

With the aim of achieving zero accidents and improving occupational health and safety conditions, and in accordance with the principles of the occupational health and safety policy, CAF has implemented and promotes the extension of occupational health and safety management systems.

In the field of health and safety in the workplace, the Group has certifications and assessment and monitoring mechanisms exceeding the legal requirements in each of the countries in which it is present. Along these lines, in 2021 the target was achieved, with 52% of the Group's total workforce covered by an occupational health and safety management system certified under the requirements of the ISO 45001:2018 standard (in 2020 the workforce covered was 45%). The objective for 2022 is to extend this certification to other manufacturing plants, such as Solaris Bus & Coach, and to other international subsidiaries of the Group.

Certificate	Field	Scope	2022 taı	get 4	1
ISO 45001:2018	Occupational Health	52% of the workforce	>60%	of	the
		workfo	rce		

Internal audits are conducted every year at all the plants in order to perform an internal follow-up of the management system implemented, or in the process of being implemented, pursuant to the requirements of the ISO 45001:2018 standard, and of the legal requirements applicable according to the legislation in force in each country. Likewise, the list of qualified internal auditors evaluate the effectiveness of the management system and, in particular, the correct application of CAF policies. The results of the internal audits give rise to corrective measures to rectify any non-conformities that might have been identified and measures to improve the management system.

The occupational health and safety management system is structured to facilitate the development, implementation and monitoring of a series of activities which, together, constitute a system for the prevention of occupational accidents, occupational illness and material damage. This management system establishes the management principles and the system procedures and processes that implement the prevention activities.

 $^{^{41}}$ The target for 2022 is based on the current workforce for 2021.



The management system implemented at CAF not only ensures the health and safety of employees but addresses issues aimed at preventing or mitigating the risks of workers from other companies who carry out activities at CAF facilities, as well as those who visit these facilities. The management system therefore establishes the measures and means of coordination with these companies as regards the application of the regulations on prevention of occupational risks and the coordination of business activities with them. It also includes procedures for managing visits to CAF facilities in terms of information on the risks and prevention measures to be adopted.

Preventive activities and prevention plans

One of the main activities of the management system is risk assessment, a process aimed at estimating the magnitude of risks that could not be avoided and obtaining the necessary information to adopt preventive measures. Risks for workplaces, job positions and activities, whether related to health, safety, ergonomics or psychosociology, are identified and then assessed. Among others, these risks the ones that can cause a work-related injury with significant consequences⁴². If the outcome of an assessment reveals situations of risk, preventive and corrective measures are proposed. The measures adopted aim to eliminate or reduce the risk through actions at source, at the organisational level, for collective and/or individual protection, and training and information for workers, or a combination of all or some of these measures. The hierarchy for proposing control measures is as follows, in this order: elimination, replacement, engineering controls, signalling/warning and/or administrative controls and finally the provision of PPE.

Once the risk assessment has been carried out, both employees and workers who are not employees but whose work or workplace is controlled by CAF are informed of the risks arising from the risk assessment, as well as of the safety, prevention, protection and emergency measures to adopt.

The people who carry out the risk assessment process are people all have the necessary training and skills based on the provisions of the relevant legislation in each case. The procedures related to this process designate the team entrusted with the task and describe the methodology and frequency of the process and how to document it.

Another key activity of the management system is the investigation of any accidents and incidents that occur, the purpose of which is to adopt the necessary measures to prevent their recurrence by obtaining data to define the event, identify the hazards, assess the risks and establish the root causes that generated them. The same hierarchy as indicated above is used to adopt the relevant measures and determine the necessary improvements to the occupational health and safety management system.

With regard to occupational health services, CAF has its own prevention service at the plants in Beasain and Irún, offering the specialities of occupational safety, industrial health and health monitoring, as well as a similar serve at the Zaragoza plant, which offers occupational safety, industrial health, ergonomics and applied psychosociology. All the other specialities are provided through external prevention services. These services have competent and qualified personnel to carry out the relevant functions, as well as health services authorised by the competent authority in each case to guarantee the provision of a quality service for workers.

CAF P&A also has its own prevention service, offering the specialities of safety, ergonomics and applied psychosociology; CAF Signalling's prevention service offers health, ergonomics and applied psychosociology and health monitoring; CAF T&E's prevention service offers safety, health, and ergonomics and applied psychosociology; and Trenasa and CAF Rail Services have an external prevention service for all specialities. All the other national and international subsidiaries have occupational health services in compliance with the applicable legal requirements in each country.

There is also social dialogue handled through formal worker-company committees in the health and safety area. All Vehicle and Bus manufacturing plants as well as the subsidiaries CAF T&E, CAF Signalling and CAF Rail Services has an occupational health and safety committee made up of

⁴² Work-related injury with significant consequences: work-related injury resulting in death or injury such that the worker cannot or does not fully recover their pre-accident health, or the worker is not expected to fully recover their pre-accident health within six months.



representatives from management, prevention officers, the prevention service and the managers of the activity in question. These committees gather information from the various operating levels and approve the occupational risk prevention plans, with input from workers regarding the definition of the plans. These committees also adopt the appropriate decisions and follow up on the proposed actions, pursuing achievement of the objectives set. The other companies have defined forums for worker consultation and participation which serve as a communication channel with interested parties and through which proposals and significant matters of interest are gathered. Thanks to these mechanisms, 90% of all Group employees are represented in occupational health and safety matters.

The management system framework includes communication tools and channels for reporting hazards and proposing measures and actions to reduce risks and prevent incidents or accidents that may harm the health of employees and workers. Accordingly, specific work and management forums deal with issues related to occupational health and safety, and workers can report hazards either directly and or through their representatives. There are also monitoring and coordination activities, such as planned work inspections where any hazards observed are reported, analysed and assessed to determine the necessary measures to apply before work is carried out, aimed at preventing the occurrence of any work-related incidents or accidents.

Based on collaboration with social agents and social dialogue in matters of health and safety aimed at reducing accidents and improve working conditions at the different plants, every year different lines of action are drawn up for inclusion in the occupational risk prevention plan.

The occupational risk prevention plans of the parent company also set out the guidelines for monitoring and promoting health. The general objective of health monitoring is to improve the quality of the information in the clinical-occupational history related to risk exposures. It is focused on the following lines of action: definition of the specific information to improve, and adaptation of the IT tool to the needs of the clinical history.

The health monitoring activities include procedures for employees and workers who are pregnant or breastfeeding with the general aim of adopting a set of measures aimed to protect these women at work. Specifically, the risk for pregnancy or breastfeeding to which the worker is exposed is determined, a medical certificate is drawn up stating whether the conditions of the job position have a negative influence or not on the health of the worker, foetus or infant, and recommendations are established regarding the adaptation, limitation, change of job position or application of the risk allowance during pregnancy.

There are also procedures for handling situations where workers are especially sensitive to risk factors in the workplace or have psycho-physical limitations in order to assign them to jobs that are suitable to preserve their health and/or safety and that of third parties.

Regarding the risks derived from the supply of equipment or materials for integration into CAF manufacturing process, CAF's commercial relations with its suppliers include control mechanisms and procedures to identify and assess these risks and define prevention and protective measures to reduce or eliminate them.

Occupational health and training for workers is based on the risks identified in the risk assessments carried out for each job position and is included in CAF's annual training plan. The onboarding programme for new hires includes a training/information process on the risks, prevention measures, protection and emergency measures to be adopted in the workplace. Workers also receive specific training in occupational risk prevention based on their tasks and the risks to which they are exposed.

Regarding health promotion activities, the objective is to collaborate with the national health system in promoting healthy lifestyles that improve the physical and mental well-being of workers. The parent company includes these activities in the annual occupational risk prevention plan and reports on them through the meetings of the Occupational Health and Safety Committees. The activities promoted focus on encouraging a healthy diet and physical exercise, the prevention of infectious diseases, medical check-up, and training and information in the area of first aid, health and ergonomics. All the Group's subsidiaries also carry out health promotion activities with campaigns to encourage and offer guidelines to workers on the acquisition of healthy lifestyles at work and in their personal lives.



In line with one of the basic principles of the Corporate Occupational Health and Safety Policy, related to building a positive preventive culture, in 2021 the culture project continued in the manufacturing plants of the parent company after carrying out a diagnosis and defining a plan to improve and develop the preventive culture launched in previous years. The first step in 2021 was to implement the plan, prioritising the definition of the occupational health and safety model to be shared across the entire organisation. This exercise led to the definition of the occupational health and safety vision and value, and the drafting of the Corporate Occupational Health and Safety Policy. The current systems were also reviewed to ensure that they are conducive to generating a preventive culture within the organisation. This action plan will be continued in 2022.

With regard to all the other Group activities, the GAP analysis conducted in relation to the Corporate Occupational Health and Safety Policy led to the definition of the policy objectives and improvement action plans are also being defined. These plans include actions to improve the level of preventive culture, which will be carried out in 2022. The indicator used to determine the level of preventive culture is the preventive culture index, which is obtained from the Nordic Occupational Safety Climate Questionnaire (NOSACQ-50). The value of the preventive culture index remains at 2.8 as there is no measurement in 2021. The objective is to exceed the value of 2.9 for this index, and it is planned to extend the scope of this diagnosis to other Group activities.

Regarding the management of the pandemic caused by the SARS-CoV-2 coronavirus (COVID-19), and maintaining the objective of first and foremost protecting workers from the risk of exposure to this agent, in 2021 the Group monitored the epidemiological situation and the incidence of cases at each plant and location to adopt and implement the necessary preventive measures at all times, updating and communicating the action protocols when necessary to reduce the risk of infection among workers. Communication and information actions were carried out through the communication channels available within the CAF Group on the rules to observe in relation to the preventive measures implemented, and follow-up activities were conducted to verify and ensure compliance.

Depending on the epidemiological situation, different actions were carried out to ease the measures implemented. Specifically, measures were eased in offices and dining rooms reopened. In the case of employees working from home, these members of staff were given the necessary means and equipment to reduce the ergonomic risks to which they may be exposed, and they also received training on the risks of this working method and the preventive measures to implement to reduce those risks. Regarding the opening of the dining rooms, specific protocols for their use were drawn up and communicated to employees to reduce the risk of infection inside these spaces.

Making an assessment of 2021, bearing in mind the effect of COVID-19 on the CAF Group's main activities, the preventive measures implemented in managing the pandemic could be considered to have been effective as they have allowed the Group to continue with its activity, while ensuring compliance with the minimum health and safety conditions established in the work places.



Occupational risk prevention in figures

The occupational risk prevention plans are implemented annually and define the annual programme of preventive activities and occupational health and safety objectives.

In relation to the accident rate objectives, three main indicators are measured: the frequency index, the severity index and the absolute frequency index. The table below shows these indicators for CAF Group employees, the most significant national and international CAF Group operations, and the number of occupational illness cases identified.

CAF Group (CAF employees) 4344										
		2021			2020			2019		
	Male	Female	Total	Male	Female	Total	Male	Female	Total	
Frequency rate ⁴⁵	19.68	2.20	17.28	20.09	4.28	17.98	23.41	4.10	20.89	
Severity rate ⁴⁶	0.46	0.05	0.40	0.50	0.06	0.44	0.51	0.17	0.47	
Absolute frequency rate ⁴⁷	68.29	8.43	60.09	72.72	16.71	65.25	86.74	28.69	79.16	
Occupational illness rate ⁴⁸	10.60	0.00	9.10	10.74	0.00	9.18	11.74	0.00	10.19	

As can be seen in the above table, the accident rate is steadily declining among employees at Group level, both for men and women in all the indicators shown.

The same indicators are also shown for workers not employed by CAF but whose jobs or workplaces are controlled by the organisation.

Workers not employed by CAF ⁴⁹					
		2021			
	Male	Female	Total		
Frequency rate	21.74	17.36	20.50		
Severity rate	0.47	0.11	0.37		
Absolute frequency rate	48.06	26.04	41.82		
Occupational illness rate	0	0	0		

The work-related injuries for CAF employees recorded in the last three years are shown below.

 $^{^{43}}$ This includes indicators for 91% of the CAF Group's total workforce representing the Group's main activities, excluding those companies whose activities are mainly branches and generate less risk. For the coming years, the intention is to continue to broaden the scope of the data reported.

⁴⁴ The number of hours worked in the indicated scope amounted to 19,904,256. When segregated data by gender were not available, an estimate was made based on the distribution of the headcount.

^{45 |} F = Number of accidents with sick leave*1,000,000

Hours worked

⁴⁶ IG= Number of days of work lost*1,000

Hours worked

⁴⁷ F2= Number of total accidents*1,000,000

Hours worked

Number of professional illnesses*10,000

⁴⁹ The number of hours worked in the stated perimeter of workers not employed by CAF has risen to 1,219,640. With regard to external companies, no data are available for previous periods because the Group only started collecting information in 2021. In previous years, significant incidents/accidents on CAF facilities were reported and monitored but no statistics were compiled because the volume of accidents was insignificant.



CAF Group (CAF employees)											
			2021			2020			2019		
		Male	Female	Total	Mal	e Female	Total	Male	Female	Total	
Fatalities as a result of a	No.	0	0	0	0	0	0	0	0	0	
work-related injury ⁵⁰	Rate	0	0	0	0	0	0	0	0	0	
Serious work-related	No.	0	0	0	3	0	3	0	0	0	
injuries (excluding fatalities) ⁵¹	Rate	0	0	0	0.16	0	0.16	0	0	0	
Recordable work-related	No.	1,173	23	1,196	1,216	43	1,259	1,408	70	1,478	
Injuries ⁵²	Rate	68.29	8.43	60.09	72.72	16.71	65.25	86.74	28.69	79.16	
0 11 111 52	No.	11	0	11	9	0	9	12	0	12	
Occupational illnesses ⁵³	Rate	10.60	0	9.10	10.74	0	9.18	11.74	0	10.19	

The data in the above table indicate a downward trend in accidents among employees at Group level, with a lower number of recordable work-related injuries and no serious injuries in 2021.

The same data are also shown for workers not employed by CAF but whose jobs or workplaces are controlled by the organisation.

Workers not employed by CAF						
			2021			
		Male	Female	Total		
Fatalities as a result of a work-related injury	No.	0	0	0		
	Rate	0	0	0		
	No.	0	0	0		
Serious work-related injuries (excluding fatalities)	Rate	0	0	0		
	No.	415	38	453		
Recordable work-related Injuries	Rate	48.06	26.04	41.82		
Occupational illnesses	No.	0	0	0		
	Rate	0	0	0		

The main types of work-related injuries that occurred in 2021 among CAF workers were due to overexertion of the musculoskeletal system, falls and trips, blows and cuts with tools, and particle projections, while the injuries of workers not employed by CAF were due to blows and cuts with tools, and particle projections. No work-related injuries with significant consequences were recorded in 2021.

A common employee indicator at organisations is the absenteeism rate. This indicator measures the hours lost in relation to the theoretical hours. In 2021 this rate was 6.6%⁵⁴ at the corporate level (in 2020: 5.2% and in 2019: 4.6%).

Hours worked

52 No. of Recordable Work-Related Injuries*1,000,000

⁵⁰ No. of Deaths as a result of work-related injury*1,000,000

⁵¹ No. of serious work-related injuries ("excluding fatalities")*1,000,000 Hours worked

Hours Worked

⁵³ No. of occupational diseases*10,000

Number of workers

 $^{^{54}}$ This absenteeism rate corresponds to 89% of the Group's workforce and takes into account the hours lost due to accidents and illness, amounting to 1,371,597 hours lost. The 2020 figure corresponded to 83% of the Group's workforce and the 2019 figure corresponded to 82% of the Group's workforce.



5

CONTRIBUTING TO THE CARE OF THE ENVIRONMENT

"CAF is committed to the socially and environmentally sustainable development of the communities in which it operates, through the reduction of the environmental impact of its operations and products/services and the promotion of activities that contribute to economic development, the generation of knowledge, the promotion of education, and social and cultural promotion."

CAF Sustainability Policy 17 December 2020

- 5 1 Environmental management
- **5.2** Climate strategy
- 5.3 Sustainable and efficient mobility
- Circular economy and sustainable use of resources

5.1 Environmental management

[102-11, MA 307, 307-1]

CAF management is aware that the Group's industrial activities have an impact on the natural environment and that it operates in an increasingly challenging environment. In line with the provisions of the United Nations Global Compact for the 2030 Agenda for Sustainable Development, the Group has therefore established a commitment to undertake actions to mitigate the causes of global warming and adapt to climate change by implementing measures that contribute to environmental sustainability.

Accordingly, in 2020 the Corporate Environmental Forum, made up of the environmental managers of the Group's main activities, drew up the Corporate Environmental Policy and Development Manual, which were subsequently approved by CAF management. The main objective of the corporate policy is to define the general principles and criteria that should govern CAF at the corporate level in environmental matters, and to extend the environmental commitments set out in the CAF Sustainability Policy to all stakeholders, based on the view that the environment is a key element of the concept of sustainability and in particular of the development of comprehensive sustainable mobility solutions that are more efficient while being more respectful of the environment. Accordingly, CAF adopts a transparent communication and information strategy to meet stakeholder expectations regarding environmental conservation, the increasingly demanding regulatory requirements and the constant analysis of management by analysts, evaluators and different agents of civil society. The purpose of the two documents is to unify policies, approaches and management tools and define and monitor environmental guidelines across the Group's various activities.

In addition, the principle of environmental care through the prevention of the environment impact of all activities is an integral part of the Group's Environmental Policy, and CAF therefore adopts the necessary and economically viable measures to control and, where applicable, minimise emissions into the atmosphere, waste generation and energy consumption to preserve natural resources.

In 2021, following the definition of the Corporate Environmental Policy and Development Manual, as well as a unified environmental risk management methodology for the entire CAF Group, the Corporate Environmental Forum conducted a GAP analysis with respect to the policy for all CAF Group activities. Objectives were also set for each activity, aligned with the policy, and improvement action plans were drawn up for deployment in 2022 to achieve the stated objectives. The unified methodology for environmental risk management was also deployed in 2021 for all CAF Group activities.

In addition to the Corporate Environmental Forum, CAF has an Environmental Committee, made up of the parent company management and environmental managers, which coordinates and promotes all the actions considered necessary to ensure and improve environmental performance, as well as coordinating aspects related to the Group's environmental management.

Externally, CAF also maintains environmental communications channels open to the exterior in a fluid manner, with public authorities, communities and associations, among others.

One of the principles of the environmental policy is the implementation of environmental management systems the purpose of which is to minimise the environmental impact of operations. These management systems identify and evaluate the applicable legal requirements and establish periodic controls to check compliance. The effectiveness of the measures adopted is also evaluated to ensure achievement of the stated objectives.

In the field of environmental management, the Group has certifications and assessment and monitoring mechanisms exceeding the legal requirements in each of the countries in which it is present. Along these lines, in 2021, the target was achieved, with 70% of the Group's total workforce covered by an environmental management system certified under the requirements of ISO 14001:2015 (in 2020, 68% of the Group's workforce was covered). The objective for 2022 is to extend this certification to other manufacturing plants and international subsidiaries of the Group.

In all cases, annual internal audits are carried out through which the CAF Group's list of qualified auditors assesses progress in the implementation and certification of the environmental management system, the efficiency of the environmental management system and, in particular, the proper application of CAF's policies, as well as compliance with legal environmental requirements and the customer's environmental requirements, among others.

In order to monitor and improve these management systems, environmental programmes are established with their respective targets, goals and actions. In this way, the centres specifically control the environmental aspects of their activity and minimise the impacts generated, with the aim of continuous improvement.

In addition, concerning the continuing implementation of effective systems for the management and continuous improvement of environmental performance, in 2021 the Group's parent company implemented the environmental management excellence model based on the European Eco-Management and Audit Scheme (EMAS). The objective is to obtain certification for the Group's parent company in 2022.

Certificate	Field	Scope	2022 target
ISO 14001:2015	Environmental management	70% of the	>70% of the
		workforce	workforce
EMAS	Environmental management	-	Group's parent
			company

The following environmental risks associated with both the products and services the Company provides and the industrial activities it carries on are identified in this area: (i) use of polluting materials; (ii) non-optimisation of energy consumption and natural resources (electricity, fuel, water, etc.); (iii) pollution of water and soil;-(iv) impact on biodiversity; (v) air pollution and global warming; (vi) impact on natural resources due to inadequate waste management; (vii) environmental impact of products and services on technological development; (viii) noise pollution; (ix) non-compliance with the requirements established by customer specifications; (x) extreme weather conditions related to climate change; (xi) other environmental impacts related to incorrect management of waste and products in production and/or from machinery.

The impacts arising from these risks can result in irreversible damage to the ecosystem and its effect on society, as well as additional operating costs for the CAF Group due to the adverse effects of climate change, derived from poor environmental management, and fines and inspections related to infringement of environmental laws. Although these impacts have a direct short-term effect, the first two impacts mentioned may have a medium-term effect since environmental impacts are lasting. In this regard, it is worth noting that, as in 2020, no provisions or guarantees were recognised for environmental risks, since there have been no legal proceedings or contingencies relating to environmental protection or improvement, or environmental pollution incidents.

The corporate risk control and management system covers environmental risks and provides a series of activities aimed exclusively at managing these risks.





Performance, Credibility, Transparency

5.2 Climate strategy

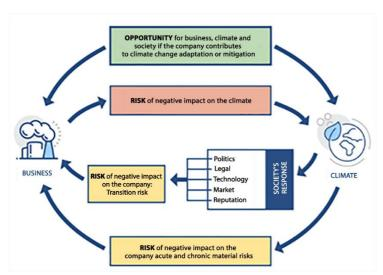
[201-2, MA 305, 305-1, 305-2]

Risks and opportunities derived from climate change

The CAF Group is involved in an internal project to create a framework for managing risks and opportunities in the area of climate change following the recommendations of the Task Force on Climate-related Financial Disclosures (TCFD) and the non-binding Guidelines on non-financial reporting: Supplement on reporting climate-related information, published on 20 June 2019 by the European Commission. The project is divided into several phases, the first of which defined the project foundations by analysing the scope, the objectives to achieve and the timeline for the work plan.

In the second phase of the project currently underway the Group is identifying the risks and opportunities of climate change in the short, medium and long term, based on the most up-to-date climate scenarios of the IPCC (AR6, Climate Change 2021: Physical Basis). The main tasks in this second phase are: analyse the sector trends and the risks and opportunities associated with climate change at peer companies, identify climate risks and opportunities for the CAF Group, including their financial impact, and define a methodology to monitor and control them accordingly.

This analysis factors in both physical and transition risks when assessing possible negative deviations from the CAF Group's objectives. The physical risks are classified as acute or chronic, while the transition risks are classified as political and legal, technological, market or reputational risks. The Group also identifies opportunities that could lead to a positive deviation from the CAF Group's objectives, such as more sustainable products and services, more efficient resources and energy sources, and the management of certain risks that could unlock benefits and bring added value to the organisation⁵⁵.



In the final phase in 2022 CAF aims to improve external reporting on this matter by responding to the CDP climate change questionnaire with tasks that will have to include carbon footprint reports and verifications, results of the main climate change risks and opportunities, sustainability plans or strategies, sustainability and environmental reports, and other information on best practices for climate change mitigation and adaptation, as well as the organisation's commitment to achieving net-zero emissions in the long term.

 55 European Regulation 2019/C 209/01: Guidelines on non-financial reporting: Supplement on reporting climate-related information

101

Greenhouse gas (GHG) emissions

The main source of direct emissions contributing to the Company's greenhouse gases is CO_2 arising from energy consumption. Meanwhile, studies on the development of more efficient and eco-friendly means of transport show that the use phase has the greatest impact on the product life cycle, particularly the phase associated with energy consumption. Consequently, the Group focuses on gradually reducing the intensity of greenhouse gas emissions in two ways, namely: by improving energy efficiency with respect to manufacturing activities and facilities, and by researching and developing sustainable transport solutions.

In connection with this, the Group analyses the impact of the life cycle of railway products, reflected in the environmental product declarations (EPD) indicated in Section "5.3. Sustainable and efficient mobility".

In order to define climate change strategies focused on reducing CO₂ emissions and promoting renewable energies, in 2021 the Group added the "Net-Zero Emissions" initiative to the Sustainability Plan with the aim of reducing the greenhouse gas emissions generated by its activities.

The action plan to carry out the CAF Group's Net-Zero Emissions initiative includes the following lines of action developed in 2021:

- Adherence to climate change initiatives and the Paris Agreement, SBTi (Science-Based Targets Initiative) and Race to Zero, reinforcing the Company's commitment to the challenge of climate change
- Calculation of the carbon footprint of the entire CAF Group in accordance with the guidelines and approach of the GHG Protocol and the IPCC, and in compliance with the requirements set out in ISO standard 14064:2018 (Scopes 1, 2 and 3 for 2019 and 2020). Through this action, the calculation of GHG emissions developed in previous episodes (2019 and 2020) has been revised, thus improving the calculation performed.

The following actions have been defined for 2022:

- Calculate the 2021 carbon footprint of the entire CAF Group
- Complete the first Carbon Disclosure Project (CDP) report
- Based on the CAF Group carbon footprint (for 2019, 2020 and 2021), the strategic milestones at a global level and the challenges of the sector, start defining the corporate emission reduction objectives for deployment to all Group activities.

To calculate the carbon footprint, the criteria of ISO 14064:2018 and the GHG protocol were followed and a materiality analysis was performed. As a result of this analysis, the following have been taken into consideration:

- Direct emissions (Scope1): emissions from fuel consumption in stationary and mobile installations, as well as fugitive emissions from the recharging of fluorinated gases.
- Indirect emissions (Scope 2): derived from electricity consumption and thermal energy consumption.
- Other indirect emissions (Scope 3): production and transport of materials to the Group's sites, transport of the product to the customer, waste management and transport, water consumption, in itinere transport of employees and business trips, as well as product use.

The greenhouse gases (GHG) included in the calculations are expressed in equivalent tonnes of CO_2 and refer to emissions of carbon dioxide, methane and nitrous oxide (CO_2 , CH4 and N2O, respectively), in addition to the hydrofluorocarbons (HFCs) associated with refrigerant gas leaks.

As part of the net zero emissions strategic initiative, during 2021 the Group revised the method used to calculate its carbon footprint. As a result, the calculations carried out for previous years (2019 and 2020) have been revised to include Scope 3 and new items under Scope 1 (i.e. certain manufacturing plants). The emission factors originally considered were also replaced with others that are more accurate as well as more appropriate for CAF's activity and geographic location. For the 2021 financial year, the emissions related to scopes 1 and 2 are shown for the CAF Group's manufacturing plants, where the largest proportion of emissions are centralised.

Field	Scope	t CO₂ eq 2021	t CO₂ eq 2020	t CO₂ eq 2019
Manufacturing	Scope 1	26,230	25,326	29,874
plants ⁵⁶	Scope 2	10,699	16,167	12,434
_	Total 1 + 2	36,929 (-11%)	41,493 (-2%)	42,308

In order to reduce CO_2 emissions and in particular indirect emissions (Scope 2) derived from electricity consumption, the parent company has contracted⁵⁷ a100% renewable energy source with a guarantee of origin for the 2021-2023 period for the parent company's manufacturing plants. Taking into account the calculation of the carbon footprint made with the improvements incorporated, the 2021 emissions derived from Scope 2 have been reduced by 33% compared to 2020.

In relative terms, the following table presents the emission intensity ratio 58 , which includes Scopes 1 and 2:

Emission intensity (t CO ₂ eq. /MHW) ⁵⁹	2021	2020	2019
Emission intensity manufacturing plants ⁶⁰	3.5	3.7	3.3

With regard to the emission of volatile organic compounds (VOC), the CAF Group complies with the legal requirements on the limitation of VOC emissions due to the use of solvents in certain activities of and the parent company has reduced its emissions by 35% in the last five years, which is equivalent to a reduction of 364 grams of volatile organic compounds for each square metre of surface area of 2. These results were achieved as a result of the replacement or reduction of the solvents used in the production process. Certain examples of this are the use of water-based paints for painting the trains, which do not contain solvent, and the replacement of glue by self-adhesive in the carpet gluing process.

⁵⁶ Consolidation method: operational control

⁵⁷ With this action, a theoretical reduction of 66% of Scope 2 emissions from the CAF Group's manufacturing sites was estimated, taking as a reference the emissions generated in 2020. To define this objective, the calculation of Scope 2 of the carbon footprint, which was being carried out in 2019 and 2020, was taken into account. By calculating the target in the way it was defined, in 2021 a 71% reduction in Scope 2 emissions from the CAF Group's manufacturing sites has been achieved compared with 2020.

⁵⁸ t CO₂ eq./Man Hours Worked

 $^{^{60}}$ Carbon intensity data are included with the new methodology used in the net zero emissions strategic initiative. With the methodology used in the information provided in the 2020 sustainability report, the carbon intensity result in 2021 would be 2.4 t CO₂ eq./MHW.

⁶¹ Council Directive 1999/13/EC, of 11 March, the purpose of which is to prevent or reduce the harmful effects on human health and the environment arising from certain activities that use significant amounts of organic solvents in their manufacturing or working processes, and its transposition into Spanish legislation by means of Royal Decree 117/2003, of 31 January, on the limitation of emissions of volatile organic compounds due to the use of solvents in certain activities.

⁶² Data relating to the reporting on this matter to the Basque Autonomous Community Government until the date of publication of this report.

5.3 Sustainable mobility and eco-efficient products

Between 1990 and 2017, greenhouse gas emissions from transport increased by around 28% in the European Union. Today, transport accounts for nearly 25% of global CO_2 emissions, with rail transport contributing a mere $0.5\%^{63}$.

At the same time, due to current urban population growth trends, the collapse of mobility infrastructure has become even more of a problem and the quality of the air in cities has worsened significantly. In order to avoid these problems, the authorities are often taking measures to restrict the circulation of private vehicles.

Faced with this reality, the European Green Deal of the European Commission sets a target of 90% fewer CO_2 emissions from transport by 2050, which will require exceptional efforts in the coming years.

In this context, rail and bus transport, as environmentally friendly and high-capacity means of transport, offer tremendous potential for contributing significantly to this fight against climate change and city congestion, thereby reducing the environmental impact, improving citizens' quality of life and contributing actively to the protection of the ecosystem.

CAF prioritises activities aimed at replacing fossil fuels and reducing the energy costs of transport by providing highly efficient mobility alternatives to point the way to a sustainable, clean, ecological and emissions-free future. Thanks to these efforts, in 2021 CAF was awarded the world's largest contract for battery-powered trains, namely 60 units for the German transport authorities ZV VRR (Zweckverband Verkehrsverbund Rhein-Ruhr) and NWL (Zweckverband Nahverkehr Westfalen-Lippe).

Meanwhile, the emissions from CAF's electric solutions for rail passenger transport are equivalent to an average of $6.5 \, {\rm CO_2/passenger \cdot km^{64}}$, proving that they are among the most efficient mobility solutions in the transport sector.

In 2019 CAF won the Manufacturer of the Year and Project of the Year (in the under-50 million euros category under) prizes at the Global Light Rail Awards for the supply of six state-of-the-art vehicles for the first catenary-free light rail system in passenger operation in Oceania (Newcastle Light Rail in New South Wales, Australia). Furthermore, in 2020 CAF received a Highly Commended mention in recognition of the outstanding commitment of the workforce in a project related to sustainable mobility: renovation of the Birmingham tramway to incorporate an on-board energy storage solution.

Regarding buses, Solaris's portfolio of emissions-free products have effectively contributed to changing the image of public transport worldwide and in the last three years have received the following international awards:

- 2019 Smart City Forum (Poland): Award in the Smart Solutions-Smart City Solution category for its innovative electromobility solutions towards zero-emissions in transport.
- 2019 Top Design Award (Poland): Award for the Solaris Urbino 12 LE Lite Hybrid Bus in the Automotive and Public Transport category.
- 2019 E-mobility Leader (Poland): Award for its contribution to the development of zeroemissions transport in Poland.
- 2020 Top Design Award (Poland): Award for the unique and innovative design of the Trollino 24 bi-articulated electric trolleybus.
- 2020 E-mobility Leader (Poland): Award for its contribution to the development of zeroemissions transport worldwide.
- 2021 Busplaner Sustainability Award (Germany): Award from one of the most influential sector magazines in Europe for the Solaris Urbino 15 LE electric bus in the Electric Bus category.

⁶³ European Environment Agency. Communication from the Commission to the European Parliament, the European Council, the Council, the European Economic and Social Committee and the Committee of the Regions - the European Green Deal - Brussels, 11.12.2019 COM(2019) 640 final.

⁶⁴ Calculation carried out in 2018.

- 2021, Kielce Trade Fair Medal (Poland): Award for the Solaris Urbino 12 Hydrogen bus as the best product in the bus category.
- 2021 Sustainable Bus Award (International): The Solaris Urbino 15 LE electric bus received the Sustainable Bus Award (International) in the Urban category. The main motivation of the Sustainable Bus Award is to popularise the idea of sustainability in public transport and build a positive image of public transport as an area that plays a key role in climate change action.

Main innovations adopted to improve the sustainability of products

The main innovations aimed at improving the sustainability of CAF products revolve around the following areas that apply to all vehicles, both trains and buses: 1) Eco-design methodology, 2) Improvements in energy efficiency, 3) Deployment of sustainable alternative fuels, 4) Increased useful life and recyclability, and 5) Reduction of noise and vibrations^{65.}







Improvements in energy efficiency



Deployment of sustainable alternative fuels



Increased useful life and recyclability



Reduction of noise and vibrations

Eco-design methodologies



CAF has played an active role in the development and implementation of methodologies aimed at transforming the sector from an ecological standpoint. For example, it was a member of the "Life Cycle Assessment Topical Group" of the railway industry association UNIFE, which defined the best ways to implement the legislative and regulatory aspects related to ecology in the different processes of the product life.

In order to offer more efficient and environmentally-friendly means of transport, CAF is currently in the process of implementing the "Product Sustainability Function", introducing eco-design methodologies into the engineering processes to optimise and control environmental impacts of products throughout their life cycle.

Making the ecological footprint visible

CAF determines the environmental footprint of its products using life cycle analyses (LCAs). Based on this information, CAF generates environmental product declarations (EPD) for its customers.

In 2011 CAF developed the world's first verified environmental product declaration (EPD) for a tram, according to the ISO 14025 standard, for the Urbos Tram in the city of Zaragoza. This environmental impact study was quantified through a life cycle analysis (LCA) in accordance with ISO 14040 and ISO 14044 standards. Since then, CAF has continued to certify products in different segments (tram, metro and regional train) and is currently one of the rolling stock manufacturers with the largest number of registered EPDs.

CAF will finish its first EPDs for the Urbino 18m Electric and Urbino 12m Hybrid buses in March 2022.

List of EPDs obtained by CAF's rolling stock unit:

- URBOS 100 tram for the city of Zaragoza
- URBOS AXL for Stockholm Lokaltrafik A35 Tram Units
- CIVITY EMU regional electric train for the Friuli-Venezia Giulia region
- URBOS AXL for Stockholm Lokaltrafik
 A36 Tram Units
- Metro Units M300 for Helsinki Metro Transport
- URBOS 100 tram for the city of Kaohsiung
- URBOS 100 tram for the city of Lund

⁶⁵ Icons made by "Eucalyp", "Good Ware", "Pixel perfect", "Nhor Phai" and "Catalin Fertu" from Flaticon.

Improvements in energy efficiency



Improving the energy efficiency of products and services is a priority challenge for CAF. Some of the measures adopted in its vehicles for this purpose are:

Reduction of energy consumption in traction

Energy recovery in braking

High-efficiency traction equipment

Energy recovery during braking is an essential component in the operation of railway and trolleybus networks because it helps to reduce consumption and achieve high rates of energy efficiency. CAF trains and trolleybuses are specifically designed so that regenerative braking has priority over rheostatic and friction braking. This means that the energy recovered in the braking process is not used by the vehicle itself but is either returned to the catenary for use by another train/trolleybus or is returned to the general electrical grid.

All CAF electric vehicles first use the energy regenerated during braking to power the their auxiliary equipment or batteries.

CAF trains, electric buses and trolleybuses incorporate systems to obtain maximum performance from the energy consumed during operation, both in acceleration and braking. The use of highly efficient traction equipment makes it possible to minimise energy loss and optimise energy use.

CAF has developed advanced control strategies for variable flux in motors to minimise energy losses. These control strategies actively manage the motor flow according to the required operating conditions (torque, speed, drift, etc.), therefore reducing consumption when the flow required is lower.

Silicon carbide (SiC) transistor technology is another innovative technology to maximise the efficiency of the traction system and reduce energy losses that CAF is currently rolling out in both trains and buses. These transistors allow higher switching speeds, which reduces power losses. SiC technology can reduce the total energy consumed by a train by between 8 and 10%.

Efficient energy management based on journey times

Reduction of journey times

The driving mode has a decisive influence on the vehicle's energy consumption. The vehicle control system calculates in real time the level of performance that minimises the vehicle's energy consumption based on the characteristics of the route and the target travel time. This information makes it possible to optimise driving from an energy point of view.

The solutions available to the CAF Group in the field of energy-optimised operations are: the DAS (Driver Advisory System) solution described in the previous paragraph and CAF Signalling's AURIGA solution that optimises energy consumption in automatic train operation (ATO).

Several CAF technological developments have delivered new advantages for the general reduction of energy consumption in trains. Systems such as the SIBI smart tilting system allow for higher speed on the bends in a route without loss of comfort for passengers, reducing journey times by 30%. The ability to travel at higher speeds on bends also reduces the need to modify the speed of the trains (brake and accelerate), which contributes to greater energy efficiency.

Modular & customisable accumulation systems

CAF accumulation systems make it possible to: 1) operate vehicles on sections without electricity, and 2) store the energy generated during braking. The equipment is modular and customisable so the accumulation and loading solution can be optimised according to the needs of each customer, thus minimising life cycle costs.

Smart BTMS in battery systems

Operating batteries at temperatures that are either too high or too low has a critical impact on their capacity, the energy available for use and the useful life of the batteries. CAF uses a battery thermal management system (BTMS) in its vehicles for optimal control of battery temperature, therefore ensuring that they operate in optimal conditions and maximising performance and useful life.

Weight reduction

The design of the vehicles is focused on their weight, which is an effective way of optimising energy demand. This objective applies both to the structural elements of the vehicle and to all of the equipment and components, while guaranteeing the highest quality and safety standards. During the vehicle manufacturing process, the mass of the components and of the vehicle itself is controlled to ensure that the planned weight is not exceeded.

Reduction of energy consumption of auxiliary equipment

Maximum reduction of energy consumption can only be achieved through the adoption of global measures that also take into account the auxiliary equipment of trains and buses, the control of their operation and their state of conservation.

Equipment sizing based on real needs

Each project contains an equipment sizing process according to the specific project needs, therefore avoiding the construction of oversized equipment could lead to greater weight and higher consumption than necessary.

Management of energy consumption while stationary

Different operating modes are defined to reduce the energy consumption of the stationary vehicle, such as cleaning, maintenance or parking mode. These modes establish the optimal working conditions for the auxiliary equipment to reduce energy consumption. For example, carrying out an individual control per carriage rather than per train means that only the equipment of certain carriages is active at any given time, according to the needs in case. This measure achieves significant energy savings.

Likewise, the introduction of the "Start/Stop" system in buses significantly reduces fuel consumption and therefore CO_2 emissions.

Management of energy consumption while in service

To reduce energy consumption while in service, CAF has introduced strategies that combine 1) the best use of internally generated energy flows and 2) the operation of the different systems at their optimal operating point. For example, these strategies make optimal use of the energy regenerated during braking by avoiding its dissipation in the form of heat.

Efficient air conditioning

Air conditioning equipment is the second largest consumer of energy in vehicles, second only to traction equipment. To reduce this consumption, CAF uses the high-performance refrigerants and adopts various measures to improve the energy efficiency of the air conditioning system: heat pump, adjustable outdoor air intake depending on the $\rm CO_2$ level, etc. Likewise, thermal insulation is maximised in the vehicle design to reduce energy losses due to heat transfer between the interior and exterior of the train/bus.

Thermal insulation

To increase the thermal insulation of its vehicles, CAF installs insulating panels on the entire surface of the carbody and establishes maximum values for thermal transmission in components such as windows, doors and corridors. In some contracts, CAF has achieved very low thermal transmission values (eg. 1.1 W/m2K), which is substantially lower than the limits required in the contracts.

But it is not only CAF vehicles that have evolved in recent years to reduce their consumption. With regard to buildings designed by CAF Turnkey & Engineering, the key example is the benchmark design of the tram depot, which includes the following measures to reduce its consumption:

- A green roof to improve the temperature regulation of the building. This improves energy
 efficiency due to its high water retention capacity (cooling in summer) and the
 contribution of thermal mass (heating in winter).
- A photovoltaic power plant on the roof.
- A sawtooth roof that creates skylights for natural light to enter the building, therefore reducing electricity consumption and providing a more comfortable and healthy space for workers.

CAF Signalling and CAF Turnkey & Engineering have also carried out a joint development to power track elements installed in remote locations via a photovoltaic energy system and controller batteries. These systems are remotely monitored to guarantee correct operation and ensure their availability and safety in accordance with strict sector requirements.

Deployment of sustainable alternative fuels



In recent years, the CAF Group has poured significant efforts into developing vehicles that operate with alternative fuels to diesel that are more eco-friendly. Key examples are the hydrogen and compressed natural gas (CNG) buses that Solaris has put into service in various European cities. Hydrogen-powered vehicles are considered to be zero-emission as they only emit water vapour into the atmosphere, while CNG vehicles reduce particle and greenhouse gas emissions. In 2020 Solaris received the Global e-Mobility Leader Award for its contribution to the development of zero-emission transport around the world.

With regard to trains, CAF is developing a prototype hydrogen-powered train with the aim of testing it on track by mid-2022. This project (FCH2RAIL) has been promoted by the FCH JU, a European Commission agency dedicated to promoting the development of hydrogen and fuel cells, and it has significant funding from European funds (around 10 million euros) through the H2020 programme.

The CAF Group also supplies diesel vehicles equipped with batteries to reduce fuel consumption. This consumption reduction is generally around 20%-30%.

These solutions are complemented by other electrical solutions in the CAF Group's product portfolio aimed at reducing transport emissions, such as the replacement of diesel vehicles with battery-powered electric vehicles. For example, CAF has been awarded the world's largest contract for battery-powered trains with the supply of 60 units for Germany.



Increased useful life and recyclability

Useful life

The CAF Group's trains and buses have been designed to meet the market's most demanding useful life requirements. Trains have a useful life of approximately 35 years compared with 15 years for buses. These useful lives are achieved through continuous improvement in the durability of the components since their conception.

The structural components of trains (carbody structure, frame and bogie axles) are designed, calculated, manufactured and tested to guarantee their useful life. All the other systems (couplers, propulsion system, brakes, HVAC, APS, doors, TCMS, etc.) are subjected to shock and vibration tests based in line with the IEC 61373 standard (Shock and vibration tests) to ensure adequate durability in service.

The CAF Group also works continuously to improve the useful life of elements subject to wear and tear since these suffer unavoidable degradation during use: wheels, tyres, brake discs, brake linings, bearings, shock absorbers, floor coverings, rubber gaskets and elastic elements, filters, etc.

The useful lives of the vehicles indicated above are achieved by following the assigned maintenance plan. CAF has a department focused on improving the reliability, availability, maintainability (RAM) and life cycle costs (LCC) of its vehicles, which has launched more than 70 initiatives. Approximately half of these initiatives are aimed at extending the useful life of equipment and components in service: wheels, bearings, engines and motors, brake cylinders, etc. For example, the wheel analytics system developed in 2021 optimises the useful life of the wheel before it is replaced.

Recyclability

CAF selects the materials during the design phase in line with ecodesign principles and recyclability rate while respecting the technical and functional requirements. Products are also designed for easy dismantling at the end of their useful life. Based on the experience accumulated in the supply and maintenance of its vehicles, CAF guarantees the optimisation of consumables (lubricants, sand, brake linings, etc.) and the factors that make it possible to reduce their consumption.

CAF trains have a high rate of recyclability and recoverability. According to the EPDs (Environmental Product Declaration) mentioned above, the recyclability rate ranges between 90.8 and 93.6 and the recoverability rate between 97.5 and 98.7.

The dismantling criteria of the VDI 2243 standard are followed in the design of the trains. Due to the maintainability criteria established for CAF products, the components of the vehicles are easy to replace and dismantle, in most cases using screw connections.

CAF also creates recycling/end-of-life manuals for customers on request. The purpose of the recycling or end-of-life manual is to provide instructions on how to proceed at the end of the vehicle's life and of the materials used in its operation and maintenance (consumables, spare parts, etc.). The manual includes instructions for the proper dismantling of every part of each item, in line with the steps described in ISO 22628, the dismantling criteria of the VDI 2243 standard, and the appropriate end-of-life management applicable for the composition.

Each dismantled part that cannot be reused is identified with a waste code in accordance with the European Directive 2000/532/CE European Waste Catalogue (Order MAM/304/2002), proposing the appropriate end-of-life management for its disposal according to its composition (in accordance with European Commission Decision 96/350/CE). In order of preference, this end-of-life management can take the following form: a particular known and applicable recycling process, energy recovery, or final disposal in a landfill or with an authorised manager.

With regard to buses, Solaris guarantees the recyclability of vehicle components by labelling the parts made of metals, plastics and elastomers in accordance with VDA 260 Components of motor vehicles: Labelling of material. The requirements of the VDA 260 standard have been incorporated into corporate regulations and suppliers are required to comply. The labelling of materials as required by the above standard permits their correct recycling at the end of the vehicle's life.

In the field of battery recycling, the CAF Group has signed an agreement with a partner that has the corresponding authorisations and expertise to manage battery and accumulator waste and carries out the entire recycling process in accordance with ISO 9001 and ISO 14001 (quality and environmental management standards, respectively) and the Batteries and Accumulators Act of 29 April 2009.

Processing batteries according to applicable standards permits the recover of metals (aluminium, zinc, cadmium, cobalt, lithium, copper, nickel, lead, manganese, brass, mercury, etc.), plastics and paper for the production of refuse-derived fuel (RDF). These materials can be reused in many industrial production processes, saving natural resources, fossil fuels, energy and water.

The second life of batteries used in vehicles is also take into account. For example, Solaris is currently implementing a second-life project with an energy holding company that will use the batteries previously installed in the Urbino electric buses.

Reduction of noise and vibrations



Apart from the effects on humans, noise can also influence nature, altering the habitat of animals and ecosystems.

The noise is mainly generated by the equipment, rolling and friction with the wind.

CAF has a noise and vibration unit dedicated to reducing interior and exterior noise levels, as well as the transmission of vibrations from its vehicles to the ground. This unit is involved in a project from the outset to achieve an optimal design that complies with regulatory and contractual

requirements while improving the noise and vibration aspects of CAF's product portfolio. The CAF's technical team has developed the knowledge, tools and methodologies for predicting the noise levels of the different vehicle solutions.

To reduce both interior and exterior noise levels, CAF's technical team examines the causes (through preliminary calculations and tests, studies on wheel-rail contact and interaction, etc.) and adopts the most effective mitigation measures: use of insulating and absorbing materials, construction solutions for the different components of the train, optimised rolling profile, optimised aerodynamic shapes, variable speed fans, etc. Specifically, two tools have been developed to minimise the rolling noise generated by trains and the vibrations they transmit to the environment: CRONOS and DARDAR. The CRONOS tool has become an international benchmark. CAF makes similar continuous improvements to the other prediction tools and methodologies it uses, such as the modelling of public address systems to guarantee the effective transmission of messages, especially for people with hearing impairment.

Besides, once the trains have been manufactured they are subjected to noise tests while stationary and on the track to demonstrate compliance with contractual and regulatory requirements.

Buses undergo a "1 million kilometre test", i.e. the road endurance test that is carried out for each prototype and for each model design modification. The test is carried out under extremely harsh conditions on different types of road surfaces to refine the vehicle design and meet the expectations of both the Company and its customers. The monitoring and optimisations carried out in these tests also serve to improve the driving dynamics of the vehicle and minimise the noise and vibrations. The main measures adopted between 2019 and 2021 to improve the noise levels of electric buses affected the cooling system and the battery thermal management system.

These tests also revealed that zero-emission buses equipped with an electric motor generate significantly less noise than their conventional counterparts.

Sustainable solutions

The CAF Group offers fully customised vehicles to transport operators keen to transition to zeroand low-emission mobility. There is no single answer to the challenges of public transport in the future. The zero-emission portfolio includes electric vehicles and vehicles powered by hydrogen. These vehicles successfully meet the diverse needs of transport operators, passengers and drivers.

The key solutions in the CAF Group's sustainable product portfolio are described below:

ZERO EMISSIONS

Urbos tram: CAF's Urbos trams are electrically powered trams that can be fitted with an EVODRIVE or FREEDRIVE storage system (ultra-capacity and/or batteries) that allows them to operate without an external power supply (catenary) and recover part of the braking energy that is not absorbed by the catenary itself.

Inneo metro: CAF's metros are electric and have been adopted in Europe's main cities (London, Amsterdam, Brussels, Rome, Madrid, Barcelona, etc.) due to their competitive values in terms of capacity, consumption and reliability.

Civity regional trains: Civity mainline trains are among the most efficient on the market. As with the other platforms, CAF has reduced the weight of these trains, optimised the efficiency of their equipment and simplified the architecture to minimise consumption. The most sustainable (zero emissions) Civity trains include electric, battery-electric and hydrogen (under development) traction chains. In June 2021 CAF was awarded the world's largest supply contract for battery-powered electric trains to deliver 60 units to the German transport authorities ZV VRR (Zweckverband Verkehrsverbund Rhein-Ruhr) and NWL (Zweckverband Nahverkehr Westfalen-Lippe). The Group will also begin the on-track tests of the hydrogen train prototype in mid-2022.







Urbino Electric: This exceptionally quiet, zero-emission vehicle has a modern design and low operating costs. Thanks to their innovative technical solutions, these electric buses can run for an unlimited time (up to 24 hours a day). Furthermore, their low noise and vibration levels make battery-powered buses particularly suitable for use in city centres. The Solaris Urbino Electric was named "Bus of the Year 2017". The vehicle is available in low-floor and low-entry versions.

Urbino Hydrogen: The hydrogen technology used for power generation allows hydrogen buses to travel even longer distances without emissions than electric models. Hydrogen-fuelled buses will form a complementary zero-emission family of buses that will enable Solaris to meet contemporary challenges and diverse customer needs regarding vehicle range, flexibility and operability.

Solaris Urbino Hydrogen buses use hydrogen fuel cells. The hydrogen is stored in gaseous form in new-generation tanks and converted into electricity which directly powers the bus driveline, consisting of an axle with electric motors. The bus is also equipped with a battery that acts as an additional storage facility for electrical energy. The only by-products generated during the operation of Solaris Urbino Hydrogen are heat and steam. These vehicles therefore do not generate any type of harmful substance.

Trollino: The stand-out feature of these vehicles is their quiet, zero-emission operation. In addition to trolleybuses that work exclusively with an external power supply, Solaris offers hybrid trolleybuses equipped with accumulation equipment and fuel cells that work beyond the traction lines.

U Electric





LOW EMISSIONS

Urbino Hybrid: Solaris Urbino hybrids are equipped with a driveline consisting of one or more electric motors and a conventional transmission system. The energy storage unit in Urbino hybrids can be either through batteries or supercapacitors. This solution reduces fuel consumption by between 20% and 30% on average, compared to a vehicle that runs on diesel. Solaris hybrid buses can also be adapted to cover a certain distance completely emission-free.

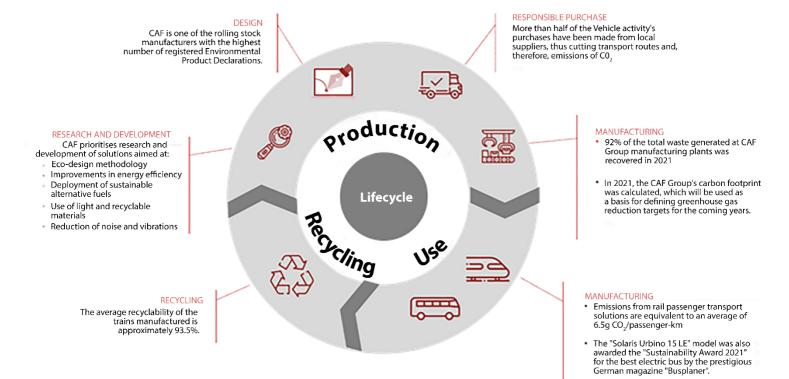
CNG Urbino: Urbino low-floor urban buses are also supplied in the form of vehicles with compressed natural gas (CNG) propulsion. This solution has made it possible to significantly reduce the emission of harmful substances and provide more eco-friendly transport.



5.4 Circular economy and sustainable use of resources

[MA 301, 301-1, MA 302, 302-1, MA 303, 303-1, 303-2, 303-3, MA 306, 306-1, 306-2, 306-3, 306-4, 306-5]

CAF is aware that its industrial activities have an impact on the natural environment and it therefore incorporates the life cycle approach into its management as a pillar of sustainability. As shown in the image below, the phases that make up this cycle are research and development, design, responsible purchasing, manufacturing, use and, lastly, recycling of the product. This approach demonstrates CAF's support for the transition to an efficient economy in the use of resources⁶⁶.



Consumption of natural resources

Environmental criteria are taken into account when purchasing materials for manufacturing processes, with particular emphasis on the selection of reusable and recyclable materials. Most of the purchases made are of processed materials, i.e., components, with metal being the most common component. However, raw materials, all of which are recyclable, for manufacturing components are also acquired. Of these, metals represent the highest consumption since they are non-renewable materials. This is particularly the case of the steel and aluminium profiles and sheets and steel ingots used to manufacture rail vehicles and buses.

2021	2020	2019
15,605	14,756	19,211 ⁶⁷
46,014	47,964	57,086
994	1014	960
	15,605 46,014	15,605 14,756 46,014 47,964

⁶⁶ Icons made by "Freepik", "Mavadee", "Eucalyp" and "Alfredo Hernandez" from Flaticon.

 $^{^{67}}$ The 2019 data correspond to the main train and bus manufacturing centres.

⁶⁸ Wood consumption for floors and adhesives (Bus)

Apart from the acquisition of these materials, CAF, S.A. includes in its technical processes materials that contribute to environmental Sustainability. For example, recycled steel is used for manufacturing wheels and axles.

The recyclability of products is also analysed in accordance with the ISO 22628 standard. The average recyclability of the vehicles manufactured by CAF, S.A. is around 93.5%^{69.}

With respect to the purchase and use of chemical substances, the CAF Group operates under the scope of the REACH Regulation and, in turn, requires its suppliers to comply therewith. On the one hand, train equipment suppliers are requested to comply with the requirements of UNIFE's Railway Industry Substance List (RISL) which lists the materials and substances that are prohibited by European and international legislation specifically for the railway industry. On the other hand, information has been transferred throughout the entire supply chain of substances, chemicals and articles subject to the REACH Regulation.

The main actions performed by the Group for a more sustainable use of raw materials consist of the reduction in the designed weight of products, the reuse of materials and packaging and the use of greener materials.

Water and effluents

The water used by CAF in the manufacturing process is used mainly to cool equipment and facilities to ensure the airtightness of the trains, using for such purpose mains water and river water in line with local limitations and limiting the consumption of river water to use in closed circuits.

The Group is aware that water is a scarce natural resource that should be preserved and it has therefore carried out a series of actions to encourage a more sustainable use of water. The most notable of these actions are as follows: implementing and promoting the rational use of water by installing closed circuits and raising environmental awareness among staff; establishing and monitoring the consumption of all water resources by implementing procedures defined according to the particular government authorisations and permits; avoiding the collection of water in areas with water stress; and, lastly, checking leaks and the airtightness of facilities to reduce consumption

Aimed at encouraging the sustainable use of water by suppliers, the ECOVADIS tool evaluates the Group's key suppliers and the measures they implement in relation to water management. The tool also analyses the suppliers that have a potentially significant impact on water, such as suppliers of batteries and tyres.

Water consumption (ML)	2021	2020	2019
Third party consumption ⁷⁰	86.75	76.94	93.17
Surface water consumption	45.58	30.33 71	54.12

All the water used by the Group is water with a concentration of dissolved solids ≤ 1000 mg/l and 99% of the water used is from areas without water stress.

With regard to discharges, CAF has the corresponding authorisations for discharges to collectors or riverbeds, as appropriate. It also reviews and monitors the parameters of the discharged water, defining improvement objectives. The offices have fluid communication with the authorities that manage the discharged water in each location.

⁶⁹ Average of the calculations made in the Life Cycle Analyses that have been carried out by the organisation, both in projects and rolling stock offers.

⁷⁰ This includes CAF Group and CAF PA manufacturing plants.

 $^{^{71}}$ The significant reduction in river water consumption is due mainly to the specific impact of the COVID-19 pandemic on the manufacturing area, where most of the river water consumption takes place.

Energy

The Group has set as the main objectives of its "Energy Efficiency Strategic Programme" the promotion of renewable energies, savings on energy consumption caused by its activities and the promotion of environmental policies within the Group and in all the railway networks in which it operates and collaborates.

In 2021, as a result of the action plans to reduce energy consumption at CAF's manufacturing plants, various measures were taken, as detailed below:

As regards lighting, presence detectors were installed, attempts were made to take advantage of natural light as far as possible, the luminaires were replaced by other more efficient ones, and steps were taken to raise environmental awareness of the rational use of energy in offices. In 2021 informative actions were carried out to provide the entire workforce of the parent company with good practice guidelines on energy saving and efficiency and the efficient and sustainable use of transport.

Also, with a view to controlling and optimising energy use, energy meters (gas and electricity) were installed, the functioning of the air conditioning equipment was programmed and key elements of energy efficiency in the production processes were replaced (cranes, compressors, fork-lift trucks etc.).

In addition, year after year CAF has incorporated systems in the functioning of its facilities to fully harness the benefits of renewable energies and clean and ecological technology through, for example, the use of solar PV power. Accordingly, in 2021 the headquarters located in Beasain enabled the generation of renewable energy equalling 7% of the factory's annual consumption, from the solar panels installed on the roofs of the workshops and the hydroelectric plant owned by the CAF Group.

In 2021 the Group's parent company continued to contract a 100% renewable electrical energy source with a guarantee of origin, which represents 63% of the Group's electrical energy consumption.

Direct and indirect energy consumption (MWh)	2021	2020	2019
Natural gas ⁷²	121,715	106,099	129,302
Diesel ⁷³	593	347	306
LPG and Petrol ⁷⁴	2,410	-	
Electricity	55,624	52,433	59,339
Thermal energy	5,049	3,645	4,077

Waste

The Group aims to reduce, reuse and recycle the waste produced by the activities carried on, and to this end it has expressed its commitment to the circular economy by signing up to the Circular Economy Pact of the Spanish Ministry of Agriculture and Fisheries, Food and Environmental Affairs (MAPAMA) in 2017.

Waste is managed on the basis of the following premises: 1) Reduction of waste generation at source by, for instance, using returnable items; 2) maximisation of waste reuse, recycling and recovery. In this regard, in 2021, 92% of the total hazardous and non-hazardous waste generated was recovered. 3) promotion of awareness-raising campaigns on waste separation and

 $^{^{72}}$ The consumption of natural gas to heat the facilities represents approximately 21% of the total consumption

⁷³ Consumption relating to transportation equipment at the factory.

 $^{^{74}}$ In view of more detailed calculations of the carbon footprint, in 2021 the Group started monitoring new fuels: LPG and Petrol.

minimisation; and 4) proper waste processing and management, using waste managers close to the facilities.

In 2021 a new development related to the railway activity was the switch to a local supplier of adhesives aimed at reducing stocks and expired adhesives. This led to an improvement of at least 40% in the indicator that monitors the expired products generated in the purchasing process for railway activities^{75.}

The management carried out for each type of waste during 2021 is detailed below:

Waste for recovery(t)		2021 ⁷⁶			2020	2019
	Reuse	Recycling	Other operations	TOTAL		
Non-hazardous waste	909	10,549	1,115	12,573 ⁷⁷	7,520	7,749
Packaging waste (wood, paper, cardboard and plastic)	909	4,056	654		-	-
Metal waste	0	6,211	320		-	-
Other	0	282	141		-	-
Dangerous residues	20.46	102.2	166.5	289.16	723	660
Paint residue	4	0.5	99		-	-
Oily residues	0.06	3	26		-	-
Packaging waste	14	0.7	27		-	-
Batteries and batteries	2	85	0.5		-	-
Other	0.4	13	14		-	-

Waste destined for disposal (t)	·	2021			2020	2019
	Incineration	Landfill	Other	TOTAL		
			operations			
Non-hazardous waste	87	577	709	1373	1,084	1,474
Packaging waste (wood, paper, cardboard and plastic)	61	224	0		-	-
Metal waste	0	20	0		-	-
Other	26	333	709		-	_
Dangerous residues	197.3	95	418.1	710.4	394	566
Paint residue	65	57	103		-	-
Oily residues	0.3	0	235		-	-
Packaging waste	5	3	21		-	-
Batteries and batteries	0	0	0.1		-	-
Other	127	35	59		-	-

 $^{^{75}}$ Excluding expired products managed in the parent company, arising from an extraordinary cleaning in January 2021

 $^{^{76}}$ Manufacturing plants of the Group, CAF PA and CAF TE are included.

⁷⁷ During 2021, the control and monitoring of metal waste in the parent company has been improved through implementing an integrated scrap control system.

THE SOCIAL VALUE OF OUR ACTIVITY

"CAF is committed to the socially and environmentally sustainable development of the communities in which it operates, through the reduction of the environmental impact of its operations and products/services and the promotion of activities that contribute to economic development, the generation of knowledge, the promotion of education, and social and cultural promotion "

CAF Sustainability Policy 17 December 2020

6.1 Economic promotion of the community

6.2 Knowledge generation

6.3 Collaboration in the educational field

6.4 Collaboration with social and/or cultural initiatives



CAF is aware that its activities have a direct and indirect impact on the development of the local communities where it operates and on the well-being of society at large, through sustainable and environmentally friendly mobility solutions, as indicated throughout the report.

As established in its Sustainability Policy, the CAF Group is committed to the socially and environmentally sustainable development of the communities in which it operates, by reducing the environmental impact of its operations and the products/services it offers, and by promoting activities that contribute to economic development, knowledge generation, education and social and cultural promotion.

During 2021, the Manual for the development of social commitments was drawn up with the aim of defining the areas of contribution of CAF's social commitments with the Society interest group, as well as to ensure that CAF's collaboration activities that impact local communities in the area of social commitments are in accordance with the provisions of the Code of Conduct, Sustainability Policy, as well as with the measures set out in the Crime Prevention Manual.

In addition to respecting the social, economic, cultural and linguistic environments in which the Group carries on its activity, the following risks are associated with these commitments: (i) the adverse impact of its activities on local communities; (ii) lack of alignment between the corporate objectives of the CAF Group and respect for the various communities; (iii) the difficulty in establishing sustainable, enduring relationships with local communities; (iv) ineffective cooperation with the public authorities and local entities; and (v) lack of respect for social, economic, cultural and linguistic scenarios.

These risks are covered by the corporate risk control and management system described in Chapter 2 which includes a series of activities aimed exclusively at managing such risks. This process meets the risk and opportunity analysis of the frame of reference.

6.1 Economic promotion of the community

[102-13, MA 203, 203-2, MA 413]

There is a commitment to the local economy on three basic levels: the creation and maintenance of local employment, the contribution to the industrial transformation and competitiveness of the territory and the promotion of new business models.

Creation and maintenance of local employment

CAF is committed to supporting quality employment wherever it carries on its activities, both in Spain and abroad. This commitment manifests itself in the creation and conservation of direct employment, through the encouragement of the recruitment of local staff in the geographical areas in which the CAF Group carries on its activities, and of indirect employment, through the contracting of products and services from local suppliers.

Evidence of the former is the fact that over the last four financial years more than 90% of the workers were local⁷⁸, working under general conditions aligned with the Remuneration and Labour Relations Policies applicable at the Group companies. Along these lines, the CAF Group also guarantees equal conditions in starting salaries for men and women, through the application of the Remuneration and Labour Relations Policies in the Group's companies. For more details, see chapter "4. The excellence of our team".

In relation to the creation and conservation of indirect employment, it should be noted that in 2021 the proportion of spending on local suppliers amounted to $61\%^{79}$ (in 2010, 65% and in 2019, 58%.). Likewise, CAF, through its purchasing process, contributes to ensuring that these suppliers respect the ethical principles set out in the Code of Conduct and the Supplier Code of Conduct, as well as reducing transport routes and, therefore, CO_2 emissions, helping to reduce the carbon footprint

"More than **90%** of workers are local"

²²²²

⁷⁸ Including available data relating to the Group's employees, understanding local to mean located in the same country of birth

⁷⁹ Including the data relating to expenditure made at the Group's significant establishments, which represent 90% of CAF's workforce. A supplier is considered local when it is located in the same country as the significant activity that procures its services.



linked to its activity. For more details, please refer to the chapter "3.4. Responsible and Sustainable Supply Chain".

Industrial transformation and territorial competitiveness

The CAF Group contributes to the promotion of industrial transformation and competitiveness in the area by collaborating with a different intensity and scope with specific initiatives and actions that can affect the economy of the localities in which it operates at domestic and international level.

Among these initiatives, it is worth highlighting the collaboration at regional level that began more than 10 years ago and which has led to the creation of Goierri Valley and CAF's participation in the project as a trailblazing company and member of the committee of driving companies. Created in 2017 with the vision of being the driving force behind the industrial transformation of the Goierri region, its aim is to promote the development of industry in the Goierri region by encouraging collaboration between companies and other public agents in areas that affect their competitiveness (diversification of markets and products, innovation and training).

With regard to the activity carried out by CAF in the different challenges set for 2021, the following stand out:

- Challenge 1 Intercooperation network: CAF has participated in several of the Value Share project sessions. The objective of these sessions is to transfer the knowledge and future strategies of trailblazing companies to SMEs in order to identify opportunities for collaboration.
- Challenge 2 Collaboration Network: CAF is participating in the various forums organised by the Association (Driver Committee, Driver Forums, Multilevel Forums), sharing experiences and needs, to collaborate in solving common problems detected.
- Challenge 3 Strengthening SMEs: within the framework of this last challenge, we have participated in the activities aligned with the region's Smart Mobility strategy.

In addition, CAF has participated in the reflection process on the Governance Model for the future of the Goierri region, an initiative led by the Goieki development agency and piloted by the Lehendakari Agirre centre.

CAF continues to participate in the activities of economic entities with business or sectoral relevance to a different extent. The following are some of the entities in which it has participated throughout 2021.

Gipuzkoa Business Association (ADEGI)	New Economy Forum
Spanish Confederation of Business	Chamber of Commerce
Organisations	Chamber of Commerce
Entrepreneurs' Circle	MAFEX Spanish Railway Association
Exporters club	Union Internationale des Transports Publics - UITP
Asociación Progreso Dirección (APD)	European Railway Industry - UNIFE
Federation of Metal Companies of Zaragoza	Railway Industry Cooperation Forum (JBS)

In these entities, CAF has the vocation both to represent the company's interests and to contribute from its position and to draw attention to aspects that may be of general interest.

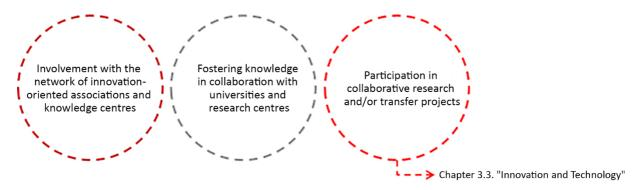




6.2 Knowledge generation

[102-13, MA 203, 203-2, MA 413]

In addition to participation in collaborative research and/or transfer projects, as described in section 3.3. Innovation, as in previous years, CAF continues to collaborate in generating knowledge in its operating environment through participation in the network of innovation-oriented associations and knowledge centres, as well as the promotion of knowledge in collaboration with universities. Below is a list of some of the activities in this area.



Involvement with the network of innovation-oriented associations and knowledge centres

Shift2Rail

Shift2Rail is the first European rail initiative to undertake R&D activities and market-oriented solutions by accelerating the integration of advanced technologies into innovative rail products.

CAF is a founding member of Shif2Rail and sits on the board of directors.

EU-Rail

EU-Rail is the new European partnership in rail research and innovation established under the Horizon Europe programme (2020-2027) and successor to Shift2Rail. This partnership aims to accelerate research and development of innovative technologies and operational solutions.

CAF is a founding member of EU-Rail and sits on the board of directors.

European Rail Research Advisory Council (ERRAC)

ERRAC is the European technology platform for the rail sector. The European Commission participates in this platform, along with the Member States, the European Railway Agency (ERA) and all relevant actors in the railway sector, including industry, operators, infrastructure managers, technology centres and universities. ERRAC's main objective is to provide the European institutions with a common vision to guide R&D in the railway sector.

CAF actively participates in ERRAC working groups and is also a member of the initiative's steering committee.

UNIFE

The UNIFE association represents European train manufacturers and railway equipment suppliers. The association advocates on behalf of more than 100 of Europe's leading rail supply companies, from SMEs to large enterprises, active in the design, manufacture, maintenance and renewal of rail transport systems, subsystems and related equipment. UNIFE also brings together national railway industry associations from 11 European countries.



CAF is a member of the Research and Development Group and the UNIFE Standards Regulation Group.

UITP

UITP (Union Internationale des Transports Publics) is the International Association of Public Transport promoting sustainable urban mobility. Founded in 1885, with more than 135 years of history, it is the only global network that brings together all public transport actors and all modes of sustainable transport.

CAF is a member of the R&D-oriented Mobility Innovation Committee and the standardisation-oriented Urban Rail Platform.

UNISIG

Under the umbrella of UNIFE, a recognised stakeholder, UNISIG actively contributes to the activities of the European Union Railway Agency in the field of ERTMS/ETCS technical specifications. UNISIG is composed of nine UNIFE member companies, one of which is CAF.

ECSEL

ECSEL brings together stakeholders from the EU public sector, industry and academic institutions. It supports research, development and innovation in essential applications in electronics. CAF is a member of this EU Joint Undertaking.

VDV

About 600 companies operating public passenger and rail freight transport in Germany are organised in the "Verband Deutscher Verkehrsunternehmen" (VDV = Association of German Transport Companies). The VDV advises and supports its member companies and politicians, supports the exchange of experience and knowledge between members and prepares technical, operational, legal and economic principles.

Solaris is a member of this association.

MAFEX

Mafex, the Spanish Railway Association, is the association that represents the Spanish railway industry and serves this industry by helping companies in their internationalisation processes, as well as by defending the general interests of the associated companies in order to achieve, in cooperation, the highest possible level of competitiveness for them.

CAF is a member of the General Assembly and the Innovation Committee.

RIH Railway Innovation Hub

Railway Innovation Centre with the mission of promoting technology and knowledge in the rail sector at an international level, through generating collaborative R&D projects, commercialising technology and know-how, promoting entrepreneurship and providing specialised services.

CAF is a member of the association.

Information Technology for Public Transport (ITxPT)

The non-profit ITxPT partnership enables open architecture, data accessibility and interoperability between IT systems. ITxPT members develop together IT architecture for public transport and other mobility services, based on standards and best practices.

Solaris is a member of the association.



Hydrogen Europe (NEW - IG)

Leading association representing European industry, national associations and research centres active in the hydrogen and fuel cell sector, who work to accelerate the market introduction of this clean technology in the energy and transport sectors.

Solaris is a member of this association.

European Clean Hydrogen Alliance

This alliance aims for an ambitious deployment of hydrogen technologies by 2030, bringing together renewable and low-carbon hydrogen production, demand in industry, mobility and other sectors, and hydrogen transmission and distribution. With the partnership, the EU aims to consolidate its global leadership in this area, in support of the EU's commitment to achieve carbon neutrality by 2050.

CAF Group has joined this alliance.

BH2C: Basque Hydrogen Corridor

Association with the aim of advancing in the decarbonisation of the energy, industrial, residential and mobility sectors through the generation of a hydrogen ecosystem in the Basque Country based on specific projects and actions, with a public-private collaboration strategy.

CAF Group is a member of this association.

CEIT

CAF collaborates with this technology centre, engaged in research applied to the service of industry. CAF is a member of CEIT's Board of Trustees and participates in its governing bodies as a member of its Strategic Council.

CiC Nanogune

CAF collaborates with CiC Nanogune, a centre for research excellence in nanoscience and nanotechnology, by serving as a member of its board of directors.

Lortek

Lortek is an innovative research centre with a strong expertise in joining technologies. CAF collaborates with Lortek as a member of its Board of Trustees and participates in its governing bodies as a member of its Governing Council.

Tecnalia

CAF is a collaborating partner of the TECNALIA RESEARCH & INNOVATION foundation, an extensive technology centre with a multidisciplinary orientation, and is also a member of its board of trustees and a member of its executive committee.

Foundation for the development of new Hydrogen Technologies in Aragon

Foundation promoting the development of new Hydrogen Technologies and as such, organises, manages and executes all types of actions related to hydrogen as an energy vector, with the aim of generating, storing and transporting hydrogen for its use in fuel cells, transport applications or distributed energy generation.

CAF is a member of the Board of Trustees.



Donostia International Physics Center

CAF collaborates with this centre whose objective is scientific research in the field of basic and applied physics in areas of interest for Basque society and for international scientific development.

CAF is a founding member of the Board of Trustees.

Ikerlan

Ikerlan is a leading knowledge transfer centre specialising in electronics, information and communication technologies; energy and power electronics and advanced manufacturing. CAF collaborates with Ikerlan in R&D projects and in identifying interesting strategic lines of research.

PTNSS

The main objective of the Polish Combustion Engine Scientific Society (PTNSS) is the promotion and development of scientific and technical activity in the field of combustion engines.

Solaris is a member of the association.

AENOR/UNE

The Spanish Association for Standardisation and Certification (AENOR) is an organisation engaged in developing standardisation and certification in all industrial and service sectors.

CAF is well represented in this key standard-setting body.

CEN/CENELEC/IEC

European (CEN, CENELEC) and International (IEC) Standardisation Organisations.

CAF has representatives in 29 working groups.

PKN

The Polish Committee for Standardisation (Polski Komitet Normalizacyjny - PKN) is a national standardisation body responsible for the organisation of standardisation activities.

Solaris is a member of Technical Committee 17 on Vehicles and Road Transport.

Research and innovation committees

CAF is a member of various research and innovation committees such as, for example, the committee organised by the Confederation of Employers and Industries of Spain (CEOE) or that promoted by the Chamber of Commerce, in which discussions are held on the research, development and innovation situation and talks are held with the public authorities and various bodies and entities in relation to R&D&I activities and policies.

Cybersecurity Forums

CAF collaborates in various national and international forums related to cybersecurity. CAF is integrated in CENELEC WG23 for the creation of TS50701, a specific European standard for cybersecurity in the rail sector. It also participates in the UNIFE Cybersecurity Subgroup and in the National Rail Sector Cybersecurity Working Group coordinated by INCIBE, in which RENFE and ADIF also participate.



Promotion of knowledge in collaboration with universities

Tecnun Classroom - CAF

CAF has collaborated with the Tecnun School of Engineering continually for decades. Such collaboration has taken the form of activities such as undertaking collaborative research projects, the joint organisation of courses and seminars, and teaching tasks. On this last point, the permanent presence of CAF engineers on the teaching staff of Tecnun is noteworthy.

CAF Classroom - Mondragon Unibertsitatea (MU)

CAF has had a collaboration agreement with the Higher Polytechnic School of Mondragón for several years, which takes the form of a Collaborative Research and Transfer Programme.

This framework includes collaboration in the design of teaching programmes (participation in teaching and evaluation), definition of projects or design of in-company experiences. The aim of this is to ensure that there are relevant studies aligned with the real needs of society that enhance students' knowledge and professional skills and ultimately promote knowledge transfer.

The Classroom has adequate space and equipment to carry out these functions.

Boards of Cooperative Educational Services of New York

In the United States, CAF USA works with the Boards of Cooperative Educational Services of New York to identify and develop the evolving training and skills needs of professionals.

AGH University of Science and Technology in Krakow

Also, of note in Poland is the doctoral thesis programme implemented by Solaris together with AGH University of Science and Technology in Krakow. The aim of this programme is to create conditions for cooperation between the scientific community and the socio-economic environment, thereby enabling various employees to complete their doctoral thesis under a trilateral agreement between the employees, the university and the company.

Poznań University of Technology (Politechnika Poznańska)

Solaris collaborates with the Poznań University of Technology on key projects such as the ADAS project for the development of driver assistance systems. This collaboration also extends to student internships at Solaris.



6.3 Collaboration in the educational field

[102-13, MA 203, 203-2, MA 413]

CAF remains committed to training future professionals and with this in mind establishes a number of agreements to collaborate with educational institutions or entities that foster youth employment in the area in which it operates.

Educational entities or entities for the promotion of employment

National

- Alecop
- University of Zaragoza Business Foundation
- Novia Salcedo Foundation
- Urola Garaia Vocational Training Centre (UGLE)
- Meka Vocational Training Centre
- Don Bosko lanbide eskola
- Goierri Eskola
- Universidad San Jorge
- National Institute for Stock Exchange Studies
- Carlos III University
- CEU University
- Complutense University

- University of Deusto
- University of Mondragon
- University of Navarra (Tecnun)
- University of Zaragoza
- CEPYME Aragón
- · Lacor training
- University of the Basque Country
- National University of Distance Education (UNED)
- Polytechnic University of Madrid
- Comillas Pontifical University
- Public University of Navarra (UPNA)
- University of Almeria
- University of Lleida
- University of Oviedo

international

- Myerscough College
- University of Sao Paulo
- Mackenzie Presbyterian University
- Edison Institute
- CSS Workforce NY
- Technological Institute of Tláhuac
- Technological Institute of Higher Studies of Cuautitlán
- ISEC Business University

- Technical University of Poznań
- Telecommunication School Complex in Poznań
- Vocational School in Murowana Goślina and Swarzędz
- Vocational School in Środa Wielkopolska
- Automotive School Complex in Poznań
- Automotive School Complex in Poznań
- Higher Vocational Education Stockholm
- Skåne Municipality

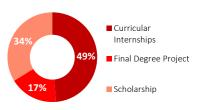
These collaboration agreements can provide access to training programmes for CAF employees, but their main objective is to offer opportunities for transition between education and the world of work through placements at the various CAF Group sites both locally and internationally.

With this objective, the CAF Group encourages managing placements to facilitate completing studies through curricular internships, undertaking final projects for university degrees and master's degrees, as well as scholarships for postgraduates, providing students with their first work experience complemented by training. More than 500 placements have been offered this year. To carry out this activity, both the parent company and some of the Group's subsidiaries collaborate with the Novia Salcedo Foundation with the aim of accompanying young people in their professional integration from a vocation of anticipation and collaboration.

"More than 500 company placements"

Internationalisation Scholarship Programmes

CAF is clearly committed to internationalisation and is aware of the need for people with an international profile. It is considered important to promote this profile in society and, to this end, CAF collaborates annually with the Basque Government in the Global Training scholarships. This programme provides young people with university degrees and higher vocational training with a powerful mechanism that allows them to carry out paid internships in companies and organisations abroad, in activities and projects related to their academic and professional profile for at least six months.





In 2021, international activities promoting scholarships for graduates at CAF Group headquarters have been undertaken in countries such as the Netherlands, Norway, Sweden, Germany and Hungary.

European initiatives coordinated by UNIFE

Similarly, CAF's participation in two European initiatives coordinated by UNIFE in 2021 must be highlighted.

The first of these is called "Hop-on for the Planet", promoted by Europe's main train suppliers, which began in 2020 and ended in 2021. The balance is positive, as it has allowed us to make the sector visible and raise awareness of our industry and its relationship with the promotion of sustainability and technological development, providing a great opportunity for people with STEM training who are looking for innovative jobs that contribute to the decarbonisation of transport. In particular, in 2021, a day organised around the professional opportunities in our sector, promoted by a benchmark organisation in the scientific-technological field was noteworthy.

CAF also continues to participate in the "Staffer" initiative launched by the European Commission which brings 32 partners from throughout the European Union together with their railway community. The railway is one of the main engines of the European strategic objective of smart, ecological and sustainable growth. This has been endorsed by the European Commission defining 2021 as the European Year of Railways. The industry is currently suffering from a considerable lack of expertise, as a large part of its workforce will retire over the next 10 years, just when technological progress will require greater capability. The consortium's aim is to develop a holistic strategy that identifies current and emerging needs regarding competencies, while at the same time cooperating with the industry and vocational and educational training institutions to design specific training and education programmes. They will improve employability and the professional opportunities in the railway industry by establishing trans-European mobility programmes and creating employment practices for students, apprentices and staff. "Staffer" expects to offer human capital solutions at all levels of the railway value chain, covering the needs of both the supply industry and the railway operators community. In 2021, progress has been made in identifying the professional competences most in demand in the future in the sector and the definition of professional profiles.







6.4 Collaboration with social and/or cultural initiatives

[102-13, MA 203, 203-2, MA 413]

In addition to the various initiatives mentioned above, the CAF Group collaborates with public and/or private entities to support social, knowledge and cultural projects that have a positive impact on the communities where it is located.

Below are some of the institutions with which CAF has actively collaborated throughout 2021, contributing to its development.

Collaboration in social activities

SuEskola Foundation

CAF collaborates with this foundation, which is a training centre for fire prevention and extinguishing, using innovative technology with real fire.



Green Dachshund Foundation

Foundation created in 2012 by Solaris Bus&Coach to help the most vulnerable. It aims to help people and animals in need close to the company, implementing aid programmes for children and young people, spreading the culture of animal protection and popularising the volunteer service by involving employees and external stakeholders.



Traffic Calendar

Euromaint cooperates with the publishing house Vita Huset AB in the development of the most extensive traffic education material for children. The traffic calendar aims to inspire schools to work on traffic issues as part of learning about sustainable development. Road safety, health and environmental issues are elements that run throughout the material.





Promotion of culture and linguistics

Bikain Certification

Promoting the use of the Basque language in the Beasain and Irun work centres, standing out by obtaining Bikain certification in the Silver category. This recognition is a certificate of quality in the linguistic management of Basque in the professional environment.

Ikain oslanaren karlutz zuzidorien certificio de causted en La certifon tarxutseben

CAF Award - Elhuyar

Each year CAF, together with the Elhuyar Foundation, awards the CAF-Elhuyar Prize for the promotion of scientific culture in Basque. The aim of these awards is to promote, reward and recognise the dissemination of scientific and technological work carried out in Basque. In 2021, the event took place on 27 April.



Igartza Awards

Founded in 1994 by the city of Beasain, with the support of the CAF company in Beasain and with the help of the ELKAR publishing house, the aim of this initiative is to expand Basque culture and support the work of young writers, through the IGARTZA LITERATURE-CREATION SCHOLARSHIPS for new writers. Creators have been rewarded for 23 consecutive years by getting their books published.



Euskaraldia

Euskaraldia is a mass social exercise lasting fifteen days with the aim of changing oral linguistic habits and making more use of the Basque language. CAF has participated in this initiative since its launch by promoting spaces to express oneself in Basque, called "Arigunes".



The next edition will be held in 2022 and CAF took part in its presentation at the event held on 2 November in Pamplona.

ADDITIONAL INFORMATION

"To report information truthfully, honestly, and with absolute respect for people's integrity and honour, always ensuring the use of clear, responsible language that helps Stakeholders make an informed decision".

> CAF Sustainability Policy 17 December 2020

- 7.1 About this report
- 7.2 Table of contents of the Non-Financial Information Statement
- **7.3** GRI content index
- 7.4 Table of contents in relation to the Global Compact Principles

7.1 About this report

[102-50, 102-52, 102-53, 102-54]

CAF's Sustainability Report is one of the main communication tools in this area and in the relationship with its Stakeholders.

Scope

This report, which covers the period from 1 January to 31 December 2021, is the sixth annual Sustainability Report published by CAF.

The information provided therein covers CAF's activities at Group level. In cases of limitations in scope, coverage or other aspects of the information, appropriate specifications have been made in the chapter itself or in the GRI Content Index. The reasons for omission in these cases have been that the content is not appropriate, as it is not considered material, confidentiality or the data is not currently of sufficient quality to be included in the report, in which case work is being done to improve it.

This report also draws on other reports to report more specifically on certain matters, such as CAF's Consolidated Financial Statements for the year ended 31 December 2021, in this case to reinforce the information in the economic area; or the Annual Corporate Governance Report 2021 to reinforce those issues related to CAF's Corporate Governance Model.

International standards used in preparing this Report

This report has been prepared with reference to the international standards of the Global Reporting Initiative (GRI) in the selected GRI option.

Relevant aspects and participation of stakeholders

CAF maintains an active dialogue with all its stakeholders to identify and respond to issues that are of interest to them. In this regard, the materiality analysis carried out to identify the most relevant aspects to be addressed has been taken into account in preparing this report.

For any clarification, doubt or suggestion related to the report or the subjects included in it, please contact:

esg@caf.net

7.2 Table of contents of the Non-Financial Information Statement

TITLE OF CONTENT	Reference GRI content	PAGE
INTRODUCTION		
Description of the Group's business model	102-1 102-2 102-3 102-4	Consolidated Group Management Report "CAF Group business model and outlook", "Business performance and results".
	102-5 102-6	"Railway segment", "Bus- Solaris segment"
	100.14	134
Description of the policies applied by the Group and the outcome of these policies	103 Management Approach ("MA") indicated in each chapter	See sections I-V
Main risks concerning these matters relating to the Group's activities	102-15	Consolidated Group Management Report "Main risks and uncertainties" 31, 46, 50, 53, 55, 69, 75, 87, 100, 101, 118
I. ENVIRONMENTAL ACTIVITY		, 5, 5, 7, 155, 151, 115
Current and foreseeable effects of the Group's activities on the environment	102-15	34 – 35
and, where applicable, on health and safety	201-2	101
	308-2	73
Environmental certification or assessment procedures	102-11 MA of GRI 307	99
Resources used to prevent environmental risks	(1)	99-100
Application of the precautionary principle	102-11	99
Provisions and guarantees for environmental risks	307-1	100
POLLUTION		
Measures to prevent, reduce or remedy CO_2 emissions which seriously affect the environment, taking into account any form of activity-specific air pollution	MA of GRI 305	102 – 103, 111
CIRCULAR ECONOMY AND WASTE PREVENTION AND MANAGEMENT		
Measures for prevention, recycling, reuse, other forms of recovery and disposal of waste	MA of GRI 301 301-2 MA of GRI 306 306-2 306-3 306-4 306-5	113 – 114 115 – 116
Actions to combat food waste ⁸⁰		
SUSTAINABLE USE OF RESOURCES	MA of CRI 202	
Water consumption and supply according to local constraints	MA of GRI 303 303-2 303-3	114
Consumption of raw materials	301-1	113
Measures adopted to improve the efficiency of raw material use	MA of GRI 301	113 – 114
Direct and indirect energy consumption	302-1	115
Measures adopted to improve energy efficiency and use of renewable energies CLIMATE CHANGE	MA of GRI 302	115
Significant elements of the greenhouse gas emissions resulting from the Group's business	MA of GRI 305 305-1, 305-2	101 – 103
Measures adopted to adapt to the consequences of climate change	MA of GRI 305	101 – 103 105 – 113
Targets set in the medium and long term to reduce greenhouse gas emissions and the means implemented for this purpose	MA of GRI 305 201-2	101 – 103
PROTECTION OF BIODIVERSITY ⁸¹ II. HUMAN RESOURCES EMPLOYMENT		

⁸⁰ This content is not material in relation to the CAF Group's business activity, as concluded from the 2021 materiality analysis.

⁸¹ This content is not material in relation to the CAF Group's business activity, since none of the Group's sites are located in protected spaces in which biodiversity might be particularly damaged.

Total number of employees and breakdown by gender, age, country and	102-8	76
professional category.	100.0	70
Total number and types of employment contracts	102-8	78
Annual average number of permanent, temporary and part-time contracts by gender, age and employee category	102-8	79
	(1)	77
Number of terminations by gender, age and employee category Average remuneration by gender, age and employee category	(1) 102-36	101 – 103
		84 – 85
Gender pay gap Remuneration of identical job positions or average remuneration at the Group	(1) (1)	84 – 85
Remuneration of identical job positions of average remuneration at the Group	(1)	30
Average remuneration of directors and executives	102-35 102-36	Annual Report on the Remuneration of Directors of Listed Companies 2021 Annual Corporate Governance Report of listed Companies 2021
Implementation of disconnection from work measures	(1)	79
Employees with a disability	(1)	87
WORK ORGANISATION		
Organisation of working time	MA of GRI 401	79
Absenteeism figures	(1)	98
Measures to facilitate work-life balance and encourage shared parental	MA of GRI 401	79
responsibility		
HEALTH AND SAFETY	NAA -f CDI 403	
	MA of GRI 403 403-1	
1114		00 05
Healthy and safe working conditions.	403-2	90 – 95
	403-3	
	403-7	
Occupational accidents, in particular the frequency and severity thereof	403-9	95 – 97
LABOUR RELATIONS		
Organisation of labour/management relations	MA of GRI 402	81 – 82
Percentage of employees covered by collective bargaining agreements by country	102-41	82
Assessment of collective agreements, particularly in the field of occupational	403-4	93
health and safety	403 4	
TRAINING		
Training policies implemented	MA of GRI 404	79 – 81
Total number of hours of training by employee category ACCESSIBILITY	404-1	80
Universal accessibility for people with disabilities	MA of GRI 405 and 406	87
EQUALITY	IVIA OI GINI 403 alid 400	87
Measures adopted to promote equal treatment and opportunities for men and	MA of GRI 405	83
women		
Equality plans	MA of GRI 405 and 406	83
Measures adopted to promote employment	MA of GRI 401	77, 83 – 84
Protocols against sexual and gender-based harassment	MA of GRI 405 and 406	83
Integration and universal accessibility for persons with disabilities	MA of GRI 405 and 406	86
Anti-discrimination policy and subara appropriate discretis management policy	MA of GRI 405 and 406	0.2
Anti-discrimination policy and, where appropriate, diversity management policy	406-1	83
III. RESPECT FOR HUMAN RIGHTS		
	102-12	87
	102-16	6 – 7, 36 -37
Application of Human Rights due diligence procedures	102-17	44
	MA of GRI 412	87 - 89
	412-2	88
Prevention of risks of Human Rights violations and, where appropriate,	MA of GRI 412	87 – 89
measures to mitigate, manage and redress any abuses committed		01 - 03
Complaints of violations of human rights	(1)	89
	MA of GRI 407	
Promotion and fulfilment of the provisions of the fundamental conventions of	407-1	
the ILO in relation to respect for freedom of association and the right to	MA of GRI 408	87 – 89
collective bargaining, elimination of forced or compulsory labour and abolition	408-1	139 – 140
of child labour.	MA of GRI 409	
	409-1	
IV. FIGHTING CORRUPTION AND BRIBERY		
	102-16	6 – 7
Measures adopted to prevent corruption and bribery	102-17	44

	MA of GRI 205	36 – 41
	205-2	
	205-3	
	102-16	6 – 7
Anki manana laun daning mananana	102-17	44
Anti-money laundering measures	MA of GRI 205	36 – 41
	205-2	
Contributions to foundations and not-for-profit entities	(1)	38
V. SOCIAL MATTERS		
THE GROUP'S COMMITMENT TO SUSTAINABLE DEVELOPMENT		
	MA of GRI 203	
Impact of the Group's activity on employment and local development	203-2	118 – 128
	204-1	
	MA of GRI 203	
Impact of the Group's activity on local populations and on the territory	203-2	118 – 128
	204-1	
Relationships and dialogue with local community players	102-43	9 – 11
Association or sponsorship activities	102-13	118 – 128
OUTSOURCING AND SUPPLIERS		
Inclusion of social, gender equality and environmental issues in the procurement	NAA (CDI 200 1414	60. 73
policy	MA of GRI 308 and 414	69 – 73
Consideration in relations with suppliers and subcontractors of their social and	MA of GRI 308 and 414	60 73
environmental responsibility	MA OI GRI 308 and 414	69 – 73
	MA of GRI 308 and 414	
Supervision and audit systems and results thereof	308-1	73
	414-1	
CONSUMERS		
	MA of GRI 416	
Consumer health and safety measures	416-1	52 – 57
	MA of GRI 418	
	MA of GRI 416	51 – 52
	416-2	
Complaint systems, grievances received and resolution	MA of GRI 418	54
	418-1	
TAX INFORMATION		
Earnings obtained on a country-by-country basis	(1)	48
Income tax paid	(1)	48
Government grants received	(1)	48
EU Taxonomy		
EU Taxonomy		16 – 20

⁽¹⁾ The content of this statement is reported on the basis of Spanish Non-Financial Information and Diversity Law 11/2018, of 28 December, amending the Spanish Commercial Code, the Consolidated Spanish Limited Liability Companies Law approved by Legislative Royal Decree 1/2010, of 2 July, and Spanish Audit Law 22/2015, of 20 July, without making reference to the GRI standards.

7.3 GRI content index

[102-55]

GRI STANDARD	TITLE OF CONTENT	REFERENCE	PAGE
GENERAL CON	NTENT (2016)		
	HE ORGANISATION		
GRI 102-1	Name of the organisation	Construcciones y Auxiliar de Ferrocarriles, S.A.	134
	Activities, brands, products		Rolling stock segment
GRI 102-2	and services	Consolidated Group Management Report for 2021	Bus segments – Solaris
GRI 102-3	Location of the headquarters	Calle José Miguel Iturrioz, 26, 20,200 Beasain (Guipúzcoa), Spain.	134
		1.1 CAF's Overall Vision and Sustainability	6
GRI 102-4	Location of operations	Consolidated Group Management Report for 2021	Rolling stock segment Bus segments – Solaris
		2021 Annual Corporate Governance Report	Section A.
GRI 102-5	Ownership and legal form	Consolidated Group Financial Statements for 2021	Note 14 a) to the Financial Statements
		1.1 CAF's Overall Vision and Sustainability	6
GRI 102-6	Markets served	Consolidated Group Management Report for 2021	Rolling stock segment Bus segments – Solaris
		4.1 Talent development	76
CDI 102 7	Carla aftha ann i citi	2020 Annual Report	Letter from the Chairman
GRI 102-7	Scale of the organisation	Consolidated Group Management Report for 2021	Business performance and results
	1-f	Consolidated Group Management Report for 2021	Human resources
GRI 102-8	Information on employees and other workers	4.1 Talent development	76
GRI 102-9	Supply chain	3.4 Responsible and sustainable supply chain	69
GRI 102-10	Significant changes in the organisation and its supply chain	Consolidated Group Financial Statements for 2021	Note 2 f), Note 9 and Note 14 a) to the Financial Statements
		5.1 Environmental management	99
GRI 102-11	Precautionary principle or	2021 Annual Corporate Governance Report	Section E.
GKI 102-11	approach	Consolidated Group Management Report for 2021	Main risks and uncertainties
		1.1 CAF's Overall Vision and Sustainability	8, 15
GRI 102-12	External initiatives	3.4 Responsible and sustainable supply chain	69
		4.3 Respect for Human Rights	87
GRI 102-13	Membership of associations	6. The social value of our activity	118 – 128
STRATEGY			
GRI 102-14	Statement from senior decision-makers	2019 Annual Report	Letter from the Chairman
		ESG Equity Story	Letter from the Chairman
		2.2 Risk management Consolidated Group Management Report for 2021	34 – 35 Main risks and
GRI 102-15	Key impacts, risks and	2019 Annual Report	uncertainties Letter from the Chairman
OWI 107-13	opportunities	Annual Corporate Governance Report 2021	Section E.3
		Consolidated Group Management Report for 2021	CAF Group Business Model and Outlook
ETHICS AND II	NTEGRITY		
		1.1 CAF's Overall Vision and Sustainability	6 – 7
GRI 102-16	Values, principles, standards and norms of behaviour	2.1 Good Governance System 2.3 Regulatory Compliance System: Business ethics, prevention of fraud and corruption, and respect for	23 – 33 36 – 37
		competition law	46
		2.4 Fiscal responsibility	46
		Annual Corporate Governance Report 2021	Section F.1.2.
GRI 102-17	Mechanisms for advice and concerns about ethics	2.1 Good Governance System 2.3 Regulatory Compliance System: Business ethics, prevention of fraud and corruption, and respect for competition law	23 – 33 39, 43, 44 - 45
OIN 102-17	CONCCINS ADOUT CUITCS	3.4 Responsible and sustainable supply chain	70
		7.1 About this report Annual Corporate Governance Report 2021	130 Section F.1.2.
GOVERNANCE			
GRI 102-18	Governance structure	Annual Corporate Governance Report 2021	Section C

GRI 102-22	Composition of the highest governing body and its committees	2021 Annual Corporate Governance Report	Section C
		2.1 Good Governance System	28 – 33
GRI 102-23	Chair of the highest governing body	2021 Annual Corporate Governance Report	Section C
GRI 102-24	Nominating and selecting the	2.1 Good Governance System	28 – 33
	highest governing body	Annual Corporate Governance Report 2021	Sections C.1.5, C.1.6,
		2.3 Regulatory Compliance System: Business ethics,	C.1.7, C.1.12 and C.1.19
	Conflicts of interest	prevention of fraud and corruption, and respect for competition law	43
GRI 102-25		Annual Corporate Governance Report 2021	Sections C.1.5, C.1.6, C.1.7, C.1.19 and D.6
		Code of Conduct	Corporate website
		Corporate procedure for handling complaints and internal investigations by the Compliance Committee	Corporate website
GRI 102-26	Role of the highest governance body in the selection of objectives, values and strategy	2.1 Good Governance System	28
GRI 102-28	Performance evaluation of the	2.1 Good Governance System	30 – 31
JIII 10Z-ZO	highest governance body	Annual Corporate Governance Report 2021	C.1.17
	Identification and	Annual Corporate Governance Report 2021	Sections E.5 and E.6.
GRI 102-29	management of economic, environmental and social impacts	Consolidated Group Management Report for 2021	Main risks and uncertainties
		2.1 Good Governance System	32
GRI 102-30	Effectiveness of risk management processes	2.2 Risk management	34
	management processes	Annual Corporate Governance Report 2021	Sections E.5 and E.6.
	Assessment of economic,	Annual Corporate Governance Report 2021	Sections E.5 and E.6.
GRI 102-31	environmental and social	Consolidated Group Management Report for 2021	Main risks and
	issues		uncertainties
	D-1	General Risk Management and Control Policy	Sections 3, 4, 5 and 7
GRI 102-32	Role of the highest governance body in the preparation of the sustainability report	1.1 CAF's Overall Vision and Sustainability 2.1 Good Governance System	31
GRI 102-33	Communication of critical concerns	2.1 Good Governance System	31
		2.1 Good Governance System	30
	Remuneration policies	Remuneration Policy for the Directors of "Construcciones y Auxiliar De Ferrocarriles, S.A."	Corporate website
GRI 102-35		Annual Corporate Governance Report 2021	Sections C.1.13, C.1.14 and C.2.1.
		Annual Report on the Remuneration of Directors of Listed Companies 2021	Corporate website
		2.1 Good Governance System	30
GRI 102-36	Process for determining remuneration	Annual Corporate Governance Report 2021	Sections C.1.13, C.1.14 and C.2.1.
		Annual Report on the Remuneration of Directors of Listed Companies 2021	Corporate website
GRI 102-37	Stakeholder engagement in remuneration	2.1 Good Governance System	30
STAKEHOLDEI	R ENGAGEMENT		
GRI 102-40	List of stakeholder groups	1.2 Value creation and Stakeholders	9 – 11
GRI 102-41	Collective bargaining agreements	4.1 Talent development	81 – 82
	Identification and selection of	1.2 Value creation and Stakeholders	9-11
GRI 102-42	stakeholders		
GRI 102-42 GRI 102-43		1.2 Value creation and Stakeholders	9-11
	stakeholders Approach to Stakeholder	1.2 Value creation and Stakeholders 1.2 Value creation and Stakeholders	9 – 11 9 – 11
	stakeholders Approach to Stakeholder		

GRI 101-46 GRI 101-47 Late of material tropics GRI 101-47 Late of material tropics GRI 101-47 Late of material tropics GRI 101-49 Late of most recent report GRI 101-50	GRI 102-45	Entities included in the consolidated financial statements	Consolidated Group Financial Statements for 2021	Note 2 f) and Note 9 to the Financial Statements.
GRI 102-48 Restatement of information Does not apply. 136 GRI 102-50 Reporting period 7.1 About this report 130 GRI 102-50 Reporting period 7.1 About this report 130 GRI 102-51 Date of most recent report 140 GRI 102-52 Reporting cycle 7.1 About this report 130 GRI 102-52 Reporting cycle 7.1 About this report 130 GRI 102-53 Contact point for questions 7.1 About this report 130 GRI 102-54 the report in accordance with 140 GRI 102-55 GRI content index 7.1 About this report 130 GRI 102-55 GRI content index 7.3 GRI content index 135 GRI 102-55 GRI content index 7.3 GRI content index 135 GRI 102-56 External assurance No external assurance has been performant beyond the Non-financial information Statement in accordance with 136 GRI 102-56 External assurance Non-financial information Statement in accordance with 136 GRI 102-56 Daternal assurance Non-financial information Statement in accordance with 136 GRI 102-56 Daternal assurance Non-financial information Statement in accordance with 136 GRI 102-56 Daternal assurance Non-financial information Statement in accordance with 136 GRI 102-56 Daternal assurance Non-financial information Statement in accordance with 136 GRI 102-56 Daternal assurance Non-financial information Statement in accordance with 136 GRI 103 Management Approach Report 2021 GRI 103 Management Approach Statements for 2021 Financial Inglications and other received from the government Processing Non-financial Statements for 2021 Financial Inglication Statements Information Statements for 2021 GRI 103 Management Approach Statement Statement Statements St	GRI 102-46	9 .	1.3 Materiality	12 – 13
GRI 102-50 Larges in reporting GRI 102-50 Date of most recent report GRI 102-51 Date of most recent report GRI 102-51 Date of most recent report GRI 102-53 Contact point for questions GRI 102-53 Contact point for questions GRI 102-53 Statement of prosperation of the GRI 102-55 GRI content index GRI 102-55 GRI content index GRI 102-56 External assurance No external assurance has been performed beyond the Non-Financial Information Statement in accordance with 136 GRI 102-56 External assurance No external assurance has been performed beyond the Non-Financial Information Statement in accordance with 136 GRI 102-56 External assurance No external assurance has been performed beyond the Non-Financial Information Statement in accordance with 136 GRI 102-56 External assurance No external assurance has been performed beyond the Non-Financial Information Statement in accordance with 136 GRI 102-56 External assurance No external assurance has been performed beyond the Non-Financial Information Statement in accordance with 136 GRI 102-56 External assurance has been performed beyond the Non-Financial Information Statement in accordance with the Consolidated Group Management 13, Business performan and results GRI 201-2 other financial Information Statement in accordance with the consolidated Group Management 13, Business performan and results GRI 201-2 other financial discrete change Defined benefit plan obligations and other retirement plans GRI 201-3 Financial assistance received from the government GRI 201-4 Financial assistance received from the government Descript and equal opportunities (2016) GRI 103 Management Approach Ratios of standard centry levels GRI 201-1 Variable of the Consolidated Group Financial Statements for 2021 GRI 201-2 Statement from the government The statistic of all CAI employees are established in accordance with the collective bragating agreements in more control of the Notes to the Financial Statements of all CAI employees are established in accordance with the collective bragating agr	GRI 102-47	List of material topics	1.3 Materiality	13
GRI 102-50 Larges in reporting GRI 102-50 Date of most recent report GRI 102-51 Date of most recent report GRI 102-51 Date of most recent report GRI 102-53 Contact point for questions GRI 102-53 Contact point for questions GRI 102-53 Statement of prosperation of the GRI 102-55 GRI content index GRI 102-55 GRI content index GRI 102-56 External assurance No external assurance has been performed beyond the Non-Financial Information Statement in accordance with 136 GRI 102-56 External assurance No external assurance has been performed beyond the Non-Financial Information Statement in accordance with 136 GRI 102-56 External assurance No external assurance has been performed beyond the Non-Financial Information Statement in accordance with 136 GRI 102-56 External assurance No external assurance has been performed beyond the Non-Financial Information Statement in accordance with 136 GRI 102-56 External assurance No external assurance has been performed beyond the Non-Financial Information Statement in accordance with 136 GRI 102-56 External assurance has been performed beyond the Non-Financial Information Statement in accordance with the Consolidated Group Management 13, Business performan and results GRI 201-2 other financial Information Statement in accordance with the consolidated Group Management 13, Business performan and results GRI 201-2 other financial discrete change Defined benefit plan obligations and other retirement plans GRI 201-3 Financial assistance received from the government GRI 201-4 Financial assistance received from the government Descript and equal opportunities (2016) GRI 103 Management Approach Ratios of standard centry levels GRI 201-1 Variable of the Consolidated Group Financial Statements for 2021 GRI 201-2 Statement from the government The statistic of all CAI employees are established in accordance with the collective bragating agreements in more control of the Notes to the Financial Statements of all CAI employees are established in accordance with the collective bragating agr	GRI 102-48	Restatement of information	Does not apply.	136
GRI 102-51 Date of most recent report GRI 102-52 Gental paint for questions GRI 102-53 Gental paint for questions GRI 102-53 Gental paint for questions Statement of preparation of the GRI Standards GRI 102-55 GRI content index 7.1 About this report Statement of preparation of the GRI Standards No external assurance has been performed beyond the Non-Financial Information Statement in accordance with 136 GRI 102-56 Faternal assurance No external assurance has been performed beyond the Non-Financial Information Statement in accordance with 136 GRI 102-56 Faternal assurance No external assurance has been performed beyond the Non-Financial Information Statement in accordance with 136 GRI 102-56 Faternal assurance Non-Financial Information Statement in accordance with 136 GRI 102-56 Faternal assurance Non-Financial Information Statement in accordance with the GRI Statements of the Non-Financial Information Statement in accordance with the GRI Statements of the Non-Financial Information Statements of the Non-Financial Information Statements of the Non-Financial Statements of the Non-Financial Statements for 2021 Financial Information and other risks and opportunities due to climate change Defined benefit plan obligations and other risks and opportunities of the Non-Financial Statements for 2021 Financial Information Stat	GRI 102-49	Changes in reporting		136
GRI 102-51 Date of most recent report GRI 102-52 Gental paint for questions GRI 102-53 Gental paint for questions GRI 102-53 Gental paint for questions Statement of preparation of the GRI Standards GRI 102-55 GRI content index 7.1 About this report Statement of preparation of the GRI Standards No external assurance has been performed beyond the Non-Financial Information Statement in accordance with 136 GRI 102-56 Faternal assurance No external assurance has been performed beyond the Non-Financial Information Statement in accordance with 136 GRI 102-56 Faternal assurance No external assurance has been performed beyond the Non-Financial Information Statement in accordance with 136 GRI 102-56 Faternal assurance Non-Financial Information Statement in accordance with 136 GRI 102-56 Faternal assurance Non-Financial Information Statement in accordance with the GRI Statements of the Non-Financial Information Statement in accordance with the GRI Statements of the Non-Financial Information Statements of the Non-Financial Information Statements of the Non-Financial Statements of the Non-Financial Statements for 2021 Financial Information and other risks and opportunities due to climate change Defined benefit plan obligations and other risks and opportunities of the Non-Financial Statements for 2021 Financial Information Stat	GRI 102-50	Reporting period	7.1 About this report	130
GRI 102-52 Reparting cycle GRI 102-53 Tourist point for questions regarding the report Statement of proparation of GRI 102-54 the report in accordance with the GRI Standards GRI 102-55 GRI content index 7.1 About this report 130 GRI 102-55 GRI content index 7.3 GRI content index 135 GRI 102-56 External assurance No retarnal assurance has been performed beyond the Table (102-56 External assurance) GRI 102-56 External assurance No retarnal assurance has been performed beyond the No retarnal assurance has been performed beyond the No retarnal assurance has been performed beyond the Table (102-10) GRI 103 Management Approach Report 2021 Financial Implications and other retarnement plans obligations and other retarnement plans Obligations and other retarnement plans GRI 201-3 Consolidated Group Financial Statements for 2021 GRI 201-4 Financial assistance received from the government Diversity and equal opportunities (2016) GRI 103 Management Approach Ratios of standard entry level wage by gender compared to local minimum wage The salaries of all CAF employees are established in accordance with the collective bargaining agreements in from the government The salaries of all CAF employees are established in accordance with the collective bargaining agreements in from together with the renumeration regulations spicial in example to the management Approach Indirect economic impacts (2016) GRI 103 Management Approach Anagement Approach Anagement Approach Anagement Approach Anagement Approach Communication and training Communication and training Communication and training Communication and training Communication policies and procedures An Accordance with the dremuneration regulations and procedures An Accordance with the dremuneration procedure of the them and accordance with the promote the minim				136
GRI 102-53 Contact point for questions 7.1 About this report 130 GRI 102-54 Statement of preparation of the report in accordance with the GRI Standards 7.3 Against the GRI 102-55 GRI content index 7.3 Against the GRI 102-56 External assurance No external assurance has been performed beyond the Non-financial Information Statement in accordance with 136 GRI 102-56 External assurance No external assurance No external assurance with 1/2/018. SPECIFICONTENTS SPECIFICONTENTS CATEGORIE-CONTENTS CATEGORIE-CONTENTS Financial implications and other risks and apportunities due to climate change Defined benefit plan obligations and other retrement plans obligations and other retrement plans GRI 201-3 obligations and other retrement plans Financial Implications and from the government Plans obligations and other retrement plans GRI 201-4 Financial assistance received from the government Plans obligations and other received from the government Plans obligations and other received from the government Plans obligations and plans obligation an				
GRI 102-56 GRI content index 7.3, GRI content index 135 GRI 102-57 GRI content index 7.3, GRI content index 135 GRI 102-58 External assurance No-external assurance has been performed beyond the No-external assurance has been performed beyond the No-external assurance in accordance with 136 SPECIFIC CONTENTS CATEGORY: ECONOMY CECONOMY CECONOMY CECONOMY CECONOMY Financial implications and other retirement plans Defined benefit plan obligations and other retirement plans GRI 201-3 Defined benefit plan obligations and other retirement plans GRI 201-4 Financial assistance received from the government Diversity and equal opportunities (2016) GRI 103 Management Approach Ratios of standard entry level wage by gender compared to local minimum wage in immimum established in accordance with the collective bargaining agreements in force together with the remuncation regulations applicable in each of them, always being higher than the immimum wage order. Indirect economic impacts (2016) GRI 203-2 Significant indirect economic impacts (2016) GRI 204-1 Management Approach GRI 204-1 Proportion of spending on local suppliers Anti-corruption (2016) GRI 205-2 Communication and training and procedures Communica		Contact point for questions regarding the report		
No external assurance No external assurance Non-Financial Information Statement in accordance with 136	GRI 102-54	the report in accordance with	7.1 About this report	130
SPECIFIC CONTENTS CATECORY SECONOM CATEGORY SECONOM CATEGORY SECONOM CATEGORY SECONOM CATEGORY SECONOM CATEGORY SECONOM CATEGORY SECONOM CONTROL OF THE PROPER SECONOM Financial Implications and object other risks and opportunities due to climate change Defined benefit plan obligations and other retirement plans GRI 201-3 obligations and other retirement plans GRI 201-4 Financial assistance received from the government Diversity and equal opportunities (2016) GRI 103 Management Approach Ratios of standard entry level wage by gender compared to local minimum wage GRI 202-1 wage by gender compared to local minimum wage GRI 203-2 Significant indirect economic impacts (2016) GRI 103 Management Approach Anti-corruption (2016) GRI 103 Management Approach Anti-corruption (2016) GRI 103 Management Approach Indirect economic impacts (2016) GRI 205-2 Communication and training about anti-corruption policies and procedures Indirect economic impacts (2016) GRI 205-2 Communication and training about anti-corrup	GRI 102-55	GRI content index	7.3. GRI content index	135
CATECORY ECONOMY Committee Formance (2016)	GRI 102-56	External assurance	Non-Financial Information Statement in accordance with	136
Consomic performance (2016) GRI 103	SPECIFIC CON	TENTS		
Consomic performance (2016) GRI 103	CATEGORY: E	CONOMY		
GRI 201-2	Economic per	formance (2016)		
GRI 201-2 other risks and opportunities due to climate change Defined benefit plan obligations and other retirement plans GRI 201-3 Financial assistance received from the government Diversity and equal opportunities (2015) GRI 103 Management Approach GRI 202-1 Management Approach Indirect economic impacts (2016) GRI 203 Significant indirect economic impacts (2016) GRI 103 Management Approach Indirect economic impacts (2016) GRI 103 Management Approach Anti-corruption (2015) GRI 103 Management Approach Anti-corruption (2015) GRI 103 Management Approach GRI 202-1 Significant indirect economic impacts and operation of spending on local suppliers Anti-corruption (2015) GRI 103 Management Approach GRI 203-2 Communication and training about anti-corruption policies and procedures GRI 205-3 Confirmed cases of corruption and measures taken GRI 205-3 Confirmed cases of corruption and measures taken Consolidated Group Financial Statements for 2021 Note 15, Note 16 and Note 20 of the Financial Statements of the Financial Statements of the Financial Statements of the Financial Statements of 2021 Note 15, Note 16 and Note 20 of the Financial Statements of the Financial Statements of the Financial Statements of 2021 Statements of 2016 13, Materiality + 4.2 Diversity and equal opportunities The salaries of all CAF employees are established in accordance with the collective bargaining agreements in force together with the remuneration regulations applications applicately wage by gender compared to local minimum established by law and guaranteeing equitable processing by setting salary conditions regardless of gender. Indirect economic impacts (2016) GRI 203 Management Approach 1.3 Materiality + 6. The social value of our activity 118 – 128 GRI 204-1 Proportion of spending on local suppliers 1.3 Materiality + 2.3 Regulatory Compliance System: Business ethics, prevention of fraud and corruption, and respect for competition law 2.3 Regulatory Complian		•		•
GRI 201-3 obligations and other retirement plans GRI 201-4 Financial assistance received from the government Diversity and equal opportunities (2016) GRI 103 Management Approach GRI 202-1 wage by gender compared to local minimum wage Indirect economic impacts (2016) GRI 103 Management Approach GRI 204-1 Proportion of spending on local suppliers Anti-corruption (2016) GRI 103 Management Approach GRI 204-1 Proportion of spending on local suppliers Anti-corruption (2016) GRI 103 Management Approach GRI 205-2 Appliers Anti-corruption (2016) GRI 103 Management Approach GRI 205-2 Communication and training about anti-corruption policies and procedures GRI 205-3 Confirmed cases of corruption and measures taken GRI 205-3 Confirmed cases of corruption and measures taken Consolidated Group Financial Statements for 2021 Consolidated Group Financial Statements for 2021 Note 15, Note 16 and N 22 d) to the Financial Statements. Note 15, Note 16 and N 22 d) to the Financial Statements. Note 15, Note 16 and N 22 d) to the Financial Statements. Note 15, Note 16 and N 22 d) to the Financial Statements. Statements. Note 15, Note 16 and N 22 d) to the Financial Statements. Statements. Note 15, Note 16 and N 22 d) to the Financial Statements. Statements. Note 15, Note 16 and N 22 d) to the Financial Statements. Statements. Note 15, Note 16 and N 22 d) to the Financial Statements for 2021 deplications and sustainal equations and exact and accordance with the collective bargaining agreements in force together with the reductive bargaining agreements in force together with the reductive bargaining agreements in force together with t	GRI 201-2	other risks and opportunities	5.2 Climate strategy	
GRI 201-4 Hinancial assistance received from the government processity and equal opportunities (2016) GRI 103 Management Approach Ratios of standard entry level wage by gender compared to local minimum wage Indirect economic impacts (2016) GRI 203-2 Significant indirect economic impacts (2016) GRI 203-2 Significant indirect economic impacts (2016) GRI 103 Management Approach GRI 203-1 Competition of spending on local suppliers Anti-corruption (2016) GRI 204-1 Communication and training about anti-corruption policies and procedures GRI 205-3 Confirmed cases of corruption and measures taken Consolidated Group Financial Statements for 2021 22 d) to the Financial Statements. Consolidated Group Financial Statements for 2021 22 d) to the Financial Statements. Consolidated Group Financial Statements for 2021 22 d) to the Financial Statements. 13, Materiality + 4.2 Diversity and equal opportunities 213, 83 – 86 The salaries of all CAF employees are established in accordance with the collective bargaining agreements in force together with the remuneration regulations applicable in each of them, always being higher than the 137 force together with the remuneration regulations applicable in each of them, always being higher than the 137 force together with the remuneration regulations applicable in each of them, always being higher than the 137 In a management of the processing by setting salary conditions regardless of gender. Business ethics, prevention of our activity 13, 118 – 128 In a Materiality + 3.4 Responsible and sustainable supply chain 13, 69 – 73 In a Materiality + 3.4 Responsible and sustainable supply chain 73 In a Materiality + 2.3 Regulatory Compliance System: Business ethics, prevention of fraud and corruption, and respect for competition law 2.3 Regulatory Compliance System: Business ethics, prevention of mand and corruption, and respect for competition law 2.3 Regulatory Compliance System: Business ethics, prevention of mand and corruption, and respect for competition law 3.8	GRI 201-3	obligations and other	Consolidated Group Financial Statements for 2021	Note 16 and Note 20 of the Notes to the
CRI 103 Management Approach 1.3 Materiality + 4.2 Diversity and equal opportunities 13, 83 – 86	GRI 201-4		Consolidated Group Financial Statements for 2021	22 d) to the Financial
The salaries of all CAF employees are established in accordance with the collective bargaining agreements in force together with the remuneration regulations applicable in each of them, always being higher than the minimum established by law and guaranteeing equitable processing by setting salary conditions regardless of gender. Indirect economic impacts (2016) GRI 103 Management Approach GRI 203-2 Significant indirect economic impacts Frocurement practices (2016) GRI 103 Management Approach GRI 204-1 Proportion of spending on local suppliers Anti-corruption (2016) GRI 103 Management Approach GRI 204-1 Proportion of spending on local suppliers Anti-corruption (2016) GRI 103 Management Approach GRI 205-2 Communication and training about anti-corruption policies and procedures GRI 205-2 Confirmed cases of corruption and measures taken The salaries of all CAF employees are established in accordance with the remuneration regulations or force together with the remuneration regulations of procedures with the remuneration regulations of papeling in the remuneration regulations of applicable in each of them, always being higher than the minimum established by law and guaranteeing equitable processing by setting salary conditions regardless of general. 137 138 Alteriality + 6. The social value of our activity 118 – 128 138 – 128 139 – 73 13, 69 – 73 23 Regulatory Compliance System: Business ethics, prevention of fraud and corruption, and respect for competition law 23. Regulatory Compliance System: Business ethics, prevention of fraud and corruption, and respect for competition law 23. Regulatory Compliance System: Business ethics, prevention of fraud and corruption, and respect for competition law 23. Regulatory Compliance System: Business ethics, prevention of fraud and corruption, and respect for competition law	Diversity and	equal opportunities (2016)		
accordance with the collective bargaining agreements in force together with the remuneration regulations applicable in each of them, always being higher than the minimum wage by gender compared to local minimum wage applicable in each of them, always being higher than the minimum established by law and guaranteeing equitable processing by setting salary conditions regardless of gender. Indirect economic impacts (2016) GRI 103 Management Approach 1.3 Materiality + 6. The social value of our activity 118 – 128 Procurement practices (2016) GRI 103 Management Approach 1.3 Materiality + 3.4 Responsible and sustainable supply chain 73 GRI 204-1 Proportion of spending on local suppliers Anti-corruption (2016) GRI 103 Management Approach 1.3 Materiality + 2.3 Regulatory Compliance System: Business ethics, prevention of fraud and corruption, and respect for competition law 2.3 Regulatory Compliance System: Business ethics, prevention of fraud and corruption, and respect for competition law 2.1 Regulatory Compliance System: Business ethics, prevention of fraud and corruption, and respect for competition law 2.1 Regulatory Compliance System: Business ethics, prevention of fraud and corruption, and respect for competition law 2.1 Regulatory Compliance System: Business ethics, prevention of fraud and corruption, and respect for competition law 2.1 Regulatory Compliance System: Business ethics, prevention of fraud and corruption, and respect for competition law 2.1 Regulatory Compliance System: Business ethics, prevention of fraud and corruption, and respect for competition law 2.2 Regulatory Compliance System: Business ethics, prevention of fraud and corruption, and respect for competition law 2.3 Regulatory Compliance System: Business ethics, prevention of fraud and corruption, and respect for competition law 2.3 Regulatory Compliance System: Business ethics, prevention of fraud and corruption, and respect for competition law 2.3 Regulatory Compliance System: Business ethics, prevention of fraud and corruption, and res	GRI 103	Management Approach	<u> </u>	13, 83 – 86
Indirect economic impacts (2016) GRI 103 Management Approach GRI 203-2 Significant indirect economic impacts GRI 204-1 Significant indirect economic impacts GRI 103 Management Approach GRI 103 Management Approach GRI 204-1 Proportion of spending on local suppliers Anti-corruption (2016) GRI 103 Management Approach GRI 103 Management Approach GRI 205-2 Significant indirect economic impacts GRI 205-2 Significant indirect economic impacts GRI 205-3 Confirmed cases of corruption and measures taken 1.3 Materiality + 3.4 Responsible and sustainable supply chain 73 3.4 Responsible and sustainable supply chain 73 1.3 Materiality + 2.3 Regulatory Compliance System: Business ethics, prevention of fraud and corruption, and respect for competition law 2.3 Regulatory Compliance System: Business ethics, prevention of fraud and corruption, and respect for competition law 2021 Annual Corporate Governance Report 2.3 Regulatory Compliance System: Business ethics, prevention of fraud and corruption, and respect for competition law 2021 Annual Corporate Governance Report 2.3 Regulatory Compliance System: Business ethics, prevention of fraud and corruption, and respect for competition law 2021 Annual Corporate Governance Report 2.3 Regulatory Compliance System: Business ethics, prevention of fraud and corruption, and respect for competition law	GRI 202-1	wage by gender compared to	accordance with the collective bargaining agreements in force together with the remuneration regulations applicable in each of them, always being higher than the minimum established by law and guaranteeing equitable processing by setting salary conditions regardless of	137
GRI 203-2 Significant indirect economic impacts Procurement practices (2016) GRI 103 Management Approach GRI 204-1 Proportion of spending on local suppliers Anti-corruption (2016) GRI 103 Management Approach GRI 205-2 Communication and training about anti-corruption policies and procedures GRI 205-3 Confirmed cases of corruption and measures taken GRI 205-3 Confirmed cases of corruption and measures taken GRI 205-8 Significant indirect economic impacts 6. The social value of our activity 1.3 Materiality + 3.4 Responsible and sustainable supply chain 73 13, 69 – 73 14, 69 – 73 15, 69 – 73 16, 74 17, 84 18, 95 – 73 18, 96 – 73 19, 100 19, 100 100 100 100 100 100 100 100	Indirect econo	omic impacts (2016)		
Procurement practices (2016) GRI 103 Management Approach GRI 204-1 Proportion of spending on local suppliers Anti-corruption (2016) GRI 103 Management Approach GRI 205-2 Communication and training about anti-corruption policies and procedures GRI 205-3 Confirmed cases of corruption and measures taken 6. The social value of our activity 1.3 Materiality + 3.4 Responsible and sustainable supply than 13, 69 – 73 1.3 Materiality + 2.3 Regulatory Compliance System: Business ethics, prevention of fraud and corruption, and respect for competition law 2.3 Regulatory Compliance System: Business ethics, prevention of fraud and corruption, and respect for competition law 2.3 Regulatory Compliance System: Business ethics, prevention of fraud and corruption, and respect for competition law 3.4 Responsible and sustainable supply than 13, 69 – 73 1.3 Materiality + 2.3 Regulatory Compliance System: Business ethics, prevention of fraud and corruption, and respect for competition law 2.3 Regulatory Compliance System: Business ethics, prevention of fraud and corruption, and respect for competition law 3.4 Responsible and sustainable supply than 13, 69 – 73 3.5 Regulatory Compliance System: Business ethics, prevention of fraud and corruption, and respect for competition law 3.4 Responsible and sustainable supply than 13, 69 – 73 3.6 Provided P	GRI 103	Management Approach	1.3 Materiality + 6. The social value of our activity	13, 118 – 128
Procurement practices (2016) GRI 103 Management Approach GRI 204-1 Proportion of spending on local suppliers Anti-corruption (2016) GRI 103 Management Approach GRI 205-2 Communication and training about anti-corruption policies and procedures GRI 205-3 Confirmed cases of corruption and measures taken 1.3 Materiality + 2.3 Regulatory Compliance System: Business ethics, prevention of fraud and corruption, and respect for competition law 2.3 Regulatory Compliance System: Business ethics, prevention of fraud and corruption, and respect for competition law 2.3 Regulatory Compliance System: Business ethics, prevention of fraud and corruption, and respect for competition law 2.3 Regulatory Compliance System: Business ethics, prevention of fraud and corruption, and respect for competition law 2.3 Regulatory Compliance System: Business ethics, prevention of fraud and corruption, and respect for competition law 2.3 Regulatory Compliance System: Business ethics, prevention of fraud and corruption, and respect for competition law	GBI 203 3	Significant indirect economic	6. The social value of our activity	118 – 128
GRI 204-1 Proportion of spending on local suppliers Anti-corruption (2016) GRI 103 Management Approach GRI 204-1 Proportion of spending on local suppliers 3.4 Responsible and sustainable supply chain 73 Anti-corruption (2016) GRI 103 Management Approach Management Approach Communication and training about anti-corruption policies and procedures GRI 205-3 Confirmed cases of corruption and measures taken Anti-corruption (2016) 1.3 Materiality + 2.3 Regulatory Compliance System: Business ethics, prevention of fraud and corruption, and respect for competition law 2.3 Regulatory Compliance System: Business ethics, prevention of fraud and corruption, and respect for competition law 2.3 Regulatory Compliance System: Business ethics, prevention of fraud and corruption, and respect for competition law 2.3 Regulatory Compliance System: Business ethics, prevention of fraud and corruption, and respect for competition law 3.4 Responsible and sustainable supply chain 73 Anti-corruption (2016) 1.3 Materiality + 2.3 Regulatory Compliance System: Business ethics, prevention of fraud and corruption, and respect for competition law 3.4 Responsible and sustainable supply chain 73 Anti-corruption (2016) 2.3 Regulatory Compliance System: Business ethics, prevention of fraud and corruption, and respect for competition law		•	S. The social value of our activity	110 120
GRI 204-1 Proportion of spending on local suppliers 3.4 Responsible and sustainable supply chain 73 Anti-corruption (2016) GRI 103 Management Approach Business ethics, prevention of fraud and corruption, and respect for competition law Communication and training about anti-corruption policies and procedures GRI 205-3 Confirmed cases of corruption and measures taken Chain State of Chain Sta	Procurement	practices (2016)		
Anti-corruption (2016) GRI 103 Management Approach Communication and training about anti-corruption policies and procedures GRI 205-3 Confirmed cases of corruption and measures taken 3.4 Responsible and sustainable supply chain 73 1.3 Materiality + 2.3 Regulatory Compliance System: Business ethics, prevention of fraud and corruption, and respect for competition law 2.3 Regulatory Compliance System: Business ethics, prevention of fraud and corruption, and respect for competition law 2.3 Regulatory Compliance System: Business ethics, prevention of fraud and corruption, and respect for competition law 3.4 Responsible and sustainable supply chain 73 1.3 Materiality + 2.3 Regulatory Compliance System: Business ethics, prevention of fraud and corruption, and respect for competition law 3.4 Responsible and sustainable supply chain 73 1.3 Materiality + 2.3 Regulatory Compliance System: Business ethics, prevention of fraud and corruption, and respect for competition law 3.4 Responsible and sustainable supply chain 73 1.3 Materiality + 2.3 Regulatory Compliance System: Business ethics, prevention of fraud and corruption, and respect for competition law 3.4 Responsible and sustainable supply chain 73 3.5 A Responsible and Sustainable supply chain 73 3.6 - 41 3.7 A Regulatory Compliance System: Business ethics, prevention of fraud and corruption, and respect for competition law 3.8 A Responsible and Sustainable supply chain 84 3.8 A Responsible and Sustainable supply chain 84 3.9 A Responsible and Sustainable supply chain 84 3.9 A Responsible and Sustainable supply chain 84 3.9 A Responsible and Sustainable Susta	GRI 103			13, 69 – 73
GRI 205-2 Management Approach Communication and training about anti-corruption policies and procedures GRI 205-3 Confirmed cases of corruption and measures taken 1.3 Materiality + 2.3 Regulatory Compliance System: Business ethics, prevention of fraud and corruption, and respect for competition law 2.3 Regulatory Compliance System: Business ethics, prevention of fraud and corruption, and respect for competition law 2.3 Regulatory Compliance System: Business ethics, prevention of fraud and corruption, and respect for competition fraud and corruption, and respect for competition law 38	GRI 204-1		3.4 Responsible and sustainable supply chain	73
GRI 205-2 GRI 205-3 Management Approach Business ethics, prevention of fraud and corruption, and respect for competition law 2.3 Regulatory Compliance System: Business ethics, prevention of fraud and corruption, and respect for competition law 2.3 Regulatory Compliance System: Business ethics, prevention of fraud and corruption, and respect for competition law 2021 Annual Corporate Governance Report 2.3 Regulatory Compliance System: Business ethics, prevention of fraud and corruption, and respect for competition law 38 Confirmed cases of corruption and measures taken Section F.1.2.	Anti-corruption	on (2016)		
GRI 205-2 about anti-corruption policies and procedures prevention of fraud and corruption, and respect for competition law 2021 Annual Corporate Governance Report Section F.1.2. Confirmed cases of corruption and measures taken Competition law 38	GRI 103	Management Approach	Business ethics, prevention of fraud and corruption,	13, 36 – 41
GRI 205-3 Confirmed cases of corruption and measures taken Confirmed cases of corruption and measures taken Confirmed cases of corruption and measures taken Competition law 2.3 Regulatory Compliance System: Business ethics, prevention of fraud and corruption, and respect for competition law 38	GRI 205-2	about anti-corruption policies	prevention of fraud and corruption, and respect for competition law	
GRI 205-3 Confirmed cases of corruption prevention of fraud and corruption, and respect for competition law 38		·	·	Section F.1.2.
Unfair Competition (2016)	GRI 205-3	•	prevention of fraud and corruption, and respect for	38
	Unfair Compe	tition (2016)		

GRI 103	Management Approach	1.3 Materiality + 2.3 Regulatory Compliance System: Business ethics, prevention of fraud and corruption, and respect for competition law	13.41 – 43
GRI 206-1	Legal actions for anti- competitive behaviour, anti- trust and monopoly practices	Consolidated Group Financial Statements for 2021	Note 12 a), Note 20 and Note 26 a) to the Financial Statements
Taxation (2019)			10.10.10
GRI 103 GRI 207-1	Management Approach Tax approach	1.3 Materiality + 2.4 Fiscal responsibility 2.4 Fiscal responsibility	13, 46 – 47 46
GRI 207-2	Tax governance, control and risk management	2.4 Fiscal responsibility 2.4 Fiscal responsibility	47
GRI 207-3	Stakeholder engagement and management of concerns related to tax	2.4 Fiscal responsibility	47
CATEGORY: ENV			
Materials (2016)		1214 - 17 - 546	
GRI 103	Management Approach	1.3 Materiality + 5.4 Circular economy and sustainable use of resources	13, 113 – 114
GRI 301-1	Materials used by weight or volume	5.4 Circular economy and sustainable use of resources	113
Energy (2016)			
GRI 103	Management Approach	1.3 Materiality. + 5.4 Circular economy and sustainable use of resources	13, 115
GRI 302-1	Energy consumption within the organisation	5.4 Circular economy and sustainable use of resources	115
Water and efflue	ents (2018)		
GRI 103	Management Approach	1.3 Materiality + 5.4 Circular economy and sustainable use of resources	13, 114
GRI 303-1	Interactions with water as a shared resource	5.4 Circular economy and sustainable use of resources	114
GRI 303-2	Management of water discharge-related impacts	5.4 Circular economy and sustainable use of resources	114
GRI 303-3	Water extraction	5.4 Circular economy and sustainable use of resources	114
Emissions (2016) GRI 103	Management Approach	1.3 Materiality + 5.3 Climate strategy	13, 102 – 103
GRI 305-1	Direct (Scope 1) GHG	5.3 Climate strategy	103
	emissions Energy indirect (Scope 2) GHG	5.3 Climate strategy	
GRI 305-2	• , , ,		103
	emissions		103
GRI 305-2 Waste (2020) GRI 103	• , , ,	1.3 Materiality + 5.4 Circular economy and sustainable use of resources	13, 115 – 116
Waste (2020)	emissions	1.3 Materiality + 5.4 Circular economy and sustainable	
Waste (2020) GRI 103	emissions Management Approach Waste generation and significant waste related impacts Management of significant	1.3 Materiality + 5.4 Circular economy and sustainable use of resources	13, 115 – 116
Waste (2020) GRI 103 GRI 306-1	emissions Management Approach Waste generation and significant waste related impacts	1.3 Materiality + 5.4 Circular economy and sustainable use of resources 5.4 Circular economy and sustainable use of resources	13, 115 – 116 116
Waste (2020) GRI 103 GRI 306-1 GRI 306-2	emissions Management Approach Waste generation and significant waste related impacts Management of significant waste-related impacts Waste generated Wastes not destined for	1.3 Materiality + 5.4 Circular economy and sustainable use of resources 5.4 Circular economy and sustainable use of resources 5.4 Circular economy and sustainable use of resources	13, 115 – 116 116 116
Waste (2020) GRI 103 GRI 306-1 GRI 306-2 GRI 306-3	emissions Management Approach Waste generation and significant waste related impacts Management of significant waste-related impacts Waste generated	1.3 Materiality + 5.4 Circular economy and sustainable use of resources	13, 115 – 116 116 116 116
Waste (2020) GRI 103 GRI 306-1 GRI 306-2 GRI 306-3 GRI 306-4 GRI 306-5 Environmental C	emissions Management Approach Waste generation and significant waste related impacts Management of significant waste-related impacts Waste generated Wastes not destined for disposal Waste destined for disposal	1.3 Materiality + 5.4 Circular economy and sustainable use of resources	13, 115 – 116 116 116 116 116 116 116
Waste (2020) GRI 103 GRI 306-1 GRI 306-2 GRI 306-3 GRI 306-4 GRI 306-5	emissions Management Approach Waste generation and significant waste related impacts Management of significant waste-related impacts Waste generated Wastes not destined for disposal Waste destined for disposal Compliance (2016) Management Approach	1.3 Materiality + 5.4 Circular economy and sustainable use of resources 1.3 Materiality + 5.1 Environmental management	13, 115 – 116 116 116 116 116 116 116 11
Waste (2020) GRI 103 GRI 306-1 GRI 306-2 GRI 306-3 GRI 306-4 GRI 306-5 Environmental C	emissions Management Approach Waste generation and significant waste related impacts Management of significant waste-related impacts Waste generated Wastes not destined for disposal Waste destined for disposal Compliance (2016) Management Approach Non-compliance with environmental legislation and	1.3 Materiality + 5.4 Circular economy and sustainable use of resources	13, 115 – 116 116 116 116 116 116 117 117
Waste (2020) GRI 103 GRI 306-1 GRI 306-2 GRI 306-3 GRI 306-4 GRI 306-5 Environmental C GRI 103 GRI 307-1	emissions Management Approach Waste generation and significant waste related impacts Management of significant waste-related impacts Waste generated Wastes not destined for disposal Waste destined for disposal Compliance (2016) Management Approach Non-compliance with environmental legislation and regulations	1.3 Materiality + 5.4 Circular economy and sustainable use of resources 1.3 Materiality + 5.1 Environmental management 5.1 Environmental management	13, 115 – 116 116 116 116 116 116 117 117
Waste (2020) GRI 103 GRI 306-1 GRI 306-2 GRI 306-3 GRI 306-4 GRI 306-5 Environmental C GRI 103 GRI 307-1	emissions Management Approach Waste generation and significant waste related impacts Management of significant waste-related impacts Waste generated Wastes not destined for disposal Waste destined for disposal Compliance (2016) Management Approach Non-compliance with environmental legislation and	1.3 Materiality + 5.4 Circular economy and sustainable use of resources 1.3 Materiality + 5.1 Environmental management 5.1 Environmental management Consolidated Group Financial Statements for 2021 1.3 Materiality. + 3.4 Responsible and sustainable	13, 115 – 116 116 116 116 116 116 117 117
Waste (2020) GRI 103 GRI 306-1 GRI 306-2 GRI 306-3 GRI 306-4 GRI 306-5 Environmental CGRI 103 GRI 307-1 Environmental a	emissions Management Approach Waste generation and significant waste related impacts Management of significant waste-related impacts Waste generated Wastes not destined for disposal Waste destined for disposal Compliance (2016) Management Approach Non-compliance with environmental legislation and regulations SSSESSMENT of Suppliers (2016) Management Approach Negative environmental impacts in the supply chain	1.3 Materiality + 5.4 Circular economy and sustainable use of resources 1.3 Materiality + 5.1 Environmental management 5.1 Environmental management Consolidated Group Financial Statements for 2021	13, 115 – 116 116 116 116 116 116 116 11
Waste (2020) GRI 103 GRI 306-1 GRI 306-2 GRI 306-3 GRI 306-4 GRI 306-5 Environmental CGRI 103 GRI 307-1 Environmental a GRI 103	emissions Management Approach Waste generation and significant waste related impacts Management of significant waste-related impacts Waste generated Wastes not destined for disposal Waste destined for disposal Compliance (2016) Management Approach Non-compliance with environmental legislation and regulations ssessment of suppliers (2016) Management Approach Negative environmental impacts in the supply chain and actions taken	1.3 Materiality + 5.4 Circular economy and sustainable use of resources 1.3 Materiality + 5.1 Environmental management 5.1 Environmental management Consolidated Group Financial Statements for 2021 1.3 Materiality. + 3.4 Responsible and sustainable supply chain	13, 115 – 116 116 116 116 116 116 116 13, 100 100 Note 2 h) and Note 22 c) to the Financial Statements 13, 69 – 73
Waste (2020) GRI 103 GRI 306-1 GRI 306-2 GRI 306-3 GRI 306-4 GRI 306-5 Environmental CGRI 103 GRI 307-1 Environmental a GRI 103 GRI 308-2	emissions Management Approach Waste generation and significant waste related impacts Management of significant waste-related impacts Waste generated Wastes not destined for disposal Waste destined for disposal Compliance (2016) Management Approach Non-compliance with environmental legislation and regulations ssessment of suppliers (2016) Management Approach Negative environmental impacts in the supply chain and actions taken	1.3 Materiality + 5.4 Circular economy and sustainable use of resources 1.3 Materiality + 5.1 Environmental management 5.1 Environmental management Consolidated Group Financial Statements for 2021 1.3 Materiality. + 3.4 Responsible and sustainable supply chain 3.4 Responsible and sustainable supply chain	13, 115 – 116 116 116 116 116 116 116 11
Waste (2020) GRI 103 GRI 306-1 GRI 306-2 GRI 306-3 GRI 306-4 GRI 306-5 Environmental CGRI 103 GRI 103 GRI 103 GRI 307-1 Environmental a GRI 103 CATEGORY: SOC	emissions Management Approach Waste generation and significant waste related impacts Management of significant waste-related impacts Waste generated Wastes not destined for disposal Waste destined for disposal Compliance (2016) Management Approach Non-compliance with environmental legislation and regulations ssessment of suppliers (2016) Management Approach Negative environmental impacts in the supply chain and actions taken	1.3 Materiality + 5.4 Circular economy and sustainable use of resources 1.3 Materiality + 5.1 Environmental management 5.1 Environmental management Consolidated Group Financial Statements for 2021 1.3 Materiality. + 3.4 Responsible and sustainable supply chain	13, 115 – 116 116 116 116 116 116 116 13, 100 100 Note 2 h) and Note 22 c) to the Financial Statements 13, 69 – 73

	Daniella anni India Citi		
	Benefits provided to full-time		
GRI 401-2	employees that are not provided to temporary or	4.1 Talent development	79
	part-time employees		
Worker-compa	ny relations (2016)		
GRI 103	Management Approach	1.3 Materiality. + 4.1 Talent development	13, 81 – 82
	Minimum notice periods	The provisions of the applicable agreement or,	
GRI 402-1	regarding operational changes	subsidiarily, the relevant local legislation are complied	138
		with in this regard.	
	ety in the workplace (2018)	1.2.84-4	12.00.05
GRI 103	Management Approach Occupational health and	1.3 Materiality + 4.4 Health and safety in the workplace	13, 90 – 95
GRI 403-1	safety management system	4.4 Health and safety in the workplace	90 – 91
	Hazard identification, risk		
GRI 403-2	assessment and incident	4.4 Health and safety in the workplace	92
	investigation		
GRI 403-3	Occupational health services	4.4 Health and safety in the workplace	92 – 93
	Worker participation,		
GRI 403-4	consultation, and	4.4 Health and safety in the workplace	93
	communication on		
	occupational health and safety Worker training on		
GRI 403-5	occupational health and safety	4.4 Health and safety in the workplace	94 – 95
GRI 403-6	Promotion of worker health	4.4 Health and safety in the workplace	94
	Prevention and mitigation of		
CDI 402 7	occupational health and safety	4.4 Health and cafety in the workplace	92 – 95
GRI 403-7	impacts directly linked by	4.4 Health and safety in the workplace	92 – 95
	business relationships		
GRI 403-9	Work-related injuries	4.4 Health and safety in the workplace	95 – 97
Training and te	aching (2016)		
GRI 103	Management Approach	1.3 Materiality + 4.1 Talent development	13, 79 -81
GRI 404-1	Average hours of training per	4.1 Talent development	80
0 . 1	year per employee	z.o do toto po.it	
	Percentage of employees		
GRI 404-3	receiving regular performance	4.1 Talent development	80
SIII 107 J	and career development	dent development	
	reviews		
	qual opportunities (2016)		
GRI 103	Management Approach	1.3 Materiality + 4.2 Diversity and equal opportunities	13, 83 – 86
	Diversity of governing bodies	2.1 Good Governance System	29
GRI 405-1	and employees	4.2 Diversity and equal opportunities	85
Non-diameter		2021 Annual Corporate Governance Report	Section C
Non-discrimin GRI 103	, ,	1.3 Materiality + 4.2 Diversity and equal opportunities	13 83 – 86
	Management Approach Incidents of discrimination and		13, 83 – 86
GRI 406-1	corrective actions taken	4.2 Diversity and equal opportunities	83
Freedom of as	ssociation and collective bargaining	(2016)	
GRI 103	Management Approach	1.3 Materiality + 4.3 Respect for Human Rights	13, 87 – 89
	Operations and suppliers in		
GRI 407-1	which the right to freedom of	No significant affected sites and suppliers have been	138
. -	association and collective	identified in this regard.	
Child Labour (bargaining may be at risk		
GRI 103	Management Approach	1.3 Materiality + 4.3 Respect for Human Rights	13, 87 – 89
	Operations and suppliers with	<u> </u>	, 0, 00
GRI 408-1	significant risk for incidents of	No significant affected sites and suppliers have been	138
	child labour	identified in this regard.	
	npulsory labour (2016)		
GRI 103	Management Approach	1.3 Materiality + 4.3 Respect for Human Rights	13, 87 – 89
CDI 400 1	Operations and suppliers at	No centres or providers have been identified as having	120
GRI 409-1	significant risk for incidents of	a significant risk in this regard.	138
Indigenous po	forced or compulsory labour coples' rights (2016)	-	
		1.3 Materiality + 4.3 Respect for Human Rights	13, 87 – 89
	Management Annroach		,
GRI 103	Management Approach Incidents of violations	1.5 Materiality 1.1.5 Nespect for Hamai Hights	
		No such cases have been detected.	138
GRI 103	Incidents of violations		138

GRI 103	Management Approach	1.3 Materiality + 4.3 Respect for Human Rights	13, 87 – 89
GRI 412-2	Employee training on Human Rights policies or procedures	4.3 Respect for Human Rights	88
Local commu	nities (2016)		
GRI 103	Management Approach	1.3 Materiality + 6. The social value of our activity	13, 118 – 128
GRI 413-2	Operations with significant actual and potential negative impacts on local communities	No centres have been identified with significant negative effects in this regard.	139
Social assessr	ment of suppliers (2016)		
GRI 103	Management Approach	1.3 Materiality + 3.4 Responsible and sustainable supply chain	13, 69 – 73
GRI 414-2	Negative social impacts in the supply chain and actions taken	3.4 Responsible and sustainable supply chain	73
Public Policy	(2016)		
GRI 103	Management Approach	1.3 Materiality + 2.3 Regulatory Compliance System: Business ethics, prevention of fraud and corruption, and respect for competition law	13, 36 – 45
GRI 415-1	Contributions to political parties and/or representatives	CAF is a party-neutral company.	139
Customer hea	alth and safety (2016)		
GRI 103	Management Approach	1.3 Materiality + 3.1 Quality and safety of products and services	13, 52 – 54
GRI 416-1	Assessment of the health and safety impacts of product or service categories	3.2 Quality and safety of products and services	53
GRI 416-2	Incidents of non-compliance concerning the health and safety impacts of products and services	3.2 Quality and safety of products and services	54
Marketing an	d labelling (2016)		
GRI 103	Management Approach	1.3 Materiality + 3.1 Quality and safety of products and services	13, 52 – 54
GRI 417-2	Incidents of non-compliance concerning product and service information and labelling	No significant non-compliance has been detected in this respect.	139
GRI 417-3	Incidents of non-compliance concerning marketing communications	No significant non-compliance has been detected in this respect.	139
Customer pri			
GRI 103	Management Approach	1.3 Materiality + 3.2 Information security	13, 56 – 57
GRI 418-1	Substantiated complaints concerning breaches of customer privacy and losses of customer data	No significant non-compliance has been detected in this respect.	139
Socio-econon	nic compliance (2016)		
GRI 103	Management Approach	1.3 Materiality + 2.3 Regulatory Compliance System: Business ethics, prevention of fraud and corruption, and respect for competition law	13, 36 – 45
GRI 419-1	Non-compliance with laws and regulations in the social and economic area	Consolidated Group Financial Statements for 2021	Note 20 and Note 26 to the Financial Statements.

7.4 Table of contents in relation to the Global Compact Principles

The following table identifies the chapters of this report that contain information on compliance with the 10 Global Compact Principles.

THE 10 GLOBAL COMPACT PRINCIPLES	REFERENCE
HUMAN RIGHTS	
PRINCIPLE 1. Businesses should support and respect the protection of internationally proclaimed Human Rights	CAF's overall Vision and Sustainability Regulatory Compliance System: Business ethics, prevention of fraud and corruption, and respect for competition law Respect for Human Rights
PRINCIPLE 2. Businesses should make sure that they are not complicit in Human Rights abuses	2.3 Regulatory Compliance System: Business ethics, prevention of fraud and corruption, and respect for competition law3.4 Responsible and sustainable supply chain4.3 Respect for Human Rights
PRINCIPLE 3: Businesses should uphold the freedom of association and the effective recognition of the right to collective bargaining.	2.3 Regulatory Compliance System: Business ethics, prevention of fraud and corruption, and respect for competition law 3.4 Responsible and sustainable supply chain 4.1 Talent development 4.3 Respect for Human Rights
PRINCIPLE 4: Businesses should support the elimination of all forms of forced and compulsory labour.	Regulatory Compliance System: Business ethics, prevention of fraud and corruption, and respect for competition law Responsible and sustainable supply chain Respect for Human Rights
PRINCIPLE 5: Businesses should support the effective abolition of child labour	Regulatory Compliance System: Business ethics, prevention of fraud and corruption, and respect for competition law 3.4 Responsible and sustainable supply chain 4.3 Respect for Human Rights
PRINCIPLE 6: Businesses should support the elimination of discrimination in respect of employment and occupation	 2.3 Regulatory Compliance System: Business ethics, prevention of fraud and corruption, and respect for competition law 4.1 Talent development 4.2 Diversity and equal opportunities 4.3 Respect for Human Rights
ENVIRONMENT	515
PRINCIPLE 7: Businesses should support a precautionary	5.1 Environmental management
approach to environmental challenges PRINCIPLE 8: Businesses should undertake initiatives to promote greater environmental responsibility.	5.2 Climate strategy 3.4 Responsible and sustainable supply chain 5.1 Environmental management 5.2 Climate strategy 5.3 Sustainable and efficient mobility 5.4 Circular economy and sustainable use of resources
PRINCIPLE 9: Companies should encourage the development and diffusion of environmentally friendly technologies ANTI-CORRUPTION	3.3 Innovation and technology 5.3 Sustainable and efficient mobility
PRINCIPLE 10: Businesses should work against corruption in all its forms, including extortion and briber.	CAF's overall Vision and Sustainability Regulatory Compliance System: Business ethics, prevention of fraud and corruption, and respect for competition law

Independent limited assurance report on the Consolidated Non-Financial Statement for the year ended December 31, 2021

CONSTRUCCIONES Y AUXILIAR DE FERROCARRILES, S.A. AND ITS SUBSIDIARIES

Ernst & Young, S.L.
Calle de Raimundo Fernández Villaverde, 65
28003 Madrid

Tel: 902 365 456 Fax: 915 727 238 ev.com

INDEPENDENT LIMITED ASSURANCE REPORT ON THE CONSOLIDATED NON-FINANCIAL STATEMENT

Translation of a report originally issued in Spanish. In the event of discrepancy, the Spanish-language version prevails

To the shareholders of CONSTRUCCIONES Y AUXILIAR DE FERROCARRILES, S.A.:

Pursuant to article 49 of the Code of Commerce we have performed a verification, with a limited assurance scope, of the accompanying Consolidated Non-Financial Statement (hereinafter NFS) for the year ended December 31, 2021, of CONSTRUCCIONES Y AUXILIAR DE FERROCARRILES, S.A. and its subsidiaries (hereinafter, the Group), which is part of the Consolidated Management Report of the Group.

The content of the NFS includes additional information to that required by prevailing mercantile regulations in relation to non-financial information that has not been subject to our verification. In this regard, our review has been exclusively limited to the verification of the information shown in section 7.2 "Table of contents of the Non-Financial Information Statement" included in the accompanying NFS.

Directors' Responsibility

working world

The Board of Directors of CONSTRUCCIONES Y AUXILIAR DE FERROCARRILES, S.A. are responsible for the approval and content of the NFS included in the Consolidated Management Report of the Group. The NFS has been prepared in accordance with the contents established in prevailing mercantile regulations and following *Sustainability Reporting Standards* selected criteria of the *Global Reporting Initiative* (GRI standards), as well as other criteria described in accordance with that indicated for each subject in section 7.2 "Table of contents of the Non-Financial Information Statement", included in the accompanying NFS.

This responsibility also includes the design, implementation and maintenance of such internal control as they determine is necessary to enable the preparation of an NFS that is free from material misstatement, whether due to fraud or error.

The Directors of CONSTRUCCIONES Y AUXILIAR DE FERROCARRILES, S.A. are further responsible for defining, implementing, adapting and maintaining the management systems from which the information necessary for the preparation of the NFS is obtained.

Our independence and quality control

We have complied with the independence and other ethical requirements of the Code of Ethics for Professional Accountants issued by the International Ethics Standards Board for Accountants (IESBA), which is founded on fundamental principles of integrity, objectivity, professional competence and due care, confidentiality and professional behaviour.

Our Firm applies International Standard on Quality Control 1 (ISQC 1) and accordingly maintains a comprehensive system of quality control including documented policies and procedures regarding compliance with ethical requirements, professional standards and applicable legal and regulatory provisions.



The engagement team consisted of experts in the review of Non-Financial Information and, specifically, in information about economic, social and environmental performance.

Our responsibility

Our responsibility is to express our conclusions in an independent limited assurance report based on the work performed. Our work has been performed in accordance with the requirements established in prevailing International Standard on Assurance Engagements 3000 "Assurance Engagements Other than Audits or Reviews of Historical Financial Information" (ISAE 3000 Revised) issued by the International Auditing and Assurance Standards Board (IAASB) of the International Federation of Accountants (IFAC), and with the Guidelines on assurance engagements on the Non-Financial Statement issued by the Spanish Institute of Chartered Accountants.

The procedures carried out in a limited assurance engagement vary in nature and timing and are less in scope than reasonable assurance engagements, and therefore, the level of assurance provided is likewise lower.

Our work consisted in requesting information from Management and the various Group units participating in the preparation of the NFS, reviewing the process for gathering and validating the information included in the NFS, and applying certain analytical procedures and sampling review tests as described below:

- Meeting with Group personnel to gain understanding of the business model, policies and management approaches applied, and of the main risks related to these matters, and obtaining the necessary information for our external review.
- Analysing the scope, relevance and integrity of the content included in the NFS for the year ended December 31, 2021 based on the materiality analysis made by the Group and described in section "Materiality", considering the content required by prevailing mercantile regulations.
- Analysing the processes for gathering and validating the data included in the NFS for the year ended December 31, 2021.
- Reviewing the information on the risks, policies and management approaches applied in relation to the material aspects included in the NFS for the year ended December 31, 2021.
- Checking, through tests, based on a selection of a sample, the information related to the content of the NFS for the year ended December 31, 2021 and its correct compilation from the data sources.
- Doubtaining a representation letter from the Board of Directors and Management.

Paragraph of emphasis

Regulation (EU) 2020/852 of the European Parliament and the Council, June 18 2020, on the establishment of a framework to facilitate sustainable investments settles the obligation to disclose information on how and to what extent the company's activities are associated with economic activities that are considered environmentally sustainable in relation to climate change mitigation and adaptation objectives for the first time for the financial year 2021, provided that the Non-Financial Statement is published as of January 1 2022. Consequently, comparative information on this matter has not been included in the accompanying NSF. Additionally, information has been included, for which the Board of Directors of CONSTRUCCIONES Y AUXILIAR DE FERROCARRILES, S.A. have chosen to apply the criteria that, in their opinion, best enable compliance with the new obligation and which are defined within the 1.6 "Sustainable Taxonomy of the European Union" chapter of the accompanying NFS. Our conclusion has not been modified in relation to this matter.



Conclusion

Based on the procedures performed in our verification and the evidence obtained, no matter has come to our attention that would lead us to believe that the NFS of the Group for the year ended December 31, 2021 has not been prepared, in all material respects, in accordance with the contents established in prevailing mercantile regulations and following the criteria of the selected GRI standards, as well as other criteria described in accordance with that indicated for each subject in section 7.2 "Table of contents of the Non-Financial Information Statement", included in the NFS.

Use and distribution

This report has been prepared to comply with prevailing mercantile regulations in Spain and may not be suitable for any other purpose or jurisdiction.

ERNST & YOUNG, S.L.
(signed on the original version In Spanish)
Alberto Castilla Vida

February 25th, 2022



13 - ANNUAL CORPORATE GOVERNANCE REPORT



The following English translation is provided by the Company for information purposes only, based on the original and official document in Spanish available on the Company's website (www.caf.net). In the event of any discrepancy between the English version and the Spanish original document, the latter will prevail.

ISSUER'S PARTICULARS		
End date of reference financial year:	31/12/2021	
Tax Identification Number (CIF):		
Company name:		
CONSTRUCCIONES Y AUXILIAR D	DE FERROCARRILES, S.A	
Registered office:		
JOSE MIGUEL ITURRIOZ, 26 20200 BEASAIN (C	GUIPUZCOA)	

1 / 79



A. OWNERSHIP STRUCTURE

A.1.	Complete the following table on share capital and the attributed voting rights, including those corresponding to shares with a loyalty
	vote as of the closing date of the year, where appropriate:

Indicate whether company bylaws contain the provision of double loyalty voting:

[]	Yes
[\[\]]	No

Date of last change	Share capital (euros)	Number of shares	Number of voting rights
04/08/1999	10,318,505.75	34,280,750	

Indicate whether there are different classes of shares with different associated rights:

[]	Yes
[\[\]]	No

A.2. List the company's significant direct and indirect shareholders at year end, including directors who have a significant interest:

Name or company name of shareholder	% of voting to the shares Direct	rights attached Indirect	% of voting right financial instrum Direct	% of voting rights	
CARTERA SOCIAL, S.A.	24.20	0.00	0.00	Indirect 0.00	24.20
BILBAO BIZKAIA KUTXA FUNDACIÓN BANCARIA	0.00	14.06	0.00	0.00	14.06
INDUMENTA PUERI, S.L.	0.00	5.02	0.00	0.00	5.02
DANIEL BRAVO ANDREU	0.00	5.00	0.00	0.00	5.00
SANTANDER ASSET MANAGEMENT, S.A. SGIIC	0.00	3.07	0.00	0.00	3.07



Breakdown of the indirect holding:

Name or company name of the indirect owner	Name or company name of the direct owner	% of voting rights attached to the shares	% of voting rights through financial instruments	% of total voting rights
BILBAO BIZKAIA KUTXA FUNDACIÓN BANCARIA	KUTXABANK, S.A.	14.06	0.00	14.06
INDUMENTA PUERI, S.L.	GLOBAL PORTFOLIO INVESTMENTS, S.L.	5.02	0.00	5.02
DANIEL BRAVO ANDREU	DANIMAR 1990, S.L.	5.00	0.00	5.00
SANTANDER ASSET MANAGEMENT, S.A. SGIIC	GROUP COMPANIES	3.07	0.00	3.07

Indicate the most significant changes in the shareholder structure during the year:

Most significant movements

On 9 March 2021, Invesco LTD dropped below the threshold of 1% of share capital.

On 28 June 2021, Norges Bank exceeded the threshold of 3% of the share capital by adding the percentage of voting rights attributed to shares and the percentage of voting rights through financial instruments.

On 6 July 2021, Norges Bank exceeded the threshold of 3% of share capital in the percentage of voting rights attributed to shares.

On 13 July 2021, Norges Bank fell below the threshold of 3% of share capital in the percentage of voting rights attributed to shares.

On 15 July 2021, Norges Bank exceeded the threshold of 3% of share capital in the percentage of voting rights attributed to shares.

On 20 September 2021, Norges Bank fell below the threshold of 3% of share capital in the percentage of voting rights attributed to shares, and the sum of the percentage of voting rights attributed to shares and the percentage of voting rights through financial instruments.

On 21 September 2021, Santander Asset Management, S.A. SGIIC exceeded the threshold of 3% of share capital.



A.3. Give details of the participation at the close of the fiscal year of the members of the board of directors who are holders of voting rights attributed to shares of the company or through financial instruments, whatever the percentage, excluding the directors who have been identified in Section A2 above:

Name of director	attache	ing rights d to the ares	% of voting rights through financial instruments rights		% of total voting rights	% of voting rights through financial instruments	
	Direct	Indirect	Direct	Indirect		Direct	Indirect
JUAN JOSÉ ARRIETA SUDUPE	0.00	0.00	0.00	0.00	0.00	0.00	0.00
MS ANE AGIRRE ROMARATE	0.00	0.00	0.00	0.00	0.00	0.00	0.00

Total percentage of voting rights held by the Board of Directors
--

As the system only allows for two decimal points, we have not been able to enter the correct percentages of the total voting rights, which are as follows: 72,564,821M JUAN JOSÉ ARRIETA SUPUDE 0,003% and 30,605,037 M ANE AGIRRE ROMARATE 0,002%. TOTAL 0,005%.

Breakdown of the indirect holding:

Name of director	Name or company name of the direct owner	% of voting rights attached to the shares	% of voting rights through financial instruments	% of total voting rights	% of voting rights through financial instruments
No data					

List the total percentage of voting rights represented on the board:

Total percentage of voting rights represented on the Board of Directors	19.09

The total percentage of voting rights represented on the Board of Directors is the sum of:

- The total voting rights held by the members of the Board of Directors (0,005%) and
- The stake held by significant shareholders Kutxabank, S.A. (14.06%) and Indumenta Pueri, S.L. (5.02%), who, although they are not members of the Board, sought the appointment of proprietary directors. Idoia Zenarrutzabeitia Beldarrain and Manuel Domínguez de la Maza, respectively.



A.4. If applicable, indicate any family, commercial, contractual or corporate relationships that exist among significant shareholders to the extent that they are known to the company, unless they are insignificant or arise in the ordinary course of business, with the exception of those reported in section A.6:

Name or company name of related party	Nature of relationship	Brief description
No data		

A.5. If applicable, indicate any commercial, contractual or corporate relationships that exist between significant shareholders and the company and/or its group, unless they are insignificant or arise in the ordinary course of business:

Name or company name of related party	Nature of relationship	Brief description
CARTERA SOCIAL, S.A.	Contractual	Workers' share instrument in CAF's share capital

A.6. Describe the relationships, unless insignificant for both parties, that exist between significant shareholders or shareholders represented on the Board and directors, or their representatives in the case of directors that are legal persons.

Explain, if applicable, how the significant shareholders are represented. Specifically, indicate those directors appointed to represent significant shareholders, those whose appointment was proposed by significant shareholders, or who are linked to significant shareholders and/or companies in their group, specifying the nature of such relationships or ties. In particular, mention the existence, identity and post of any directors of the listed company, or their representatives, who are in turn members or representatives of members of the Board of Directors of companies that hold significant shareholdings in the listed company or in group companies of these significant shareholders.

Name or company name of	Name or company name of	Company name of the group	
related director or	related significant shareholder	company of the significant	Description of relationship / post
representative		shareholder	
MS IDOIA ZENARRUTZABEITIA BELDARRAIN	KUTXABANK, S.A.	KUTXABANK, S.A.	Ms Zenarrutzabeitia is a member of the Board of Trustees of several voluntary social welfare entities (E.P.S.V. ZAINTZA E.P.S.V. HAZIA E.P.S.V GAUZATU) of BILBAO BIZKAIA KUTXA FUNDACIÓN BANCARIA.
MR MANUEL DOMÍNGUEZ DE LA MAZA	INDUMENTA PUERI, S.L.	GLOBAL PORTFOLIO INVESTMENTS, S.L.	Mr Domínguez de la Maza is a shareholder and board member of



Name or company name of	Name or company name of	Company name of the group	
related director or	related significant shareholder	company of the significant	Description of relationship / post
representative		shareholder	
			INDUMENTA PUERI, S.L.
			and also the joint and several
			attorney-in-fact of that
			company and of GLOBAL
			PORTFOLIO

				and also the joint and several attorney-in-fact of that company and of GLOBAL PORTFOLIO
A.7.			y shareholders' agreements that may affect erprises Act. If so, describe them briefly ar	
	[] Yes [√] No			
	Indicate whether the c	company is aware of any concer-	ted actions among its shareholders. If so, p	rovide a brief description:
	[] Yes [√] No			
	If any of the aforement expressly:	ntioned agreements or concerted	actions have been amended or terminated	during the year, indicate this
A.8.		individual or company exercises Act. If so, identify them:	s or may exercise control over the company	v in accordance with Article 5 of
	[] Yes [√] No			
A.9.	Complete the following	ng table with details of the comp	pany's treasury shares: At the	
	close of the year:			
	Number of direct	Number of indirect shares	Total percentage of share capital	
sha	HES	(*)	0,00	

Number of direct	Number of indirect shares	Total percentage
shares	(*)	of share capital
		0,00



(*)	Through:

1	Name or company name of direct shareholder	Number of direct shares
No data		

A.10. Provide a detailed description of the conditions and terms of the authority given to the Board of Directors to issue, repurchase, or dispose of treasury shares.

The CAF General Meeting held on 13 June 2020 resolved to authorise the derivative acquisition of CONSTRUCCIONES Y AUXILIAR DE FERROCARRILES, S.A. for five years and under the following terms: a) Acquisitions may be executed by CONSTRUCCIONES Y AUXILIAR DE FERROCARRILES, S.A. directly, or indirectly through its affiliates; b) Acquisitions shall be performed through purchase or exchange transactions or any others permitted by law; c) Acquisitions shall be done, at each given time, up to the maximum amount provided by law; d) Acquisitions shall be done at market price; e) Acquisitions performed within the scope of this authorisation shall fulfil the legal requirements in force; f) This authorisation shall be valid for a five-year term.

Furthermore, the General Meeting of Shareholders, at its meeting of 5 June 2021, authorised the Board of Directors, in accordance with Article 297.1.b) of the Capital Companies Act, to carry out capital increases at the time and in the amount it decides, over a period of five years and up to half of the share capital at the time of authorisation, on one or more occasions, by issuing new shares. Likewise, the General Meeting delegated to the Board of Directors, under the terms of Article 506 of the Capital Companies Act, authority to disapply, in relation to any capital increases it may agree, the pre-emptive subscription right subject to a maximum amount of 20 per cent of the share capital at the time of authorisation.

A.11. Estimated floating capital:

	%
Estimated float	48.66

A.12. Indicate whether there are any restrictions (articles of incorporation, legislative or of any other nature) placed on the transfer of shares
and/or any restrictions on voting rights. In particular, indicate the existence of any type of restriction that may inhibit a takeover of
the company through acquisition of its shares on the market, as well as such regimes for prior authorisation or notification that may
be applicable, under sector regulations, to acquisitions or transfers of the company's financial instruments.

	Yes
[\[\]]	No

A.13. Indicate whether the general shareholders' meeting has resolved to adopt measures to neutralise a takeover bid by virtue of the provisions of Law 6/2007.

[]	Yes
[1	No



B.

sent to them (Article 16 of the Bylaws).

ANNUAL CORPORATE GOVERNANCE REPORT OF LISTED PUBLIC LIMITED COMPANIES

	If so, explain the measures approved and the terms under which such limitations would cease to apply:					
A.14	. Indicate wh	ether the company has issued shares that are not traded on a regulated EU market.				
	[]	Yes				
	[√]	No				
	If so, indica	ate each share class and the rights and obligations conferred.				
GEN	ERAL SHAR	REHOLDERS' MEETING	_			
		ether there are any differences between the minimum quorum regime established by the Spanish Corporate Enterprises Act follows: Meetings and the quorum set by the company, and if so give details.	r			
	[]	Yes				
	[\[\]]	No				
		ether there are any differences between the company's manner of adopting corporate resolutions and the regime provided in a Enterprises Act and, if so, give details:	he			
	[]	Yes				
	[√]	No				
B.3.		rules for amending the company's articles of incorporation. In particular, indicate the majorities required for amendment of of incorporation and any provisions in place to protect shareholders' rights in the event of amendments to the articles of on.				
Enterp		ing the Company Bylaws does not present differences with respect to the provisions of Articles 285 et seq of the Consolidated Text of the Corporate ved by Royal Legislative Decree 1/2010 of 2 July, which require the approval of the Annual General Meeting with the majorities indicated in Articles 194				
		t of Article 13 of the Bylaws empowers the Annual General Meeting to resolve upon the modification thereof. Article 20 of those Bylaws provides that, in one on the issuance of convertible debentures or of bonds that give bondholders a share in company profits, the increase or reduction of capital, the				

part in its deliberations, with the right to speak and vote. Those holding a smaller number of shares may group together

In accordance with Article 21 of the Bylaws, shareholders that hold one thousand or more Company shares may attend the Annual General Meeting in person or remotely and take

suppression or limitation of the pre-emption rights of new shares, the transformation, merger or spin-off of the Company or the transfer en bloc of assets and liabilities, the transfer of the registered address abroad and, in general, any modification of the Bylaws, it will be necessary, on first call, that the shareholders in attendance, in person or by proxy, account for at least 50% of the share capital with voting rights. On second call, the attendance of shareholders accounting for 25% of the share capital will be sufficient. On second call, when the shareholders in attendance account for 25% or more of the share capital with voting rights but less than 50%, the aforementioned resolutions may be adopted validly with the vote of two thirds of the capital present either in person or by proxy at the General Meeting. Also, in compliance with the provisions of Article 286 of the LSC, when the annual or extraordinary General Meeting has to resolve on the modification of the Bylaws, the notice of call must, with due clarity, express the matters to be modified and the rights of every shareholder to examine, at the registered office, the full text of the proposed modification and the report thereon, as well as to request that these documents be delivered or



and grant their proxy to another shareholder in order to reach one thousand or more shares. Any shareholder entitled to attend may be represented at the Annual General Meeting by another person, even if that person is not a shareholder.

B.4. Give details of attendance at General Shareholders' Meetings held during the reporting year and the two previous years:

	Attendance data				
Date of General Meeting	% physical presence	% present by proxy	% distance Electronic voting	voting Other	Total
15/06/2019	37.52	34.54	1.64	1.66	75.36
Of which, free float:	2.29	26.54	1.64	1.66	32.13
13/06/2020	24.63	47.14	5.62	0.00	77.39
Of which, free float:	0.00	31.39	0.62	0.00	32.01
05/06/2021	40.80	28.23	7.00	2.14	78.17
Of which, free float:	0.00	25.62	2.00	2.14	29.76

[]	Yes	
[\[\]]	No	
B.6. Indicate w Meetings, or to v	hether the articles of incorporation contain any restrictions requiring vote remotely:	a minimum number of shares to attend General Shareh
[\[\]]	Yes	
[]	No	
Number o	f shares required to attend General Meetings	1,000
37 1	per of shares required for voting remotely	1

or contribution to another company of essential assets or other similar corporate transactions must be submitted for approval t				
General Sha	areholders' Meeting.			
[]	Yes			
[√]	No			

B.8 Indicate the address and manner of access on the company's website to information on corporate governance and other information regarding General Shareholders' Meetings that must be made available to shareholders through the company website.

The corporate information is available under "Shareholders and investors" of the corporate website (www.caf.net). The complete path is https://www.caf.net/en/accionistas-inversores/index.php



This link includes, in a structured format, the information required by Royal Legislative Decree 1/2010, of 2 July, which approved the Consolidated Spanish Capital Companies Act, the Consolidated Securities Market Act, approved by Royal Decree-Law 4/2015, of 23 October, the Circular 3/2015, of 23 June, from the National Securities Market Commission, on technical and legal specifications and information to be contained in the websites of listed companies and savings banks issuing securities admitted for trading in official secondary stock markets.

Apart from current Bylaws, specifically subsection "Corporate Governance" contains the most important information on this matter (General Shareholders' Meeting and Board of Directors Regulations; the Company's Internal Code of Conduct within the sphere of Securities Markets; membership of the Board of Directors and its committees and publicly-available information on the directors; Annual Corporate Governance Report, Annual Report on Directors' Compensation, the Company's Corporate Policies, other Regulations and Codes, Reports on the operation of the committees, Report on the Auditor's Independence, Reports on the Modern Slavery Act, Sustainability Report and Whistleblowing Channel).

In addition, the subsection on "General Shareholders' Meeting" contains all the information that the Company makes available to shareholders ahead of the General Shareholders' Meeting, including the announcement of the agenda and call, the motions to be voted on, the documents to be laid before the General Shareholders' Meeting for approval, the procedures and channels in place for exercising the rights of information, attendance, granting of proxies and remote attendance, requesting further information and clarifications and obtaining information after the General Meeting has finished on the business discussed at the meeting and the resolutions passed. Information is likewise provided on meeting announcements, motions, available documentation and resolutions adopted at General Meetings held in previous years.

In addition, in compliance with article 539.2 of the Companies Law, simultaneously with the call to each general meeting, direct access to the Electronic Shareholders Forum is enabled to enable communication among shareholders regarding the call and the meeting itself.

The corporate website provides further information on these matters in both Spanish and English.



C. STRUCTURE OF THE COMPANY'S ADMINISTRATION

C.1 Board of Directors

C.1.1 Maximum and minimum number of directors established in the articles of incorporation and the number set by the general meeting:

Maximum number of directors	15
Minimum number of directors	7
Number of directors set by the general meeting	11

C.1.2 Complete the following table on Board members:

Name of director	Natural person representative	Category	Position on the Board	Date first appointed to Board	Last re-election date	Method of selection to Board
MR ANDRÉS ARIZKORRETA GARCÍA		Other external	CHAIRMAN	26/12/1991	02/06/2018	AGREEMENT GENERAL SHAREHOLDE RS' MEETING
MR JAVIER MARTÍNEZ OJINAGA		Executive	DIRECTOR	13/06/2015	15/06/2019	AGREEMENT GENERAL SHAREHOLDE RS' MEETING
MR JUAN JOSÉ ARRIETA SUDUPE		Other external	DIRECTOR	07/06/2008	02/06/2018	AGREEMENT GENERAL SHAREHOLDE RS' MEETING
MR LUIS MIGUEL ARCONADA ECHARRI		Other external	DIRECTOR	29/01/1992	02/06/2018	AGREEMENT GENERAL SHAREHOLDE RS' MEETING
MS CARMEN ALLO PÉREZ		Independent	DIRECTOR	11/06/2016	13/06/2020	AGREEMENT GENERAL SHAREHOLDE RS' MEETING
MS ANE AGIRRE ROMARATE		Independent	DIRECTOR	19/12/2017	02/06/2018	AGREEMENT GENERAL SHAREHOLDE RS' MEETING



Name of director	Natural person representativ	Category	Position on the Board	Date first appointed to Board	Last re-election date	Method of selection to Board
MR JULIÁN GRACIA PALACÍN		Independent	DIRECTOR	10/06/2017	05/06/2021	AGREEMENT GENERAL SHAREHOLDE RS' MEETING
MR IGNACIO CAMARERO GARCÍA		Independent	DIRECTOR	15/06/2019	15/06/2019	AGREEMENT GENERAL SHAREHOLDE RS' MEETING
MS MARTA BAZTARRICA LIZARBE		Executive	SECRETARY AND DIRECTOR	22/01/2016	13/06/2020	AGREEMENT GENERAL SHAREHOLDE RS' MEETING
MS IDOIA ZENARRUTZABEETIA BELDARRAIN		Proprietary Director	DIRECTOR	13/06/2020	13/06/2020	AGREEMENT GENERAL SHAREHOLDE RS' MEETING
MR MANUEL DOMÍNGUEZ DE LA MAZA		Proprietary Director	DIRECTOR	13/06/2020	13/06/2020	AGREEMENT GENERAL SHAREHOLDE RS' MEETING

Indicate any cessations, whether through resignation or by resolution of the general meeting, that have taken place in the Board of Directors during the reporting period:

	Name of director	Director type at time of leaving	Date of last appointment	Date director left	Specialised committees of which he/she was a member	Indicate whether the director left before the end of the term
N	No data					

Reason for cessation when this occurs before the end of the term of office and other observations; information on whether the director has sent a letter to the remaining members of the board and, in the case of cessation of nonexecutive directors, explanation or opinion of the director dismissed by the general meeting.

There were no resignations from the Board of Directors in the reporting period. However, there were certain changes in the distribution of positions on the board in 2021, as described in the following sections.



C.1.3 Complete the following tables on the members of the Board and their categories:

EXECUTIVE DIRECTORS				
Name of director	Post in organisational chart of the	Profile		
MR JAVIER MARTÍNEZ OJINAGA	Executive Director	Lawyer and Economist from the University of Deusto, holds an MBA from the University of Glasgow. He has developed his professional career in companies within the electric sector as well as in project management and interim management. He is Chairman of CIC Nanogune and a member of the Governing Council of Asociación para el Progreso de la Dirección (APD). He was appointed Chief Executive Officer, replacing Andrés Arizkorreta, on 29 April 2021, effective 1 September 2021.		
MS MARTA BAZTARRICA LIZARBE	Director – Secretary of the Board	Holds a Degree in Law and in Economic and Business Sciences from Comillas Pontifical University (ICADE E-3) and an Executive Master Degree in Business Administration from ICADE business school. She is Group's Chief Legal Officer and Compliance Director and is also secretary to the Board of Directors of CAF and its Committees.		
Total number of executive directors		2		

Total number of executive directors	2
Percentage of Board	18.18

EXTERNAL PROPRIETARY DIRECTORS				
Name of director Name of director Name or company name of the significant shareholder represented by the director or that nominated the director		Profile		
MS IDOIA ZENARRUTZABEITIA BELDARRAIN	KUTXABANK, S.A.	Degree in Law from the University of Deusto. She has held, among others, the positions of Deputy in the Basque Parliament and Vicelehendakari, as well as Vice-President and Councilor of Finance and Public Administration of the Basque Government. She has been Director of the National Energy Commission and the National Commission on Markets and Competition. She is currently a member of the Board of Trustees of various Voluntary Social Welfare Entities of the BBK.		
MR MANUEL DOMÍNGUEZ DE LA MAZA	INDUMENTA PUERI, S.L.	Holds a degree in Economics from Universidad de Málaga and holds an MBA from IESE as well as a Master's Degree in Leadership from Columbia University, among other post-graduate studies. Most of his professional career has been spent in Mayoral Moda Infantil, S.A., where he has held the position of General Manager since 2007.		

Total number of proprietary directors	2
Percentage of Board	18.18



INDEPENDENT EXTERNAL DIRECTORS					
Name of director	Profile				
MS CARMEN ALLO PÉREZ	Graduate in Exact Science and holder of a Master's Degree in Business Management from the Instituto de Empresa. Most of her professional career has been spent in the financial industry, occupying various management positions. She is chair of CAF's Audit Committee. She is also chairwoman and director of the Audit Committee of eDreams ODIGEO and chair of the Investment Committee of Crisae Private Debt SLU. (debt fund held by Banco Sabadell) and associate lecturer at IE Business School.				
MS ANE AGIRRE ROMARATE	Degree in Business and Economics and Master in Advanced Management from Deusto University. She has vast experience in the area of analysis and strategic assessment of human resources. She is the chairwoman of CAF's Nomination and Remuneration Committee. She is a director of the consultancy firm Vesper Solutions, S.L. She is a member of the Governing Council of the University of Deusto, as well as member of the Board of Trustees and of the Management Board of the Basque Group of the Club of Rome (Grupo Vasco del Club De Roma) and of Novia Salcedo Foundation.				
MR IGNACIO CAMARERO GARCÍA	Graduate in Physics from Universidad de Valladolid. During his professional career he has worked in the Telecommunications and Information Technology industries, and held various senior executive positions. He is a member of CAF's Audit Committee.				
MR JULIÁN GRACIA PALACÍN	Industrial engineer and MBA from ICADE. He has spent his professional career in the telecommunications, logistics and consulting sectors, where he has held various senior executive positions. He is a member of CAF's Nomination and Remuneration Committee.				

Total number of independent directors	4
Percentage of Board	36.36

Indicate whether any director classified as independent receives from the company or any company in its group any amount or benefit other than remuneration as a director, or has or has had a business relationship with the company or any company in its group during the past year, whether in his or her own name or as a significant shareholder, director or senior executive of a company that has or has had such a relationship.

If so, include a reasoned statement by the Board explaining why it believes that the director in question can perform his or her duties as an independent director.

Name of director	Description of the relationship	Reasoned statement	
No data			



OTHER EXTERNAL DIRECTORS

Identify the other external directors, indicate the reasons why they cannot be considered either proprietary or independent, and detail their ties with the company or its management or shareholders:

Name of director	Reasons	Company, director or shareholder to whom the director is related	Profile	
MR ANDRÉS ARIZKORRETA GARCÍA	Mr Andrés Arizkorreta held the position of Chief Executive Officer of the Company until 1 September 2021, and so he cannot be classified as an independent director, in accordance with Article 529 dudodecies of the LSC.	CONSTRUCCIONES Y AUXILIAR DE FERROCARRILES, S.A.	Holds a degree in Economics and Business Administration from the University of Deusto and has spent his entire professional life at CAF, where he was appointed General Manager of the company in 1992. From 2006 until 1 September 2021 he was the Company's Chief Executive Officer. From that date forward, he is non- executive Chairman of the Board of Directors. He is also Vice President of the Circle of Basque Businessmen (Círculo de Empresarios Vascos).	
MR LUIS MIGUEL ARCONADA ECHARRI	Mr Luis Miguel Arconada Echarri has been a director for an uninterrupted period of more than 12 years. Therefore, in accordance with Article 529 dudodecies of the LSC, he cannot be classified as an independent director.	CONSTRUCCIONES Y AUXILIAR DE FERROCARRILES, S.A.	Mr. Luis Arconada has broad experience and knowledge in the corporate and business sectors. He is also well renowned in various social and economic circles, due to his success in the sports world. He is a member of the Company's Nomination and Remuneration Committee.	
MR JUAN JOSÉ ARRIETA SUDUPE	Mr Juan José Arrieta Sudupe has been a director for an uninterrupted period of more than 12 years. Therefore, in accordance with Article 529 dudodecies of the LSC, he cannot be classified as an independent director.	CONSTRUCCIONES Y AUXILIAR DE FERROCARRILES, S.A.	He holds a doctorate in Economics and Business Studies from Universidad de Deusto. He has a broad experience in managing of financial institutions and prestigious business schools. He is a member of the Strategic Council of the Technology Centre attached to Universidad de Navarra. He is a member of the Company's Audit Committee.	

Total number of other external directors	3
Percentage of Board	27.27



Indicate any changes that have occurred during the period in each director's category:

Name of director	Date of change	Previous Status	Current status
MR ANDRÉS ARIZKORRETA GARCÍA	01/09/2021	Executive	Other external
MR JAVIER MARTÍNEZ OJINAGA	01/09/2021	Independent	Executive

Changes in the category of the directors named above have occurred as part of the process of separating the positions of Chairman and Chief Executive Officer, as agreed by the Board of Directors on 29 April 2021, when, on the recommendation of the Nomination and Remuneration Committee, the Board unanimously passed the following resolutions: (i) to appoint Javier Martínez Ojinaga as Chief Executive Officer, effective 1 September 2021; and (ii) to remove Andrés Arizkorreta García from the position of Chief Executive Officer and from any other executive functions at the Company and within its Group, effective 1 September 2021, and to confirm that he will continue to serve as non-executive Chairman of the Company from that date forward.

As a consequence of the foregoing and on the same date, the Board of Directors, again upon the recommendation of the Nomination and Remuneration Committee, unanimously approved the replacement of Mr Martínez Ojinaga in his position as lead independent director by Ane Agirre Romarate, during the period prior to the effective date of separation of the positions of Chairman and Chief Executive Officer (1 September 2021), from which date forward the existence of a lead independent director is no longer a legal requirement. All the foregoing in accordance with Article 529 septies of the LSC.

C.1.4 Complete the following table with information relating to the number of female directors at the close of the past four years, as well as the category of each:

	Number of female directors			cat	% of direct	ors for each		
	2021	2020	2019	2018	2021	2020	2019	2018
Executive	1	1	1	1	50.00	50.00	50.00	50.00
Proprietary	1	1			50.00	50.00	0.00	0.00
Independent	2	2	2	2	50.00	40.00	33.33	40.00
Other External					0.00	0.00	0.00	0.00
Total	4	4	3	3	36.36	36.36	30.00	30.00

C.1.5	Indicate whether the company has diversity policies in relation to its Board of Directors on such questions as age, gender,
	disability, education and professional experience. Small and medium-sized enterprises, in accordance with the definition set out
	in the Spanish Auditing Act, will have to report at least the gender diversity policy that they have put in place.

[√]	Yes
[]	No
[]	Partial policies



If so, describe these diversity policies, their objectives, the measures and the way in which they have been applied and their results over the year. Also indicate the specific measures adopted by the Board of Directors and the nomination and remuneration committee to achieve a balanced and diverse presence of directors.

If the company does not apply a diversity policy, explain the reasons why.

Description of policies, objectives, measures and how they have been applied, and results achieved

In 2018 the Board of Directors approved the Diversity and Director Selection Policy, replacing the Director Selection Policy, which had been in effect since 2015.

The 2018 policy was subsequently amended on 17 December 2020, on the recommendation of the Nomination and Remuneration Committee, so as to bring it in line with the provisions of Technical Guide 1/2019 on appointments and remuneration committees, and with the new developments introduced following the partial reform of the Good Governance Code of listed companies carried out in June of the same year.

CAF's current Director Diversity and Selection Policy (the "Policy"), which is specific and verifiable in nature, is there to ensure that any proposals for the appointment and reelection of directors are based on a prior needs assessment of the Board of Directors, as well as to enrich the diversity of knowledge, experience, age and gender from among the Board membership, by following criteria that ensures the existence of adequate diversity among its members as well as the absence of any implicit biases that may lead to discrimination based on age, gender, disability or any other personal circumstance or situation.

The Board of Directors and its committees should have a balanced composition that enriches decision-making and contributes a diversity of points of view, with full compliance with the conditions as to suitability, both individually and jointly, of the Board and its Committees.

In this respect, criteria aimed at ensuring diversity on the Board of Directors serve as an important element in analysing the needs of the Board of Directors when it comes to the selection of directors. This is achieved by using the Board's competencies matrix, which the Nomination and Remuneration Committee regularly updates.

Specifically, diversity criteria may restrict the selection of board members when the assurance of a diverse membership is required so as to benefit the Company by offering a broad range of experiences and perspectives that add value in the decision-making processes of the Board of Directors.

Notably, the Policy sets out diversity criteria in relation to the following categories:

Training and work experience:

Efforts will be made to ensure that the candidates have the necessary skills and proficiencies that either complementary those of the other members of the Board of Directors or that substitute those of any directors that have been replaced.

In this respect, the professional expertise of a candidate will be assessed, either because of his or her academic background or professional experience, or based on a combination of both, allowing for a diversity of profiles to be present on the Board of Directors so as to offer differing perspectives to assist with multidisciplinary and constructive discussions required to make a decision and, ultimately, to enhance the performance of the Board as a whole.

As regards the composition of the committees, members will be appointed from among the directors, selecting in all cases the most appropriate profiles for each committee

In particular, it will be ensured that the directors who form part of the Audit Committee have, as a whole, the requisite knowledge of accounting, auditing and risk management, both financial and non-financial, and of the business. Likewise, and wherever possible, the designation of members of the Nomination and Remuneration Committee should take into account their knowledge and experience in areas such as corporate governance, human resources, the selection of directors and executives, and the design of policies and remuneration plans, in line with the provisions of the regulations of each committee.

Age:

The merits of having directors of various ages shall be appraised, as this age difference may help to generate a variety of opinions and different approaches in debates regarding the issues that must be analysed and agreed upon by the Board of Directors.

Disability

Disability will not be used as a bias that could implicate discrimination in the selection of Directors.

Gender

In the process for selecting directors, gender diversity will be taken into account to ensure a balanced presence of men and women on the Board of Directors.



In this regard, the policy promotes the objective that the number of female directors should represent at all times the percentage of the total number of members of the Board of Directors established by the good governance recommendations or, where applicable, by law.

In 2021, the General Shareholders' Meeting resolved to re-elect an independent director for the bylaw-mandated term of four years, upon the recommendation of the Nomination and Remuneration Committee. This process complied rigorously with the provisions of CAF's Diversity and Director Selection Policy, as indeed confirmed by the Nomination and Remuneration Committee in its annual report verifying compliance with the policy in December 2021, as will be explained at greater length in section C.1.7 of this report.

The result of this re-election process, and of the appointments agreed in previous years, is a balanced and highly qualified Board of Directors with extensive experience, enriched with skills that are genuinely relevant to the company's future strategy and committed to the diversity objectives set out in the Policy.

C.1.6 Describe the measures, if any, agreed upon by the nomination committee to ensure that selection procedures do not contain hidden biases which impede the selection of female directors and that the company deliberately seeks and includes women who meet the target professional profile among potential candidates, making it possible to achieve a balance between men and women. Also indicate whether these measures include encouraging the company to have a significant number of women in executive positions:

Explanation of measures

CAF's Nomination and Remuneration Committee ensures that when covering new vacancies, the selection processes being utilised are not implicitly impartial and do not hinder the selection of female directors, thus it includes women with the expected profile among potential candidates and under the same conditions to balance the men and women representation. This objective is stipulated in point 5 of the current Company's Director Diversity and Selection Policy. Likewise, Article 3 of the Committee's Regulations establishes, as one of its duties, that of "Establishing a target level of representation of the gender with the lowest representation on the Board of Directors and issuing guidelines on how to achieve that target".

Meanwhile, the Diversity and Director Selection Policy expressly sets out to ensure that the number of female directors should represent at all times the percentage of the total number of members of the Board of Directors established by the good governance recommendations or, where applicable, by law.

This objective has resulted in significant progress in recent years in terms of the presence of women on the Board of Directors. Thus, from 2017 to 2020, CAF continuously met the target of achieving at least 30% of women on the Board, as set for 2020 in Recommendation no. 14 of the Code of Good Governance (CGG) of Listed Companies. Subsequently, in 2020, the number of female directors increased to four, and since then it has stood at 36.36% of the total number of directors; above the minimum of 30% of board members required by the CGG for 2021 and very close to the 40% that Recommendation 15 of the CGG defines as a target to be reached in 2022. Notably, both committees attached to the Board are chaired by women.

As regards senior executives, the Company maintains a clear commitment to equality objectives that promote the creation of mechanisms that facilitate the access of all available talent to managerial positions, irrespective of their gender. In this regard, it should be noted that the Group's Legal and Compliance Department is led by a woman who is an executive director and Secretary to the Board. Additionally, the Head of Internal Audit is a woman.

The Company is also seeking to include more women in the management committees of the Group's business units and at various subsidiaries, having made significant progress in recent years.

If in spite of any measures adopted there are few or no female directors or senior managers, explain the reasons for this:

Explanation of reasons

CAF promotes equality in the selection and promotion processes, and is advancing in the implementation of measures that ensure a balanced representation of women and men at the various levels within the organisation. In fact, as explained in the previous sections, the Company has been making progress in recent years in relation to the incorporation of women both in the Board of Directors and in managerial positions within the organisation.

As provided for in CAF's Code of Conduct, the Sustainability Policy and the Diversity and Director Selection Policy, the Company is committed to respecting diversity and the right to equal treatment between women and men.



To this end, the Group, under the leadership of the Human Resources Department, actively promotes the absence of all discrimination, direct or indirect, especially on grounds of gender, as well as equal opportunities, through internal policies and strategies.

In turn, the Collective Agreement of CAF, S.A. states its aim to encourage women's access to employment and supports the effective application of the principle of equality and absence of discrimination in working conditions between women and men.

Also, the existence of an Equality Committee in the Company should be noted, which is responsible for the implementation and monitoring of equality plans and, in particular, of annually supervising the equality indicators in the personnel selection and promotion processes.

In view of all of the above, the measures that have been implemented will foreseeably lead to a progressive increase in the number of women in executive positions at the Group in the coming years.

C.1.7 Explain the conclusions of the nomination committee regarding verification of compliance with the policy aimed at promoting an appropriate composition of the Board of Directors.

On 16 December 2021, the Nomination and Remuneration Committee issued its annual report on the verification of compliance with the Diversity and Director Selection Policy for the year.

In 2021, the committee ensured the proper application of the policy in the process that led to the re-election of independent director Julián Gracia Palacín, as agreed upon at the General Shareholders' Meeting of 5 June, concluding that the provisions thereof had been satisfactorily complied with both in relation to the selection process and in terms of the conditions that the candidates had to meet in terms of good standing, fitness for office, experience, training, qualification, dedication and commitment to the position of director.

More precisely, the report noted that the motion to re-elect the director was based on an analysis of the Board's actual needs, in accordance with the competencies matrix, in order to promote diversity and avoid any implicit bias that might lead to discrimination based on reasons of age, gender, disability, or any other personal attribute.

Therefore, both the Board and the committee were of the opinion that the candidate's continued presence as a director and as a member of the same Nomination and Remuneration Committee would help to effectively enhance the diversity and balance already existing in the composition of both bodies by consolidating a significant presence of independent directors and contributing extensive knowledge and experience in areas of value to the Company.

Following this re-election and appointments in previous years, the Board of Directors comprises 11 members, which is within the limit established in the Bylaws, the Board Regulations and in Recommendation 13 of the CGG.

Its composition is balanced and the training and experience of its members is diverse, all of them being highly qualified and possessing extensive professional experience. As a result, the body brings together various competencies that are relevant to the Company's future strategy. It also has a variety of ages and gender diversity, as well as a significant percentage of independent directors, in line with the best Corporate Governance practices.

C.1.8 If applicable, explain the reasons for the appointment of any proprietary directors at the request of shareholders with less than a 3% equity interest:

Name or company name of shareholder	Reason
No data	

Detail any failure to address formal requests for Board representation form shareholders with ownership interests equal to or exceeding
those of others at whose request proprietary directors were appointed. If so, explain the reasons why the request was not entertained:

Yes

No

[√]



C.1.9 Indicate the powers, if any, delegated by the Board of Directors, including those relating to the option of issuing or repurchasing shares, to directors or board committees.

Name of director	Brief description
T N A D T A 3/16/D N A A D'T I N 6/2 / / Y I N I A / 2 A	Delegation of all Board powers, pursuant to law and the Company Bylaws save for those which the law stipulates that cannot be delegated.

C.1.10. Identify any members of the Board who are also directors, representatives of directors or managers in other companies forming part of the listed company's group:

Name of director	Name of group member	Position	Does the director have executive powers?
MR JAVIER MARTÍNEZ OJINAGA	CAF ARGELIA EURL	Sole Director	YES
MR JAVIER MARTÍNEZ OJINAGA	CAF CHILE S.A.	Chairman	NO
MR JAVIER MARTÍNEZ OJINAGA	CAF DEUTSCHLAND GmbH	Sole Director	YES
MR JAVIER MARTÍNEZ OJINAGA	CAF FRANCE SAS	Chairman	YES
MR JAVIER MARTÍNEZ OJINAGA	CAF INDIA PRIVATE LTD	Executive Director	YES
MR JAVIER MARTÍNEZ OJINAGA	CAF NEW ZEALAND LIMITED	Director	YES
MR JAVIER MARTÍNEZ OJINAGA	CAF RAIL AUSTRALIA PTY LTD	Executive Director	YES
MR JAVIER MARTÍNEZ OJINAGA	CAF SISTEME FEROVIARE, S.R.L.	Sole Director	YES
MR JAVIER MARTÍNEZ OJINAGA	CONSTRUCCIONES Y AUXILIAR DE FERROCARRILES, CAF COLOMBIA S.A.S.	Sole Director	YES
MR JAVIER MARTÍNEZ OJINAGA	CAF INVESTMENT PROJECTS, S.A.U.	Director	YES
MR JAVIER MARTÍNEZ OJINAGA	TRENES CAF VENEZUELA, C.A.	Sole Director	YES
MR JAVIER MARTÍNEZ OJINAGA	CAF HUNGARY Korlátolt Felelösségu Társaság	Sole Director	YES
MR JAVIER MARTÍNEZ OJINAGA	CAF NETHERLANDS B.V.	Sole Director	YES



Name of director	Name of group member	Position	Does the director have executive powers?
MR JAVIER MARTÍNEZ OJINAGA	CAF BELGIUM, S.P.R.L.	Sole Director	YES
MR JAVIER MARTÍNEZ OJINAGA	CAF NORWAY AS	Sole Director	YES
MS MARTA BAZTARRICA LIZARBE	CTRENS COMPANHIA DE MANUTENÇAO, S.A.	Director	NO
MS MARTA BAZTARRICA LIZARBE	PROVETREN, S.A. de C.V.	Director	NO

C.1.11 List the positions of director, administrator or director, or their representative, held by the directors or representatives of directors who are members of the company's board of directors in other entities, whether or not they are listed companies:

Identity of the director or representative	Company name of the listed or non-listed entity	Position
MR ANDRÉS ARIZKORRETA GARCÍA	Circle of Basque Businessmen	VICE CHAIRMAN
MR JAVIER MARTÍNEZ OJINAGA	CIC NANOGUNE Cooperative Research Center	CHAIRMAN
MR JAVIER MARTÍNEZ OJINAGA	Association for the Advancement of Management (APD)	DIRECTOR
MS CARMEN ALLO PÉREZ	eDreams ODIGEO, S.A.	DIRECTOR
MR JUAN JOSÉ ARRIETA SUDUPE	Technological Center of the University of Navarra (CEIT)	DIRECTOR
MS ANE AGIRRE ROMARATE	Vesper Solutions, S.L.	SOLE DIRECTOR
MS ANE AGIRRE ROMARATE	University of Deusto	DIRECTOR
MS ANE AGIRRE ROMARATE	Novia Salcedo Foundation	DIRECTOR
MS ANE AGIRRE ROMARATE	Basque Group of the Club of Rome	DIRECTOR
MS IDOIA ZENARRUTZABEITIA BELDARRAIN	Voluntary Social Welfare Entity ZAINTZA	DIRECTOR
MS IDOIA ZENARRUTZABEITIA BELDARRAIN	Voluntary Social Welfare Entity HAZIA	DIRECTOR
MS IDOIA ZENARRUTZABEITIA BELDARRAIN	Voluntary Social Welfare Entity GAUZATU	DIRECTOR
MR MANUEL DOMÍNGUEZ DE LA MAZA	INDUMENTA PUERI, S.L.	DIRECTOR

Since the CNMV form does not allow users to select specific positions at foundations and other non-commercial entities, the following positions qualify as DIRECTORSHIPS:

- Mr Javier Martínez Ojinaga is a member of the Governing Council of Association for Management Progress (APD).
- Mr Juan José Arrieta Sudupe is a member of the Strategic Board of Technological Center of the University of Navarra (CEIT).
- Ms Ane Agirre Romarate is a member of the Governing Council of Deusto University. She is also a member of the Board of Trustees of Novia Salcedo Foundation and on the Board of Directors of the Basque Group of the Club of Rome.



- Ms Idoia Zenarrutzabeitia Beldarrain is a member of the Governing Council of voluntary social welfare entities EPSV ZAINTZA, HAZIA and GAUZATU.

Once again, because the form does not allow users to select executive positions, please note that Manuel Domínguez de la Maza is General Manager of Mayoral Moda Infantil, S.A.U., in addition to holding the position indicated in the above table.

Of the positions identified in this section C.1.11, the following are remunerated:

Ms Carmen Allo Pérez: The positions indicated in the table above are remunerated.

Ms Ane Agirre Romarate: Her position of director at Vesper Solutions, S.L. is remunerated.

Mr Manuel Domínguez de la Maza: The positions indicated in this section are remunerated.

Indicate, where appropriate, the other remunerated activities of the directors or directors' representatives, whatever their nature, other than those indicated in the previous table.

Identity of the director or representative	Other paid activities
MS CARMEN ALLO PÉREZ	• Chairwoman of the Investment Committee of Crisae Private Debt S.L.U. (debt fund held by Banco Sabadell) • Associate Lecturer at Instituto de Empresa
MR JUAN JOSÉ ARRIETA SUDUPE	Collaborator with Deusto Business School attached to Deusto University on various executive training programmes.

C.1.12 Indicate whether the company has established rules on the maximum number of company boards on which its directors may sit
explaining if necessary and identifying where this is regulated, if applicable:

[\[\]]	Yes
f 1	No

Explanation of the rules and identification of the document where it is regulated

Article 23.2.b) of the Regulations of the Board of Directors states that no director shall belong simultaneously to more than four Boards of Directors in listed companies other than the Company or its group.

C.1.13 Indicate the remuneration received by the Board of Directors as a whole for the following items:

Remuneration accruing in favour of the Board of Directors in the financial year (thousands of euros)	7,232
Funds accumulated by current directors for long-term savings systems with consolidated economic rights (thousands of euros)	5,130
Funds accumulated by current directors for long-term savings systems with unconsolidated economic rights (thousands of euros)	200
Pension rights accumulated by former directors (thousands of euros)	

The figure shown in the box titled "Remuneration accruing in favour of the Board of Directors in the financial year" corresponds to the amount stated as total remuneration accrued to the Board of Directors of CAF in the table in section C.1(c) of the Annual Director Remuneration Report of CAF for financial year 2021. This amount includes the vesting of the contributions made in 2021 and prior years to long-term savings systems, amounting to a total of EUR 5,130 thousand.



C.1.14 Identify members of senior management who are not also executive directors and indicate their total remuneration accrued during the year:

Name	Position
MR JOSU IMAZ MURGUIONDO	GENERAL CHIEF OF VEHICLES
MR IBON GARCÍA NEILL	DIRECTOR OF RAILWAY SERVICES
MR URTZI MONTALVO IBARGOYEN	DIRECTOR OF INTEGRAL SOLUTIONS AND SYSTEMS
MR AITOR GALARZA RODRÍGUEZ	CHIEF FINANCIAL AND STRATEGY OFFICER
JESUS MARÍA IBARBIA IRIONDO	DIRECTOR OF TECHNOLOGY
MR GORKA ZABALEGI AGINAGA	CHIEF HUMAN RESOURCES OFFICER
MS IRUNE LÓPEZ FERNÁNDEZ	INTERNAL AUDITOR

Number of women in executive positions	
Women as a percentage of the total executive positions	
Total remuneration of senior management (thousands of euros)	2,004

C11	5 In	ndicate	whether	the	Roard	regulations	were	amended	during	the	vear
C.1.1	υп	luicaic	WIICUICI	uic	Doaru	regulations	WCIC	annemucu	uuring	uic	ycai

[1	/ <u>]</u>	Yes
[1	No

Description of amendments

On 16 December 2021, the Board of Directors unanimously approved a number of amendments to its Regulations. These amendments largely affected Articles 5, 8, 9, 13, 14, 15, 16, 21, 22, 24, 25, 27, 29, 30 and 31, in order to adapt them to the new provisions of the Capital Companies Act introduced by Law 5/2021 of 12 April, on the encouragement of long-term shareholder engagement at listed companies, in coordination with the amendment of the Company Bylaws and the Regulations of the General Meeting approved at the General Shareholders' Meeting held on 5 June 2021.

More precisely, the reform of the Regulations of the Board of Directors pursues the following objectives:

- (i) To incorporate the new basic approval and disclosure regime applicable to related-party transactions introduced by Law 5/2021 and, in particular, to amend Articles 5, 25 and 27 and include new Articles 29, 30 and 31.
- (ii) To eliminate the references to directors who are legal persons in accordance with article 529 bis 1) LSC, which states that the Board of Directors of listed companies shall be composed exclusively of natural persons; and, in particular, to amend articles 15, 24 and 27.
- (iii) To amend Article 8 to clarify the separation of functions between Chairman and Chief Executive Officer in accordance with Article 35 of the Company Bylaws.
- (iv) To amend Articles 8 and 9 to include the regime for the replacement of the Chairman and the Secretary in the event of their occasional absence.
- (v) To explicitly introduce into Article 14 the content of Recommendations 23 and 28 of the Code of Good Governance, which the Company had already been observing. The quorum and voting regime of Article 31 of the Company Bylaws is also amended in this article.
- (vi) To include other technical improvements in Articles 13 and 22.

The amended Regulations were filed at the Companies Registry of Guipúzcoa on 5 January 2022 and disclosed to the CNMV on 14 January 2022. It has also been published on CAF's corporate website (https://www.caf.net/en/accionistas-inversores/gobierno-corporativo/reglamento-consejo-administracion.php) since 14 January 2022.

C.1.16 Specify the procedures for selection, appointment, re-election and removal of directors.

List the competent bodies, steps to follow and criteria applied in each procedure.

The Board of Directors shall be composed of no less than seven and no more than fifteen members freely appointed by the General Annual Meeting or, in case of early vacancy, by the same Board through co-option. The director does not need to be a shareholder. The prohibitions



and incompatibilities prescribed by law (Art. 29 of the Company Bylaws) will apply. Should a vacancy occur during the Directors were appointed, the Board of Directors may cover them until the first General Meeting is held. Should the vacancy take place once the General Meeting has been called but before it is held, the Board of Directors may appoint a director until the following General Meeting is held. Should the vacancy be for the position of Chairman or Chief Executive Officer, the Board of Directors may cover the vacancies and temporarily appoint a Chairman. The Board may also appoint a Chief Executive Officer with the favourable vote of two thirds of its members. Such appointments shall be fully effective until the first General Shareholders' Meeting (Article 33 of the Company Bylaws). Additionally, in exercising its powers to lay proposals before the General Meeting and of co-option in case of vacancies, the Board shall ensure the balance of Board membership, with a broad majority of non-executive directors and an adequate proportion between proprietary and independent directors; the latter to represent at least one third of total Board membership (Art. 7 of the Regulations of the Board of Directors).

Additionally, Board Regulations establishes the following rules related to the appointment of directors: Any appointment or re-election proposal submitted by the Board of Directors to the General Meeting for approval and any appointments made by the Board by virtue of its powers of co-option must be preceded by the corresponding proposal from the Nomination and Remuneration Committee in the case of independent directors, and from the Board for all other director categories. The proposal shall be accompanied with an explanatory report issued by the Board of Directors, assessing the competence, experience and merits of the proposed candidate, to be attached to the General Meeting or Board of Directors' Meeting minutes. The proposal for the appointment or re-election of any non-independent director shall also be preceded by a report from Nomination and Remunerations Committee. Should the Board decide not to follow any proposal submitted by the Nomination and Remuneration Committee, it must submit and minute its reasons for such decision. (Art. 15 of the Regulations of the Board of Directors).

Continued in section H.

C.1.17 Explain to what extent the annual evaluation of the Board has given rise to significant changes in its internal organisation and in the procedures applicable to its activities:

Description of amendments

The Board of Directors, on the basis of previous reports issued by the committees, the results of which were positive, has positively evaluated the performance of the Board and its committees in 2021 and has verified that all Action Plans put in place for that year had been fulfilled.

Furthermore, within the scope of this evaluation process, the Board of Directors has established various Action Plans for 2022, although they will not give rise to any significant change in the internal organisation or in the procedures applicable to its activities.

Describe the evaluation process and the areas evaluated by the Board of Directors with or without the help of an external advisor, regarding the functioning and composition of the Board and its committees and any other area or aspect that has been evaluated.

Description of the evaluation process and evaluated areas

In accordance with Article 5.5 of the Board Regulations, the Board of Directors must perform an annual assessment of its functioning and that of its committees, and it must propose, on the basis of its findings, an action plan to correct any deficiencies found. To this end, the Board relies on the reports prepared by the committees relating to their own assessment and, in the case of the Nomination and Remuneration Committee, the report relating to the Board assessment.

In accordance with the rules established in the Spanish National Securities Market Commission (CNMV) Technical Guide 1/2019 on Nomination and Remuneration Committees published on 27 February, the following main areas were analysed in relation to 2021:

- a) Quality and efficiency of the functioning of the Board, including the degree to which the contributions of its members are effectively used.
- b) Size, composition and diversity of the Board and its committees.
- c) The performance of the Chairman of the Board and the Chief Executive of the Company.
- d) Performance and input of each director, paying special attention to those in charge of the various Board committees;
- e) Meeting frequency and duration.
- f) Contents of the agenda and adequacy of the time devoted to discussing the various topics according to their importance;
- g) Quality of the information received.
- h) Breadth and openness of the debates.
- i) If the decision-making process is dominated or strongly influenced by one member or a small group of members.



From the methodological standpoint, the indicators taken into consideration included, among others, the degree to which the Board and the committees comply with applicable legal and regulatory requirements, guidelines and best practices in the area of corporate governance and the internal regulatory compliance system, and the level of achievement of the plans and goals set for the year in question.

As a result of this process, the Board of Directors' assessment of its work and that of its members and Committees in 2021 was positive, in line with the favourable conclusions given in the preliminary reports prepared by the Committees, which the Board of Directors approved at the meeting held on 16 December 2021, together with the report of the independent external evaluator. Specifically, the Board verified that all the action plans put in place during the year were completed satisfactorily.

Based on these conclusions, the Board has drawn up various Action Plans to be undertaken in 2022, which will allow both the Board and its committees to make further progress towards the design of and compliance with the company's internal regulatory compliance system.

C.1.18 Provide details, for years in which the evaluation was carried out with the help of an external advisor, of the business

C.1.19 Indicate the cases in which directors are obliged to resign. Directors must tender their resignation to the Board of Directors and, if the latter sees fit, resign in the following cases: a) When the specific circumstances for which they were appointed, as the case may be, ceased to exist and, in particular, proprietary directors must resign when the shareholder sells its entire shareholding or diminishes it to a level that requires a reduction of the number of proprietary directors. b) If they are found to be in a situation of incompatibility due to a conflict of interest or any other legal reason. c) Should they be processed for any alleged crime or when subject to disciplinary measures for a serious or very serious breach as determined by the supervising authorities. d) When seriously reprimanded by the Nomination and Remuneration Committee when not upholding director obligations, e) When involved in a situation that creates a conflict of interest with the Company and violates the duty to provide information and abstention. f) When they breach the non-competition agreement. The directors shall inform the Board and, where applicable, resign, when situations affecting them arise, that may or may not be related to the duties they discharge within the Company, that may harm its good name and reputation and, in particular, in the event of any criminal case in which they appear as the investigated party, and the progress of any trial. The Board of Directors, having been informed or having otherwise become apprised of any of the situations mentioned in the previous paragraph, will examine the case as soon as possible and, taking into account the specific circumstances, will decide, following a report from the Nomination and Remuneration Committee, the measures to be adopted. All of this will be disclosed in the Annual Corporate Governance Report, unless there are special justifying circumstances, which must be recorded in the minutes. The foregoing is without prejudice to the information that the Company mu
Directors must tender their resignation to the Board of Directors and, if the latter sees fit, resign in the following cases: a) When the specific circumstances for which they were appointed, as the case may be, ceased to exist and, in particular, proprietary directors must resign when the shareholder sells its entire shareholding or diminishes it to a level that requires a reduction of the number of proprietary directors. b) If they are found to be in a situation of incompatibility due to a conflict of interest or any other legal reason. c) Should they be processed for any alleged crime or when subject to disciplinary measures for a serious or very serious breach as determined by the supervising authorities. d) When seriously reprimanded by the Nomination and Remuneration Committee when not upholding director obligations, e) When involved in a situation that creates a conflict of interest with the Company and violates the duty to provide information and abstention. f) When they breach the non-competition agreement. The directors shall inform the Board and, where applicable, resign, when situations affecting them arise, that may or may not be related to the duties they discharge within the Company, that may harm its good name and reputation and, in particular, in the event of any criminal case in which they appear as the investigated party, and the progress of any trial. The Board of Directors, having been informed or having otherwise become apprised of any of the situations mentioned in the previous paragraph, will examine the case as soon as possible and, taking into account the specific circumstances, will decide, following a report from the Nomination and Remuneration Committee, the measures to be adopted. All of this will be disclosed in the Annual Corporate Governance Report, unless there are special justifying circumstances, which must be recorded in the minutes. The foregoing is without prejudice to the information that the Company must release, if required, at the time of the adoption of the correspon
were appointed, as the case may be, ceased to exist and, in particular, proprietary directors must resign when the shareholder sells its entire shareholding or diminishes it to a level that requires a reduction of the number of proprietary directors. b) If they are found to be in a situation of incompatibility due to a conflict of interest or any other legal reason. c) Should they be processed for any alleged crime or when subject to disciplinary measures for a serious or very serious breach as determined by the supervising authorities. d) When seriously reprimanded by the Nomination and Remuneration Committee when not upholding director obligations. e) When involved in a situation that creates a conflict of interest with the Company and violates the duty to provide information and abstention. f) When they breach the non-competition agreement. The directors shall inform the Board and, where applicable, resign, when situations affecting them arise, that may or may not be related to the duties they discharge within the Company, that may harm its good name and reputation and, in particular, in the event of any criminal case in which they appear as the investigated party, and the progress of any trial. The Board of Directors, having been informed or having otherwise become apprised of any of the situations mentioned in the previous paragraph, will examine the case as soon as possible and, taking into account the specific circumstances, will decide, following a report from the Nomination and Remuneration Committee, the measures to be adopted. All of this will be disclosed in the Annual Corporate Governance Report, unless there are special justifying circumstances, which must be recorded in the minutes. The foregoing is without prejudice to the information that the Company must release, if required, at the time of the adoption of the corresponding measures. The Board of Directors, based on a proposal from the Nomination and Remuneration Committee. When a director resigns from their position before their tenure expir
Company, that may harm its good name and reputation and, in particular, in the event of any criminal case in which they appear as the investigated party, and the progress of any trial. The Board of Directors, having been informed or having otherwise become apprised of any of the situations mentioned in the previous paragraph, will examine the case as soon as possible and, taking into account the specific circumstances, will decide, following a report from the Nomination and Remuneration Committee, the measures to be adopted. All of this will be disclosed in the Annual Corporate Governance Report, unless there are special justifying circumstances, which must be recorded in the minutes. The foregoing is without prejudice to the information that the Company must release, if required, at the time of the adoption of the corresponding measures. The Board of Directors shall not propose the removal of independent directors before the expiry of their tenure as mandated by the bylaws, except where just cause is found by the Board of Directors, based on a proposal from the Nomination and Remuneration Committee. When a director resigns from their position before their tenure expires, they must sufficiently explain their reasons or, in the case of non-executive directors, their opinion on the reasons for removal by the Annual General Meeting, in a letter sent to all members of the Board of Directors. (Art. 18 of the Regulations of the Board of Directors). C.1.20 Are qualified majorities other than those established by law required for any particular kind of decision?
[] Yes
[√] No
If so, describe the differences.
C.1.21 Explain whether there are any specific requirements, other than those relating to directors, for being appointed as chairman of t Board of Directors.
[] Yes
$[\sqrt{}]$ No



Number of meetings in situ of at least 80% of directors

ANNUAL CORPORATE GOVERNANCE REPORT OF LISTED PUBLIC LIMITED COMPANIES

C.1.22 Indicate whether the articles	s of incorporation or Board regulations establish any limit as to the age of directors:
[] Yes [√] No	
	s of incorporation or Board regulations establish any term limits for independent directors other or any other additional requirements that are stricter than those provided by law:
[] Yes [√] No	
to vote in Board meetings, i may hold, as well as whether	s of incorporation or Board regulations establish specific rules for appointing other directors as proxy if so the procedure for doing so and, in particular, the maximum number of proxies that a director er any limit has been established regarding the categories of director to whom votes may be simposed by law. If so, provide a brief description of the rules.
they cannot do so personally, may confer their representation	the Board of Directors' Regulations determine that directors shall make every effort to attend Board meetings and, when entation to another director in writing addressed to the Board Chairman, with no restriction on the number of proxies that a separate proxy must be granted for each meeting. Proxy may be granted in writing through any means and shall include a matters mentioned in the agenda.
These same rules also insist that non-executive directed	ors may only confer their proxy on a fellow non-executive director.
Also indicate, if applicable,	tings held by the Board of Directors during the year. the number of times the Board met without the chairman being present. Meetings where the xy instructions are to be counted as attended.
Number of board meetings	9
Number of board meetings held without the chairman's presence	0
Indicate the number of mee representation of any execu	etings held by the coordinating director with the other directors, where there was neither attendance notive director:
Number of meetings	0
Indicate how many meeting	gs of the various Board committees were held during the year:
Number of meetings held by the AUDIT COMMITTEE	10
Number of Meetings held by the APPOINTMENTS AND REMUNERATION COMMITTEE	5
C.1.26 Indicate the number of meet	tings held by the Board of Directors during the year with member attendance data:

9



Attendance in person as a % of total votes during the year			98.98
Number of meetings attended in person, or by proxies granted with specific instructions,	by all the d	irectors	9
% of votes cast by attendees or proxies granted with specific instructions, as % of the total	al votes dur	ing the year	100.00
C.1.27 Indicate whether the individual and consolidated financial statements sub [$\sqrt{\ }$] Yes	omitted to th	ne Board for issue are c	ertified in advance:
[] No Identify, if applicable, the person(s) who certified the individual and corfor issue by the Board:	solidated fi		-
Name		Posit	10n
MR JAVIER MARTÍNEZ OJINAGA	E	Executive Director	
MR AITOR GALARZA RODRÍGUEZ	C	Chief Financial and Stra	ategy Officer
C.1.28 Explain the mechanisms, if any, established by the Board of Directors to General Shareholders' Meeting are prepared in accordance with account			ts it presents to the
The Board of Directors will submit to the General Meeting the financial statements prepared in accordance wit qualification, the Chair of the Audit Committee will clearly explain at the General Meeting the opinion of the Opinion will be made available to shareholders at the time of publication of the call to the General Meeting, tog of the Board Regulations).	ommittee on i	ts content and scope. Also, a	summary of that
To this end, the separate and consolidated financial statements are subject to prior review by the Company's Au supervising and evaluating the preparation, presentation and completeness of the financial and non-financial in checking compliance with legal provisions, the appropriate definition of the scope of consolidation and the cor	formation on th	ne Company and, where appro	opriate, the Group,

recommendations or proposals to the Board of Directors, aimed at safeguarding its completeness (Article 3 of the Regulations of the Audit Committee). It is also the responsibility of the Audit Committee to regularly collect information from the auditors on the auditing process and in particular on any discrepancies that may arise between the auditors and the Company's management. When the audit has been completed, the Committee shall review, along with the external auditor, any significant findings brought

to light from these tasks, as well as the content of its mandatory reports. (Article 13 of the Audit Committee Regulations).

C.1.29 Is the secretary of the Board also a director?

Yes

No

[\[\]

[]

Financial statements for the year 2020 as well as previous years were approved by the Board of Directors without qualifications.



If the secretary is not a director, complete the following table:

C.1.30 Indicate the specific mechanisms established by the company to safeguard the independence of the external auditors, and any mechanisms to safeguard the independence of financial analysts, investment banks and rating agencies, including how legal provisions have been implemented in practice.

Mechanisms to preserve the independence of external auditors:

In addition, according to the Company's Bylaws, the Audit and Compliance Committee is responsible for managing the relationships with the external auditors in other to gather information on matters that may call the auditor's independence into question, to be analysed by the Committee, as well as any other matters related to the auditing process, and any other disclosures set forth in accounting and auditing legislation and auditing standards. In any case, they must receive, on an annual basis from the external auditor, a statement affirming its independence in relation to the Company or companies directly or indirectly connected to such, as well as the information of any type of additional services rendered and corresponding fees received from these entities by the auditor, or by persons or entities associated to the latter, pursuant to the governing regulations concerning the undertaking of account auditing. Similarly, according to bylaws, every year the Audit Committee is required to issue, prior to the issuance of the audit report, an annual report containing an opinion on the auditor's independence (Article 37 bis of the Company Bylaws).

Pursuant to the foregoing, the Audit Committee has its own Regulations governing its nature, composition, functions, terms of reference and powers. Pursuant to such Regulations, the Audit Committee is responsible for the following functions linked to the external auditor and to preserve its independency: (i) submitting, to the Board of Directors, the proposals for the selection, appointment, reappointment and removal of the Company's external auditor, being responsible also for the selection process, pursuant to Article 16, paragraphs 2, 3, 5 and 17.5 of Regulation (EU) 537/2014 of 16 April, as well as his or her terms of employment, and regularly collecting information about the audit plan and its execution while also ensuring the external auditor's independence when carrying out its duties; (ii) establishing the appropriate relationships with the external auditor to receive information on those matters that may threaten or compromise its independence, for scrutiny by the Commission, and any other matters related to the process of auditing the accounts and, as the case may be, the authorisation of services other than those prohibited, on the terms set out in Articles 5.4 and 6. 2.b) of Regulation (EU) No. 537/2014, of 16 April, and in the provisions of Title I, Chapter IV, section 3 of Spanish Law 22/2015 of 20 July, on account auditing, in relation to auditor independence, as well as any other communications provided for in applicable legislation on auditing of accounts and in auditing standards. In any case, they must receive, on an annual basis from the external auditor, a statement affirming its independence in relation to the Company or companies directly or indirectly connected to such, as well as detailed information and a breakdown for any type of additional services rendered and corresponding fees received from these entities by the auditor, or by persons or entities associated to the latter, pursuant to the governing regulations concerning the undertaking of account auditing. (iii) issuing, prior to the issuance of the audit report, an annual report stating its opinion on whether the independence of the account auditors or audit firms has been compromised. This report must contain a reasoned evaluation of each and every one of the aforementioned additional services rendered, as referred to in the foregoing point, taken on an individual basis and as a whole, other than statutory audit services and on the independence regime or on the audit regulations. In compliance with recommendation no. 6 CBG, the Company posts the report of the Audit Committee on the independence of the external auditor on its corporate website in due course ahead of the date of the AGM; (iv) ensuring that the remuneration of the external auditor for their work does not compromise their quality or independence, and also setting an indicative limit on the fees that the auditor may receive annually for non-audit services; (v) ensuring that the external auditor holds an annual meeting with the Board in plenary session to report on the work carried out, the progress in the accounting situation, and the risks to which the Company is exposed; (vi) ensuring that the company and the external auditor adhere to current regulations on the provision of non-audit services, the limits on the concentration of the auditor's business and, in general, other requirements designed to safeguard auditors' independence; (vii) investigating the circumstances giving rise to the resignation of any external auditor should this situation arise; (viii) supervising that the Company reports any change of auditors through the CNMV, with an accompanying statement of any disagreements arising with the outgoing auditors and the reasons behind them; (ix) carrying out a final assessment of the auditor's performance and how it has contributed to the quality of the audit and the completeness of the financial information. (Art. 3 of the Audit Committee Regulations). As for relations with the auditors, the same Regulation of the Audit Committee in article 13 determines that (i) any communications between the committee and the auditors will be fluent, ongoing and in accordance with the obligations under the governing regulations regarding the activity of the audit of accounts, without compromising the independence of the auditor or the effectiveness of the audit process and procedures; (ii) any communication with the auditor must be planned for in a schedule of annual meetings, where most of these are not to be attended by the Company's management; and (iii) the Audit Committee shall regularly receive information on the audit process from the auditors and specifically on any discrepancies that may arise between the auditors and the Company's management.

When the audit has been finalised the Committee will review, along with the external auditor, any significant findings brought to light from these tasks, as well as the content of its mandatory reports.

Continued in section H

C.1.31 Indica	ate whether the company changed its external auditor during the year. If so, identify the incoming and outgoing auditors
[√]	Yes
[]	No



[√]

No

ANNUAL CORPORATE GOVERNANCE REPORT OF LISTED PUBLIC LIMITED COMPANIES

Outgoing auditor	Incoming auditor		
Deloitte, S.L.	Ernst & Young, S.L.		

The Annual General Meeting of the Company, held on 13 June 2020, resolved to appoint Ernst & Young, S.L. as auditors of the separate annual accounts of Construcciones y Auxiliar de Ferrocarriles, S.A. and of the consolidated annual accounts of Construcciones y Auxiliar de Ferrocarriles, S.A. and Subsidiaries, i.e. for the separate and consolidated annual accounts, for the years ended 31 December 2021, 2022 and 2023.

annual accounts, for the years ended 31 December 2	2021, 2022 and 2023.			
If there were any disagreem	ents with the outgoing au	ditor, explain their co	ntent:	
[] Yes [√] No				
C.1.32 Indicate whether the audit fi it received for such work ar audit work:	-	-		p and, if so, state the amount of fee to the company and/or its group for
[√] Yes [] No				
	Company	Group Companies	Total	
Amount invoiced for non-audit services (thousand euros)	58	29	87	
Amount invoiced for non-audit services/Amount invoiced for audit work (in %)	36.16	4.72	11.32	
All non-audit services provided to the CAF Group to Committee within the framework of the procedure of the committee within the framework of the procedure of the committee within the framework of the procedure of the committee the Audit Law; and (iii) were below the maxiful well as the more restrictive limit set by the Commit these services, verifying that the estimated amounts are contact the content and extended the content and extended to the content and extended the content and extended to the content and extended the content and extend	described above. More precisely: Tied that the services included in mum limit provided for in Articl tee itself in the interests of greate dit presented to the Audit Comminad not been exceeded and that so, report on the financial the reasons given to share.	the proposal for non-audit see e 4.2 of Regulation (EU) No er prudence, at 50% of the aviittee the comparison between no unapproved services had statements for the precebolders at the general	prices for the year 202 537/2014 and Article derage audit fee for the in the approved budget f been arranged.	1: (i) were reasonable; (ii) were permitted 41.1 of Spanish Audit Law 22/2015, as last three years. For 2021 and the actual fees incurred for
[] Yes				



C.1.34 Indicate the number of consecutive years for which the current audit firm has been auditing the company's individual and/or consolidated financial statements. Also, indicate the number of years audited by the current audit firm as a percentage of the total number of years in which the financial statements have been audited:

	Individual	Consolidated
Number of consecutive years	1	1
	Individual	Consolidated
Number of years audited by the current audit firm/number of years in which the company has been audited (in %)	2.27	4.76

C.1.35 Indicate whether	there is a procedure for directors to	be sure of having the information	necessary to prepare the meetings
of the governing	bodies with sufficient		
time:			

[√]	Yes
[]	No

Explanation of procedure

The Board approves, at its December meetings, the Board calendar for next year, so that the Directors know the dates of meetings early enough to prepare some of the subjects to be dealt with on them as a guiding plan is established on the subjects to be addressed in every Board Meeting. There are at least eight meetings per year, with at least one meeting held every quarter, with sufficient time in between to prepare and scrutinise the necessary information. In addition, regular Board meetings must be announced at least five days in advance, although in practice this is done earlier. The call also includes the meeting's agenda, and the documents that must be previously reviewed by the directors in sufficient time ahead of the meeting. In any case the directors have the right to request all the information they may reasonably need regarding the Company and its group in furtherance of their duties. Such right to information should be channelled via the Chairman of the Board who, with the assistance of the Secretary to this end, shall facilitate the information, identify the Company's appropriate interlocutors or decide on the suitable measures for the requested inspection or examination.

C.1.36 Indicate whether the company has established rules obliging directors to inform the Board of any circumstances, whether or not related to their actions in the company itself, that might harm the company's standing and reputation, tendering their resignation where appropriate. If so, provide details:

[1	√]	Yes
[]	No

Explain the rules

As established in Article 18 of the Regulations of the Board of Directors, directors must tender their resignation from their position of director in certain situations, especially if they are prosecuted for an alleged criminal offence or when they are subject to disciplinary proceedings for serious or very serious misconduct by the supervisory authorities. Similarly, directors shall inform the Board and, where appropriate, resign, when situations arise that affect them, whether or not related to their own actions at the Company, that could damage the Company's good name and reputation. This will apply in particular if they become embroiled in any criminal proceedings in which they are under investigation or otherwise party to the proceedings.

The Board of Directors, having been informed or having otherwise become apprised of any of the situations mentioned in the previous paragraph, will examine the case as soon as possible and, taking into account the specific circumstances, will decide, following a report from the Nomination and Remuneration Committee, the measures to be adopted. All of this will be disclosed in the Annual Corporate Governance Report, unless there are special justifying circumstances, which must be recorded in the minutes. The foregoing is without prejudice to the information that the Company must release, if required, at the time of the adoption of the corresponding measures. When a director resigns from their position before their tenure expires, they must sufficiently explain their reasons or, in the case of non-executive directors, their opinion on the reasons for removal by the Annual General Meeting, in a letter sent to all members of the Board of Directors.



been 1	the whether, apart from such special circumstances as may have arisen and been duly minuted the Board of Directors has notified or has otherwise become aware of any situation affecting a director, whether or not related to his or her actions company itself, that might harm the company's standing and reputation:
[]	Yes
[\[\]]	No
C.1.38 Detail	any material agreements entered into by the company that come into force, are modified or are terminated in the event

of a change in control of the company following a public takeover bid, and their effects.

There are no such agreements.

C.1.39 Identify individually as regards directors, and in aggregate form in other cases, and provide details of any agreements between the company and its directors, executives or employees containing indemnity or golden parachute clauses in the event of resignation or dismissal without due cause or termination of employment as a result of a takeover bid or any other type of transaction.

Number of beneficiaries	1	
Type of beneficiary	Description of agreement	
Executive Director	Termination benefit due to termination ordered by the Company for reasons not related with the Director	

Indicate whether, beyond the cases established by legislation, these agreements have to be communicated and/or authorised by the governing bodies of the company or its group. If so, specify the procedures, the cases concerned and the nature of the bodies responsible for their approval or communication:

	Board of Directors	General Shareholders'
Body authorising the severance clauses	$\sqrt{}$	
	Ye s	No
Are these clauses notified to the General Shareholders'	√	

The content of these clauses are shown in the Annual Report on Director Remuneration, which is subject to advisory voting at the General Shareholders' Meeting.

C.2. Committees of the Board of Directors

C.2.1 Provide details of all committees of the Board of Directors, their members, and the proportion of executive, proprietary, independent and other external directors forming them:

AUDIT COMMITTEE			
Name Position Category			
MS CARMEN ALLO PÉREZ	CHAIRWOMAN	Independent	



AUDIT COMMITTEE		
Name	Position	Category
MR JUAN JOSÉ ARRIETA SUDUPE	MEMBER	Other external
MR IGNACIO CAMARERO GARCÍA	MEMBER	Independent

% of executive directors	0.00
% of proprietary directors	0.00
% of independent directors	66.67
% of external directors	33.33

On 29 April 2021, upon the recommendation of the Nomination and Remuneration Committee, the Board of Directors unanimously agreed to remove Mr Javier Martínez Ojinaga from his position on the Audit Committee and to appoint Mr Ignacio Camarero García as an independent director in his stead. The market was informed of this change on the same date the resolution was passed, by means of an Inside Information disclosure sent to the CNMV, as well as through the corporate website.

Explain the functions assigned to this committee, including where applicable those that are additional to those prescribed by law, and describe the rules and procedures for its organisation and functioning. For each of these functions, briefly describe its most important actions during the year and how it has exercised in practice each of the functions assigned to it by law, in the articles of incorporation or in other corporate resolutions.

Organisation:

The Audit Committee shall be made up of three (3) non-executive directors, appointed by the Company's Board of Directors. At least the majority of them shall be independent directors and one of them shall be appointed considering their knowledge and experience on accounting, auditing or both. As a whole, the members of the Committee, and especially its Chair, shall have the knowledge and experience in accounting, auditing and financial and non-financial risk management, as well as the relevant technical knowledge in relation to the business sector to which the Company belongs.

The Board of Directors shall also appoint the Chairman among members acting as independent directors of the Committee. The Chairman shall be replaced every four years but may be re-elected after stepping down for one year. The Board of Directors shall appoint a person to act as Secretary of the Committee, who need not be a director (Article 37 bis of the Company Bylaws and Art. 2 of the Audit Committee Regulations).

Functions:

Its main functions are: a) In relation to the General Meeting: i. Report to the General Shareholders' Meeting on any issues raised that fall within the Committee's remit and, in particular, on the outcome of the audit process, explaining how the audit has helped to ensure the integrity of the financial information and the role that the Committee has played in this process; ii. Ensure that the annual accounts that the Board of Directors presents to the General Shareholders' Meeting are drawn up in accordance with applicable accounting regulations. In the event that the auditor includes any qualification in its report, the Chairof the Committee will clearly explain at the General Meeting the opinion of the Committee on its content and scope. Likewise, a summary of such opinion shall be made available to the shareholders at the time of publication of the announcement of the General Meeting, together with the rest of the proposals, motions and reports of the Board. b) In relation to internal control systems: i. i. Supervise and evaluate the preparation, presentation and completeness of the financial and non-financial information on the Company and, where appropriate, the Group, checking compliance with legal provisions, the appropriate definition of the scope of consolidation and the correct application of accounting standards, and submitting recommendations or proposals to the Board of Directors, aimed at safeguarding its completeness; ii. ii. Supervise the effectiveness of the Company's internal control and, in particular, of the system of Internal Control over Financial Reporting (ICFR); iii. Supervise and evaluate the financial and non-financial risk management and control systems related to the Company and, where appropriate, the Group, including operational, technological, legal, social, environmental, political and reputational risks or those related to corruption. For the purposes of points i. to iii. above, the Committee can, where appropriate, present recommendations or proposals to the Board of Directors and its monitoring deadline; iv. Supervise the Company's internal risk control and risk management function; v. In general, ensure that the policies and systems established in matters of internal control are effectively applied in practice; vi. Supervise compliance with the internal codes of conduct; vii. Establish and supervise a mechanism whereby staff and other people related to the Company and its Group, such as directors, shareholders, suppliers, contractors or subcontractors, can report irregularities of potential importance, including financial and accounting matters, or matters of any other nature related to the Company that may come to their attention within the Company or its Group. This mechanism must guarantee confidentiality and in any case provide for cases in which the communications can be made anonymously, respecting the rights of the whistleblower and the person reported. After the information has been made available through this mechanism and reviewed, and should it be deemed necessary, the Committee must propose any appropriate actions to improve its performance and reduce the risk of any irregularities in the future; viii. Supervise application of the general policy relating to communication of economic and financial, non-financial and corporate information, and to communication with shareholders and investors, voting advisers and other stakeholders. The way in which the Company communicates and interacts with small and medium shareholders shall also be monitored; ix. Ensure that the financial information published on the Company's corporate website is constantly updated and effectively corresponds to the information approved or prepared by the Board of Directors and published on the website of the Spanish National Securities Market Commission (CNMV). If, following the review, the Committee is not satisfied in relation to any issue, it shall notify the Board of its opinion. c) In relation to internal audit:

i. Supervise the Company's internal audit. For these purposes, the Committee may, where appropriate, submit recommendations or proposals to the Board of Directors with deadlines for the follow-up thereof; ii. Ensure the independence of the unit that discharges the internal audit function, which shall report to the chair of the Committee or the non-executive chair of the Board; iii. Propose the selection, appointment and dismissal of the head of the internal audit service;

Continued in section H

Identify the directors who are members of the audit committee and have been appointed taking into account their knowledge and experience in accounting or audit matters, or both, and state the date on which the Chairperson of this committee was appointed.



Name of directors with experience

MS CARMEN ALLO PÉREZ / MR JUAN MR JOSÉ ARRIETA SUDUPE / MR IGNACIO CAMARERO GARCÍA

Date of appointment of the chairperson

08/10/2019

NOMINATION AND REMUNERATION COMMITTEE			
Name Position Category			
MS ANE AGIRRE ROMARATE	CHAIRWOMAN	Independent	
MR LUIS MIGUEL ARCONADA ECHARRI	MEMBER	Other external	
MR JULIÁN GRACIA PALACÍN	MEMBER	Independent	

% of executive directors	0.00
% of proprietary directors	0.00
% of independent directors	66.67
% of external directors	33.33

Explain the functions assigned to this committee, including where applicable those that are additional to those prescribed by law, and describe the rules and procedures for its organisation and functioning. For each of these functions, briefly describe its most important actions during the year and how it has exercised in practice each of the functions assigned to it by law, in the articles of incorporation or in other corporate resolutions.

Organisation:

In accordance with Article 37 ter of the Bylaws, Article 12 of the Board Regulations and Article 4 of the Committee Regulations, the Committee shall be composed of three non-executive Directors, two of which shall be independent. The members of the Committee are appointed ensuring that they have the knowledge, skills and experience appropriate to the functions they are called upon to discharge and, in particular, in areas such as corporate governance, human resources, selection of directors and managers, senior executive functions and design of remuneration policies and plans. The Chairman of the Committee shall be elected by the Board of Directors among Committee members who are Independent Directors.

The Board shall appoint its Secretary, who shall not necessarily hold the office of Director. Committee members will be appointed for a term of four years, and may be re-elected. They will cease to hold office as directors in accordance with a Board resolution, when they resign or for failing to comply with the Regulation requirements or the legal provisions. Renewal, re-election and removal shall correspond to the Board of Directors, as provided for in the law and the Company Bylaws. Also, Committee members who are re-elected as directors in accordance with a resolution of the Annual General Meeting will continue to discharge their functions on the Committee, without the need for new appointment, unless the Board of Directors resolves otherwise (Articles 5 and 6 of the Regulations of the Nomination and Remuneration Committee).

Functions



Articles 37 ter of the Bylaws and 3 of the CNyR Regulations ascribe it the following powers and remit: In relation to appointments and remuneration: 1.- Evaluate the skills, knowledge and experience required of the Board of Directors. For this purpose, it will draw up a matrix with the powers of the Board that defines the functions, knowledge and skills required for candidates to cover each vacancy, periodically updated and shall evaluate the time and dedication required to perform their duties effectively. 2.- Set a representation goal for the gender with less representation on the Board of Directors and prepare recommendations on how to achieve that goal. 3.- Submit to the Board of Directors the proposals for the appointment of independent directors by co-option or, if applicable, for the Annual General Meeting's consideration, as well as the proposals made by the General Meeting for such directors' re-election or removal. 4.- Report the proposals for appointment of the other directors by co-option or submission to the decision of the Annual General Meeting, and propose the re-election or removal of these directors by the Annual General Meeting. 5.- Report the proposal for appointment of the Chairman of the Board of Directors, as well as of the Deputy Chairmen. 6.- Inform the Board of Directors of the appointment or removal of the Secretary. 7.- Submit to the Board of Directors the proposal for the appointment of a Coordinating Independent Director. 8. Report the proposals for the appointment and removal of senior executives and propose the basic terms and conditions of their contracts. 9. Examine and organise the plan for the succession of the Board of Directors' chairman and the Company's chief executive and, as applicable, submit proposals to the Board of Directors to ensure that the succession process takes place in an orderly and planned manner and periodically prepare and review a succession plan for such purpose. 10. Issue a report prior to the Board reprimanding a director for having infringed their obligations as a director. 11.- Inform the Board of Directors about the measures to be adopted when the directors find themselves in situations affecting them, that may or may not be related to the duties they discharge within the company, that could harm its good name and reputation and, in particular, in the event of any criminal case in which they appear as investigated parties. 12.- Report, with prior notice, proposals to remove independent directors made by the Board of Directors before the statutory deadline has elapsed, so that the latter can assess whether just cause exists. 13. Make proposals and issue a report to the Board of Directors regarding the remuneration policy for directors and general managers or those who discharge senior executive functions reporting directly to the Board, executive committees or chief executives, and regarding individual remuneration and the other contractual conditions of the executive directors, ensuring compliance therewith. 14.- Review the remuneration policy applied to directors and senior executives on a regular basis, including share-based remuneration systems and their application, and ensure their individual remuneration is proportionate to what is paid to the other directors and senior executives of the Company.

Continued in section H.

C.2.2 Complete the following table with information regarding the number of female directors who were members of Board committees at the close of the past four years:

		Number of female directors						
	2021		2020		2019		2018	
	Number	%	Number	%	Number	%	Number	%
AUDIT COMMITTEE	1	33.33	1	33.33	1	33.33	1	33.33
NOMINATION AND REMUNERATION COMMITTEE	1	33.33	1	33.33	1	33.33	1	33.33

C.2.3 Indicate, where applicable, the existence of any regulations governing Board committees, where these regulations are to be found, and any amendments made to them during the year. Also indicate whether any annual reports on the activities of each committee have been voluntarily prepared.

AUDIT COMMITTEE: An up-to-date version of the Regulations is available on CAF's website (www.caf.net), in the subsection on Corporate Governance, in the Shareholders and Investors section. The Audit Committee Regulations has been modified by a resolution of the Board of Directors, of 16 December 2021, with the principal objective of:

- Adapt the description of the Committee's functions and duties in relation to related-party transactions and non-financial information to the changes made to the revised text of the Capital Companies Act by Law 5/21 of 12 April, on the encouragement of long-term shareholder engagement at listed companies (Law 5/2021); and
- Include a minimum number of annual meetings, as provided for in the CNMV's Technical Guide 3/2017 for Audit Committees, now that Law 5/2001 has repealed the obligation to publish quarterly financial information.

Also in relation to this Committee, an annual report has been prepared on its activities in 2021, which will be published in accordance with Recommendation 6 of the CNMV's Unified Code of Good Governance for Publicly Listed Companies.

NOMINATION AND REMUNERATION COMMITTEE: The up to date version of the resolution is available in the CAF website (www.caf.net), in the subsection of Corporate Governance, under section Information for Shareholders and Investors.



The Regulations of the Nomination and Remuneration Committee were amended on 16 December 2021 in order to bring the description of the Committee's functions and duties in line with the changes made to the Capital Companies Act by Act 5/21, in relation to the remuneration system for directors, and to include certain technical improvements.

Also in relation to this Committee, an annual report has been prepared on its activities in 2021, which will be published in accordance with Recommendation 6 of the CNMV's Code of Good Governance for listed companies.



D. RELATED-PARTY AND INTRAGROUP TRANSACTIONS

D.1. Explain, where appropriate, the procedure and competent bodies relating to the approval of transactions with related and intragroup parties, indicating the criteria and general internal rules of the entity that regulate the abstention obligations of the affected director or shareholders. Detail the internal information and periodic control procedures established by the company in relation to those related-party transactions whose approval has been delegated by the board of directors.

On 16 December 2021, the Board of Directors resolved to amend its Regulations in order to bring them in line with the new legal regime for related-party transactions at listed companies introduced by Law 5/2021 of 12 April, which had come into force on 3 July 2021.

Pursuant to the provisions of its Regulations, the Board of Directors is responsible, on a non-delegable basis, for approving, subject to a prior report from the Audit Committee, transactions of the Company or companies in its group that qualify as related party transactions, unless such approval falls within the remit of the General Shareholders' Meeting and without prejudice to the possible delegation by the Board of such powers in the situations and under the terms prescribed by law and in the aforementioned Regulations. (Art. 5 of the Regulations of the Board of Directors).

Regarding the approval of related party transactions and the abstention obligations of the affected directors and shareholders, the Board Regulations explicitly state that the power to approve related party transactions whose amount or value is 10% or more of the Company's total assets according to the latest annual balance sheet approved by the Company shall be vested in the General Shareholders' Meeting. When the General Meeting is called to decide on a related party transaction, the shareholder concerned shall be deprived of the right to vote, except where the motion has been approved by the Board of Directors without the majority of independent directors voting against. However, where applicable, the rule of the reversal of the burden of proof provided for in the Capital Companies Act shall apply. The Board of Directors shall have the power to approve all other related party transactions and this power may not be delegated. In accordance with the Capital Companies Act, the affected director, or the director representing or related to the affected shareholder, must abstain from taking part in the deliberations and voting on the corresponding motion. However, directors who represent or are related to the parent company on the governing body of the subsidiary listed company should not abstain. However, if they do not abstain and if their vote was decisive in passing the resolution, the rule of reversal of the burden of proof shall apply on substantially the same terms as those provided for in the Capital Companies Act for the approval of related party transactions by the General Shareholders' Meeting. The approval of a related party transaction by the General Meeting or by the Board shall be subject to a prior report by the Audit Committee. In its report, the Committee must assess whether the transaction is fair and reasonable in the eyes of the Company and, if applicable, of the shareholders other than the related party, and give an account of the assumptions on which the assessment is based and the methods u

Notwithstanding the foregoing, the Board of Directors may delegate the approval of the following related party transactions:

(a) transactions between companies forming part of the same group that are carried out in the ordinary course of business and on an arm's length basis;

b) transactions entered into under contracts whose standard terms and conditions are applied en masse to a large number of customers; are at prices or rates established generally by the party acting as supplier of the goods or services in question; and whose amount does not exceed 0.5 per cent of the Company's revenues.

In such cases, the approval of any related party transactions that may have been delegated will not require a prior report from the Audit Committee. However, the Board of Directors shall establish an internal reporting and periodic control procedure for such transactions, in which the Audit Committee shall be involved and shall verify the fairness and transparency of such transactions and, as the case may be, compliance with the legal criteria applicable to the above exceptions (Article 29 Regulations of the Board of Directors).

In furtherance of the foregoing, on 16 December 2021 the Board of Directors, following a report from the Audit Committee, unanimously resolved to delegate, jointly and severally, to the Company's Chief Executive Officer and to the Chief Financial and Strategy Officer, the approval of the transactions described in sections a) and b) above.

Continued in section H.



D.2. Give individual details of operations that are significant due to their amount or of importance due to their subject matter carried out between the company or its subsidiaries and shareholders holding 10% or more of the voting rights or who are represented on the board of directors of the company, indicating which has been the competent body for its approval and if any affected shareholder or director has abstained. In the event that the board of directors has responsibility, indicate if the proposed resolution has been approved by the board without a vote against by the majority of the independent directors:

Name or company name of the shareholder or any of its subsidiaries	% of Ownership	Name or company name of the company or entity within its group	Amount (thousand euros)	Approving body	Identity of the significant shareholder or director who has abstained	The proposal to the board, if applicable, has been approved by the board without a vote against by the majority of independent
BILBAO BIZKAIA (1) KUTXA FUNDACIÓN BANCARIA	14.06	Kutxabank, S.A.	69,434	(See Observations below)	Ms Idoia Zenarrutzabeitia, proprietary director representing Kutxabank, in the cases described in the Observations box.	NO

	Name or company name of the shareholder or any of its subsidiaries	Transfer of the	Type of transaction and other information required for its evaluation
(BILBAO BIZKAIA KUTXA FUNDACIÓN BANCARIA		Credit line and non-recourse factoring transactions, as well as registered advisor and placement bank contracts in commercial paper issuance programmes on the Spanish Alternative Fixed Income Market (MARF), as entered into by the Company with its significant shareholder Kutxabank, S.A., a subsidiary of Bilbao Bizkaia Kutxa Fundación Bancaria, and with Norbolsa Sociedad de Valores, S.A., belonging to the same group, during the 2021 financial
			year. All these contracts have been approved by the competent body, in each case, as per the breakdown provided in the Observations box.

The breakdown of the transactions included in the above table is as follows:

- Credit line granted to the CAF Group under market conditions, dated 30/06/2021 and maturing on 30/06/2022, for an amount of EUR 15,000 thousand. This transaction is part of the ordinary business of the shareholder and the CAF Group. It was approved by the Economic-Financial and Strategy Department.
- Credit line granted to the CAF Group under market conditions, dated 02/04/2021 and maturing on 02/04/2022, for an amount of EUR 20,000 thousand. This transaction is part of the ordinary business of the shareholder and the CAF Group. It was approved by the Economic-Financial and Strategy Department.
- Non-recourse factoring transactions with the CAF Group arranged under market conditions in June 2021, amounting to EUR 12,930 thousand. It was approved by the Economic-Financial and Strategy Department.
- Non-recourse factoring transactions with the CAF Group arranged under market conditions in December 2021, amounting to EUR 21,481 thousand. It was approved by the Company's Board of Directors, with the abstention of Ms Idoia Zenarrutzabeitia, proprietary director representing Kutxabank.



- Registered Advisor agreement for the MARF commercial paper issuance programme, dated 21 December 2021, entered into with Norbolsa, Sociedad de Valores, S.A., part of the Kutxabank group, in the amount of EUR 20 thousand. Transaction carried out at market conditions. This transaction is part of the shareholder's ordinary business activities. It was approved by the Company's Board of Directors, with the abstention of Ms Idoia Zenarrutzabeitia, proprietary director representing Kutxabank.
- Placement Bank Agreement for the MARF 2021 commercial paper programme, dated 21 December 2021, as entered into with Norbolsa, Sociedad de Valores, S.A. (a Kutxabank group company) and amounting to EUR 3 thousand. Transaction carried out under market conditions. This transaction is part of the shareholder's ordinary business activities. It was approved by the Company's Board of Directors, with the abstention of Ms Idoia Zenarrutzabeitia, proprietary director representing Kutxabank. Continued in section H.
- D.3. Give individual details of the operations that are significant due to their amount or relevant due to their subject matter carried out by the company or its subsidiaries with the administrators or managers of the company, including those operations carried out with entities that the administrator or manager controls or controls jointly, indicating the competent body for its approval and if any affected shareholder or director has abstained. In the event that the board of directors has responsibility, indicate if the proposed resolution has been approved by the board without a vote against by the majority of the independent directors:

	Name or company name of the administrators or managers or their controlled or jointly controlled entities	Name or company name of the company or entity within its group	Relationship	Amount (thousand euros)	Approving body	Identity of the significant shareholder or director who has abstained	The proposal to the board, if applicable, has been approved by the board without a vote against by the majority of independent directors
No	o data				ļ		

	Name or company name of the	
	administrators or	
	managers or their	
	controlled or jointly	Nature of the operation and other information necessary for its evaluation
	controlled entities	
No	data	



D.4. Report individually on intra-group transactions that are significant due to their amount or relevant due to their subject matter that have been undertaken by the company with its parent company or with other entities belonging to the parent's group, including subsidiaries of the listed company, except where no other related party of the listed company has interests in these subsidiaries or that they are fully owned, directly or indirectly, by the listed company.

In any case, report any intragroup transaction conducted with entities established in countries or territories considered as tax havens:

Name of entity within the group	Brief description of the operation and other information necessary for its evaluation	Amount (thousand euros)
Metro CAF Mauritius, Ltd.	Partial assignment of the scope of the train supply agreement	6,141

The company Metro CAF Mauritius, Ltd., which is wholly and directly owned by the Company, has been incorporated in the Republic of Mauritius (which currently qualifies as a tax haven and is therefore reported in this section) solely in connection with a contract to supply trams to that country. The work assigned to the subsidiary for the most part corresponds to the installation of track systems and warranty services.

D.5. Give individual details of the operations that are significant due to their amount or relevant due to their subject matter carried out by the company or its subsidiaries with other related parties pursuant to the international accounting standards adopted by the EU, which have not been reported in previous sections.

Name of entity within the group	Brief description of the operation and other information necessary for its evaluation	Amount (thousand euros)
No data		

The CAF Group holds non-controlling or jointly controlled interests in companies engaged in concessions for the operation of railway operating systems, the supply of fleet and subsequent maintenance, as well as the leasing of railway equipment. The CAF Group's operations with these companies involve the supply of fleet and the performance of turnkey projects, as well as the maintenance of railway equipment and material. It also has various financial loans in place that are consistent with the typical financing structure for these types of concession or leasing companies. These transactions are part of the ordinary business of the CAF Group and are carried out under normal market conditions. Information on CAF's stakes in these companies is included in Notes 2-f and 9-a to the 2021 consolidated financial statements and Note 10 to the consolidated financial statements includes information on the balances and transactions carried out in 2021 with these companies that were not eliminated as part of the consolidation process.

D.6. Give details of the mechanisms in place to detect, determine and resolve potential conflicts of interest between the company and/or its group and its directors, senior management, significant shareholders or other related parties.

Article 229 of the Capital Companies Law and Articles 24 and 25 of the Regulations of the Board of Directors require directors to communicate to the Board of Directors any conflict, whether direct or indirect, they may encounter between their interests and those of the Company. In addition, in case of conflict of interests, the affected director should refrain from intervening in the discussion and voting of the decisions and resolutions causing such conflict. Any conflict of interest should be mentioned in the Notes to the Financial Statements. The Board Regulations also regulate in detail the obligations of non-competition and avoidance of conflicts of interest, and establish a series of prohibited conducts for directors, as well as the consequences that might arise in the event of non-compliance. Article 18 of the Regulations of the Board of Directors expressly states that directors shall tender their resignation



to the Board and then effectively resign, if the Board sees fit, if they encounter a conflict of interest and breach the duties of disclosure and abstention or where they breach the non-compete obligation.

D.7	Indicate whether the company is controlled by another entity in the meaning of Article 42 of the Commercial Code, whether listed or not, and whether it has, directly or through any of its subsidiaries, business relationships with said entity or any of its subsidiaries (other than the listed company) or carries out activities related to those of any of them.						
	[] [√]	Yes No					



E. RISK MANAGEMENT AND CONTROL SYSTEMS

E.1 Explain the scope of the company's financial and non-financial risk management and control system, including tax risk.

CAF Group's Comprehensive Risk Management System works in a continuous manner and is managed at corporate level for all businesses and geographic areas in which the Group operates.

The undertaking of the Board of Directors' of CAF in establishing the mechanisms and basic principles for adequate control and risk management is reflected in the General Risk Control and Management Policy, whose essential principles rest upon the previously mentioned Comprehensive Risk Control and Management System. This policy covers part of the Group's internal regulations and can be found in the corporate policies section at www.caf.net.

The General Risk Control and Management Policy covers all the companies comprising the CAF Group in all jurisdictions where CAF operates, being applicable to all Group employees. In those non-CAF Group companies, the Company seeks to ensure that the principles, guidelines and risk limits are consistent with those established through this General Risk Control and Management Policy.

The purpose of the aforementioned Policy is to establish the basic principles and guidelines for the control and management of risks of any nature affecting the Company and the CAF Group, through the identification of the main risks and by employing appropriate internal control and information systems, while conducting periodic monitoring on the performance of these mechanisms.

In practice, the Comprehensive Risk Control and Management System is based on a range of strategic and operational actions in order to manage risks and meet the objectives set by the Board of Directors. The diversity and complexity of the activities carried out by the Group carry a variety of risks and the Company defines basic guidelines and instructions to ensure standard operating procedures at each of the divisions so as to ensure an adequate level of internal control.

The Comprehensive Risk Control and Management System of the CAF Group is an interlinked system of rules, processes, procedures, controls and information systems where the global exposure is determined after assuming all the risks that the Company is exposed to and it takes into consideration their impacts on mitigation. This system allows the consolidation of the risk exposures of the business divisions and areas of the Group and their valuation, as well as the preparation of the corresponding management information for decision making on risk and expected profitability, which is subject to a continuous improvement process allowing it to be strengthened over time.

To respond to the need for global and homogeneous risk management, CAF Group assumes a corporate risk control and assessment model under the following basic assumptions:

- . Defining maximum risk limits that can be assumed for each business according to its characteristics and expected profitability.
- Establishing procedures for the identification, analysis, evaluation, treatment, monitoring, control and reporting of the various risks.
- Coordination and communication so that the procedures of the different businesses/projects are consistent with this General Risk Control and Management Policy and the Comprehensive Risk Control and Management System in place within the Group.

Likewise, the Corporate Tax Policy expressly covers the basic principles regarding tax matters for the Group, including, to the fullest extent possible, the prevention and reduction of tax risks while carrying on its activities and a prudent risk profile at all times. Fiscal risk management is conducted within the scope of the Comprehensive Risk Control and Management System and is overseen by the Corporate Fiscal Area, where the main corporate tax risks of all businesses and regions are controlled and monitored.

In 2021, CAF focused on the continued deployment of the uniform environmental risk methodology across the entire Group and the unification of the risk management dynamics in the area of occupational health and safety (OHS).

With regard to environmental risk management dynamics, progress was made on the unification of the single control framework, leading to the generation of synergies that have made it easier for the different members of the Environmental Forum to share their best practices, therefore enriching the evaluations and general control framework.

In the field of OHS risk management, the single methodology is now being unified and standardised for all members of the OHS Forum.

In addition, progress continued on the update of the Group's risk catalogue, and the methodology and management dynamics associated with each type of risk was improved.

Lastly, it should be noted that through the General Risk Control and Management Policy, CAF Group is committed to developing all its capabilities so that all types of risks are properly identified, measured, managed, prioritised and controlled.



In this regard, the Audit Committee is tasked with ensuring, on an ongoing basis, compliance with the General Risk Control and Management Policy and that the integrated system in place operates properly.

E.2 Identify the bodies within the company responsible for preparing and executing the Financial and Non-financial Risk Management and Control System, including tax risk.

In accordance with Art. 5 of Board Regulations, regarding the functions and responsibilities of the Board of Directors, the development of the General Risk Control and Management Policy, including tax risks, and the supervision of internal reporting and control systems, is one of the matters that falls within the exclusive remit of the Board of Directors sitting in plenary.

In addition, as provided for in Article 3 of its Regulations, the Audit Committee is the body responsible for supervising and evaluating the financial and non-financial risk management and control systems related to the Company and, where appropriate, the Group, including operational, technological, legal, social, environmental, political and reputational risks or those related to corruption, as well as supervising the management of the internal control and the Company risks.

The Executive Committee is the company's most senior executive body and as such it is responsible for ensuring the effective implementation of the General Risk Control and Management Policy and understanding the main aspects regarding its operation and control.

The Risk Management Function under the direct supervision of the Audit Committee is responsible for the following tasks:

- Ensuring the proper functioning of the comprehensive risk control and management system and, in particular, that all major risks affecting the Company are adequately identified, managed and quantified;
- · Playing an active role in developing the risk strategy and in reaching important decisions regarding its management; and
- Ensuring that the comprehensive risk control and management system adequately mitigates risks within the framework of the policy established by the Board of Directors.

Moreover, CAF has several persons responsible for Regulatory compliance and, in particular a Corporate Fiscal Area, whose role includes: (i) applying the Tax Policy determined and approved by the Board of Directors; and (ii) ensuring compliance with the principles of action in tax matters set out in the Tax Policy approved by the Board of Directors, which expressly include the prevention and reduction, as far as possible, of tax risks.

In addition, the remit of CAF's Internal Audit function includes, among others, the assurance and control of risks to which the Company is exposed and, for that purpose, it is involved in the examination and assessment of control systems and procedures and risk mitigation processes.

E.3 Indicate the main financial and non-financial risks, including tax risks, as well as those deriving from corruption (with the scope of these risks as set out in Royal Decree Law 18/2017), to the extent that these may affect the achievement of business objectives.

The most important risks facing the Group may be classified into the following categories:

Strategic risks: these being risks stemming from the uncertainty of the macroeconomic and geopolitical environment, along with the inherent characteristics of the sector and markets where the Group operates, and the decisions adopted on strategic and technological plans.

Financial risks: arising from market fluctuations (financial and commodities markets), contractual relations with third parties (customers, debtors) and counterparties related to investments in financial assets and financial liabilities (banks, investors). The subcategories of risks that are included are as follows:

Market risk, which includes the following risks:

Interest rate risk: risk of interest rates fluctuations that may cause changes in both the results and the value of the Group's assets and liabilities.

Foreign currency risk: risk arising from changes in the exchange rates of currencies with an effect on future transactions and the valuation of assets and liabilities denominated in currency.

Commodity price risk: risk arising from changes in prices and market variables relating to commodities required in the businesses' supply chain.

Credit risk: it is the risk of insolvency or bankruptcy or possible non-payment of quantifiable monetary obligations by the counterparts to which the Group has effectively granted net credit and are pending liquidation or collection.

42/79



Liquidity and financing risk: in relation to liabilities, it is the risk linked to the impossibility of carrying out transactions or to non-compliance with obligations arising from operating or financial activities due to lack of funds or access to financial markets, whether derived from a decrease in the company's credit quality (rating) or other causes. In relation to assets, it is the risk of being unable to find at any given time parties to purchase an asset at the arm's length price or to obtain an arm's length price.

For more information on the financial risks, see the section on "Financial Risk Management" of the Notes to the Financial Statements.

Legal Risks: arising from the preparation and performance of various types of agreements and obligations (commercial, administrative, intellectual property, etc.) and the possible contingencies arising therefrom. Risks relating to legal proceedings, administrative procedures and claims are also included.

Operating Risks: inherent to all Group activities, products, systems and processes that lead to financial losses and damage in the Company image due to human/technological error, inadequate/defective internal processes or the intervention of external agents.

Corporate Governance Risks: arising from potential non-compliance with the Group's Corporate Governance System that governs the design, integration and operation of the governance bodies and their relationship with the Parent's stakeholders and that in turn are based on the commitment to ethical principles, best practices and transparency and are organised around the defence of the company's interests and the creation of sustainable value.

Compliance and Regulatory Risks: arising from the breach of applicable national and international regulations and laws irrespective of the activity in question, included in the following large blocks: (i) Commercial and Competition (market abuse, corporate obligations and securities market regulations, antitrust and unfair competition), (ii) Criminal (prevention of crimes, including those arising from corruption), (iii) Labour, (iv) Tax and (v) Administrative (including personal data protection regulations, environmental laws, etc.)

The Statement of Non-Financial Information for the year ended 31 December 2021 provides further information on the various risks described above. In particular, there was an emphasis on the risks relating to human rights, society, the environment, people and the fight against corruption and bribery.

E.4 Indicate whether the entity has risk tolerance levels, including for tax risk.

The risk tolerance level established at corporate level is understood at CAF as the willingness to assume a certain risk level, insofar as it allows value creation and business development, achieving an adequate balance between growth, performance and risk.

The CAF Group presents an overall prudent risk profile with a low tolerance level, in which the objective of guaranteeing the continuity over time of its activity and the sustainable growth, and therefore of its value contribution to its shareholders and to the company in general, prevails.

In order to achieve this risk profile, the Group is based on:

- A prudent policy in relation to bid submissions in tender processes, applying predetermined Risk-Reward thresholds in the decision-making process.
- An adequate risk management infrastructure in terms of governance and availability of material and human resources.
- Search for positioning in high growth segments, in geographies that are classified as strategic and in products in relation to which CAF has existing expertise and experience that enable value generation for the Company, maintaining in all cases the desired profitability and cash generation levels.

The level of risk is defined as the product of probability and impact. Both probability of occurrence and impact are assessed on a five-level scale, and uniform criteria are used to determine each level in each of the axes. The possible results of the combination of both are:

Very low and low level risks may be accepted and a Control or Action Plan may not be needed in order to manage them.

Moderate-level risks should be carefully analysed in order to determine whether or not they are acceptable and, if appropriate, to establish a Control or Action Plan that brings the risk down to a low and therefore acceptable level.

High and very high level risks will require adequate administration and management and a formal Action Plan must be drawn up and then monitored according to its criticality, either by the Risk Management Function or directly by the Executive Committee and the Audit Committee.

Additionally, the risk assessment considers the different types of risks to which the Group may be exposed. Risk tolerance thresholds are generally defined, although largely in relation to Operational Business Risks. If these thresholds are exceeded, new or existing Controls or Actions Plans would be triggered. As for Operational Business Risks, tolerance is defined on the basis of the main figures of the businesses/projects.

With regard to other risks such as financial and strategic risks, a level of tolerance is proposed in terms of their economic impact at corporate level. Notably, there is a principle of zero tolerance towards the commission of illegal acts and fraud.



With regard to tax risks, the Tax Policy expressly includes among the Group's basic principles in tax matters that of preventing and reducing, as far as possible, tax risks when carrying on its activities.

E.5 Indicate which financial and non-financia risks, including tax risks, have materialised during the year.

During 2021 no material or extraordinary risks materialised, beyond those included in the Directors' Report and the Notes to the Financial Statements.

The main risks that may affect the achievement of business goals are managed actively by the organisation, while minimising any adverse risks faced by the Group. In general terms, the Group's business and regional diversification assists in reducing any material impacts on the Company's equity due to risk exposure.

The year 2021 was also marked by the global commodity crisis caused by the pandemic. This crisis led to delays and higher prices for raw materials, products and services all along the supply chain. In a bid to mitigate the impacts associated with supply problems, the CAF Group has undertaken the following actions and activities: i) Monitoring and cushioning the impact on prices and supply lead times; ii) monitor and manage the supply chain to avoid disruptions; iii) share risk with customers to the extent possible.

CAF Group continued to monitor and control specific activities during the year so as to ensure: i) the safety and health of all employees; ii) compliance with contracts with customers and other third parties; and iii) the Group's financial health. The specific nature of these activities and other details relating to COVID-19 at the CAF Group are included in the separate and consolidated financial statements for 2021 and the non-financial information statement for 2021.

The foreign currency risk to which the Company is exposed due to its operations in the international sphere is managed in accordance with the Market Risk Policy approved this year by the Board of Directors, which envisages various strategies aimed at reducing this risk such as the establishment of financial or natural hedges, ongoing monitoring of fluctuations in exchange rates and other complementary measures.

The contingencies managed in the realm of Compliance are part of the overall risks supervised within the system. A description of the material topics for 2021 can be found in Note 26 to the consolidated financial statements and in the Non-Financial Statement.

E.6 Explain the response and oversight plans for the company's main risks, including tax risks, as well as the procedures followed by the company in order to ensure that the Board of Directors responds to any new challenges that arise.

CAF's Comprehensive Risk Management System is based on preparing Controls and Action Plans through the appropriate corrective measures, using the META strategy.

In the case of non-manageable risks that raise the risk profile above the tolerance level, contingency plans to remediate the project in progress or in a previous stage are evaluated in order to decide on whether or not to submit the corresponding bid.

Based on the criteria established by the CAF Group and the META analysis methodology, 4 possible strategies for risk management have been defined:

- Mitigate: The risk is accepted but Action Plans are implemented to reduce it.
- Avoid: It is considered that the conditions are not acceptable by the CAF group, so the risk must be eliminated (Zero Tolerance).
- Transfer: It is considered that there are measures that allow transferring the risk to a third party.
- Assume: It is considered that there are no measures to help reduce the risk, so the risk is accepted in its entirety.

The Comprehensive Risk Management System adopted by CAF is aligned with international standards, ISO 31000 and COSO ERM (Committee of Sponsoring Organizations of the Treadway Commission – Enterprise Risk Management), regarding the use of an effective methodology for integrated risk analysis and management and the Three Lines Model, on assigning responsibilities in the risk management and control area.

The responsibilities granted by CAF for each Line are as follows:

- (a) The First Line rests on the business's own operating units, which are responsible for day-to-day risk management and for maintaining proper internal control and implementing actions to address control deficiencies.
- (b) The Second Line, coordinated by the Corporate Risk Management Function, complements the activities of the First Line and carries out monitoring and reporting activities. It is also responsible for ensuring compliance with the level of risk assumed by the Group by independently controlling the business units.



(c) The Third Line comprises an independent review of the first two lines and is performed by the Internal Audit Function. The effectiveness of the Risk Management and Control Policies are periodically assessed and verified by the second and third lines. The alerts, recommendations and conclusions generated are communicated to both the Executive Committee and, where appropriate, the Audit Committee.

In carrying out their functions, the Internal Audit and Risk Management departments have qualified and experienced personnel who are independent of the business units. Both departments report before the Audit Committee, which in turn reports to the Board of Directors, with regard to the degree of compliance and adequacy of the internal control and the overall situation, respectively, of the CAF Group's risks.

45 / 79



F. INTERNAL RISK MANAGEMENT AND CONTROL SYSTEMS RELATING TO THE PROCESS OF PUBLISHING FINANCIAL INFORMATION (ICFR)

Describe the mechanisms forming your company's Internal risk management and Control systems relating to the process of publishing Financial Reporting (ICFR) of the company.

F.1 The entity's control environment

Report on at least the following, describing their principal features:

F.1.1 The bodies and/or departments that are responsible for: (i) the existence and maintenance of an adequate and effective ICFR system; (ii) its implementation; and (iii) its supervision.

CAF's Board of Directors is the body responsible for having and maintaining a proper and effective Financial Information Internal Control System. The Audit Committee, further to the powers delegated by the Board of Directors, is the body responsible for supervising, inter alia, the process of preparation and presentation and the integrity of the regulated financial and non-financial reporting and information systems and the effectiveness of the Company's internal control, in particular ICFR. It also monitors the risk management systems or the systems and mechanisms linked to the Company's internal codes of conduct, as well as the internal audit services, and liaises with the auditors or audit firms on any significant weaknesses in the internal control system that may have been detected over the course of the audit. These functions are described in the Regulations of the Audit Committee.

The Internal Audit Department is mandated by the Audit Committee to effectively supervise the Financial Information Internal Control System through its single and independent oversight role, in line with the professional quality regulations and standards, which shall contribute to good corporate governance and ensure that the financial information has been prepared in a reliable manner.

The Financial Department is the division in charge of designing, implementing and maintaining an adequate and effective internal control system on financial information.

- F.1.2 Indicate whether the following exist, especially in relation to the drawing up of financial information:
- Departments and/or mechanisms in charge of: (i) the design and review of the organisational structure; (ii) clear definition of lines of responsibility and authority with an appropriate distribution of tasks and functions; and (iii) ensuring that adequate procedures exist for their proper dissemination throughout the entity.

The Executive Director and the Head of Human Resources are tasked with designing and reviewing the organisational structure and defining the lines of responsibility and authority for each business unit and subsidiary.

With regard to ICFR, the main tasks and controls to be carried out and supervised, and those persons responsible for them, are clearly defined in the processes determined as critical for the generation of financial information. Therefore, the lines of responsibility and authority are clearly defined in all cases. The breakdown of functions of the tasks considered incompatible is also documented for these processes.

Code of conduct, the body approving this, degree of dissemination and instruction, principles and values covered (stating whether
there is specific mention of record keeping and preparation of financial information), body charged with analysing breaches and
proposing corrective actions and sanctions.

CAF Group has a Code of Conduct that was approved by CAF's Board of Directors on 27 July 2011 and which is available on the website. The Code of Conduct contains the set of general standards and principles on corporate governance and professional conduct that are applicable to all employees of CAF, S.A. and CAF Group subsidiaries.

The Code of Conduct defines the ethical structural principles that serve as a basis to establish the behavioural criteria that are mandatory for CAF professionals and the agents they interact with as part of their Company business. These ethical structural principles refer to strict compliance with the law, quality, reputation, protection of human resources, respect for and engagement with the community and environment and the duty of transparency.

Particularly, with regard to the Financial Information, the Code of Conduct sets forth that "the information conveyed to the shareholders shall be truthful, complete and current and shall adequately reflect the Company's position. Adherence to this maxim shall be especially scrupulous with regard to the financial information. CAF acts with total transparency, adopting specific procedures to ensure the financial documentation is correct and truthful. CAF pays special attention to the fact that the abovementioned information is recorded and conveniently disclosed to the market".

The Compliance Function is responsible for advising the Board of Directors on all matters relating to compliance with the Code of Conduct. Its powers and remit include, among others, proposing to the Board of Directors the review and updating of the rules of the Corporate Compliance System approved by the Board, approving the corresponding rules of implementation, and verifying the effective application of the Code of Conduct. This includes the task of managing the general whistleblowing channel, analysing possible breaches or proposing corrective actions and sanctions.



The Code of Conduct has been further developed by the Board of Directors itself, in particular through the Crime Prevention Manual, approved on 29 April 2015, which contains a system of policies and procedures with the aim of preventing, as far as possible, the perpetration of significant crimes. This Crime Prevention Manual has undergone successive reviews by the Board of Directors in 2016, 2018 and 2021. During the 2021 review, the Manual was updated to bring it in line with recent changes in criminal law to have occurred since the previous 2018 version of the Manual, and also make various minor adjustments that ensure that the Manual is more acceptable at corporate level. Likewise, the structure of the Compliance Function has been adapted to incorporate changes in the best practices in this area. When any new version or development of the manual is approved, the appropriate dissemination and training measures are adopted.

Even so, the Crime Prevention Manual establishes that, whenever appropriate, the risks of committing the crimes referred to in the manual should be reassessed and the relevant internal risk map updated, and that this reassessment should in any take place at least every four years.

In 2021, the criminal risk map for each activity at the railway business was amended and the complete reassessment of the criminal risk map entered a second phase consisting of revising the preventive controls. The third phase will address the technological deployment to manage these matters in line with the CAF Group's IT strategy.

Meanwhile, permanent training actions continued throughout 2021 in a bid to raise awareness and disseminate and implement the Crime Prevention Manual among CAF Group personnel.

At year-end, the training module on the Crime Prevention Manual had been launched to the Group's entire scope of consolidation. 98% of people have completed the programme. Since the start of the programme, more than 6,300 people have received training in this matter (2020: more than 5,600 people). More than 700 people received training in 2021. Similarly, there is a system in place for training new employees, and the aforementioned programme is included in the new employee on-boarding plans. Training materials are kept up-to-date.

• Whistleblowing channel, allowing for the disclosure to the Audit Committee of irregularities of a financial and accounting nature, in addition to possible breaches of the code of conduct and irregular activities within the organisation. Such disclosures may be made on a confidential or anonymous basis and the rights of the whistleblower and the reported party are respected in all cases.

There is a single whistleblowing channel in place through which employees may disclose matters relating, among others, to financial and accounting aspects. This channel is supervised by the Compliance Function. This body periodically analyses the complaints received and, if appropriate, adopts the relevant actions related to the specific circumstances of each complaint. If the complaint or disclosure merits closer scrutiny, the documentation may be sent to the relevant department for the purpose of conducting a joint assessment of the facts and determining the measures to be taken.

The Compliance Function reports to the Board of Directors or the Audit Committee or General Management, depending on the circumstances and nature of the presumed infringements detected. In all cases, the Audit Committee is responsible for supervising the functioning of the whistleblowing channel.

The CAF Group internal regulations establish the possibility of setting up other channels to receive complaints in jurisdictions where demanded by the local legislation.

The general whistleblowing channel is available at all times to all of the Company's stakeholders and any third party, allowing employees and others related to the Company, such as directors, shareholders, suppliers, contractors and subcontractors, to report potentially significant irregularities relating to the Company, whether financial, accounting or other, which they may notice or detect at any Group company.

The operating rules of this whistleblowing channel, as well as the procedure for managing infractions or suspected infractions that have been detected, are permanently available on the corporate website and cover the verification of possible breaches of the CAF Group's Corporate Governance System in general and, in particular, (i) of the Code of Conduct of the CAF Group and of and any other breaches of internal rules or legislation regarding (ii) Crime Prevention, (iii) Competition Law, or (iv) Market Abuse and the handling of Insider Information

The general whistleblowing channel accepts communications of all types and is always accessible through the Group's website in the main languages used at corporate level. The channel guarantees confidentiality and the aforementioned procedure envisages cases in which communications can be made anonymously, respecting the rights of the complainant and the respondent. In particular, the aforementioned procedure reflects the CAF Group's commitment not to make any direct or indirect reprisals against the professionals who have reported an irregular action that might be investigated, unless they have acted in bad faith.

The Compliance Function also coordinates matters with the person responsible for receiving complaints through other special channels which affect CAF employees, such as those related to possible instances of discrimination, harassment, bullying or safety at work.

Throughout 2021, the whistleblower mailbox was checked daily and monthly checks were also carried out to ensure that it was working properly. During this time, no formal complaints were received through the general CAF whistleblowing channel, although:

- (i) A business partner was ejected from a consortium due to non-compliance with CAF's Compliance standards;
- (ii) further investigations were carried out in relation to a possible non-compliance at a supplier; and
- (iii) two preliminary investigations were carried out in relation to two projects, including subsequent follow-up.

Issues from previous years were also monitored.

In 2021, five complaints were received in the special workplace whistleblowing channels, all of which were investigated internally. The relevant labour measures were applied in all cases, leading to disciplinary dismissals in two cases.

· Training and periodic refresher programmes for personnel involved in the preparation and revision of financial information, as well as in the assessment of the ICFR system, covering at least accounting standards, auditing, internal control and risk management.

The Group has a corporate training budget and a training plan designed at least biannually. Training needs are detected and activities for each department are scheduled as part of this plan.

Staff performance assessments are held every year and an individual development and training plan is set out for every employee included in the Training Plan. In addition, refresher courses taught by external specialist are held at least on an annual basis so as to ensure staff remains up-to-date on regulatory changes that can affect the preparation of the financial statements and webinars presented by experts on the matter are attended.



It is important to note that the recommendations issued by regulatory bodies such as ESMA and CNMV are also reviewed annually when drawing up the financial statements, with a focus on regulatory developments and other key economic circumstances and events.

The main indicators in relation to CAF, S.A.'s economic and financial training programmes to support the various businesses in 2021 are as follows:

- Number of participants in these training actions: 938
- Number of training hours received: 3,238 hours

Apart from wide training, the main training activities are focused on the technical updates within the economic and financial area, (legislation, tax scheme, risks, ...).

F.2 Assessment of risks in financial reporting

Report on at least the following:

- F.2.1 The main characteristics of the risk identification process, including risks of error and fraud, as regards:
- · Whether the process exists and is documented.

Identification of risks in relation to financial reporting is a continuous and documented process carried out by the Company's Management as part of the risk management system, which begins with the task of drawing up the bid, and enables the identification and management of the various risks to which the Group is exposed during its normal course of business.



· Whether the process covers all the objectives of financial reporting, (existence and occurrence; completeness; valuation; presentation; disclosure and comparability; and rights and obligations), whether it is updated and if so how often.

At the beginning of each year, supported by projected financial information, the main control objectives and risks of error are analysed, estimating the likelihood and impact this would have on the financial information. This analysis includes the review of the routine financial reporting processes. During the year, the identified risk areas are followed up and updated, taking into account new significant events that have taken place during the period. In addition, the internal control system contemplates the performance of regular control activities focused on identifying new risk areas, such as meetings of CAF's Financial Department and the persons responsible for business areas and meetings to review the financial information reported by the subsidiaries.

• The existence of a process for identifying the scope of consolidation, taking into account, among other factors, the possible existence of complex corporate structures or special purpose vehicles.

At least on a quarterly basis, the Legal Department sends the Financial Department the Group's company organisation chart, which shows the changes in scope that have taken place during the period. All changes to the scope are analysed by the Economic-Financial Department.

· Whether the process takes into account the effects of other types of risk (operational, technological, financial, legal, tax, reputational, environmental, etc.) to the extent that they affect the financial statements.

The process takes into account all risks identifiable insofar as they affect the financial statements.

· The governing body within the company that supervises the process.

The Audit Committee is the body responsible for overseeing the regulated financial and related non-financial information preparation process and presentation, which includes the risk identification process.

F.3 Control activities

Report on whether the company has at least the following, describing their main characteristics:

F.3.1 Review and authorisation procedures for financial information and a description of the ICFR, to be disclosed to the securities markets, indicating those responsible, as well as documentation describing the flow of activity and controls (including those relating to the risk of fraud) of the various types of transactions which may materially affect the financial statements, including accounting closing procedures and the specific review of significant judgements, estimates, valuations and projections.

Financial Statements certification: The financial statements are certified by the Chief Executive Officer and the Chief Financial Officer. Prior to that, the information used to draw up the statements will have been validated by the senior employees involved in preparing the statements and control activities will have been carried out to minimise the risks of any error that may affect the financial reporting process.

The main financial reporting generation processes significantly affecting financial statements are documented and programmed. The financial reporting processes that are covered include the following:

Consolidation and Reporting
Accounting closing
Employee compensation
Treasury management
Recognition of revenue, billing and customers
Inventories and Supplies (for every business unit)



Investments

Taxes

Provisions

Information systems

The risks of error that may affect the reliability of the financial information (including risks of error in relevant judgements, estimates, assessments and projections) have been identified for each of these processes, as have the control activities to mitigate those risks. A person is designated to implement and oversee each control activity, ensure that it is carried out in due course and gather all evidence needed to carry out the activity.

This system is updated on a continual basis and is adapted according to the risks identified.

F.3.2 Internal IT control policies and procedures (access security, control of changes, system operation, operational continuity and segregation of duties, among others) which support significant processes within the company relating to the preparation and publication of financial information.

The Management of Information and Communication Technologies (ICT) is a corporate process that falls under the CAF Group's Management Model. Its mission is to provide and manage services, supporting the Group's information technology and communication needs in any of the areas of business activity, enhancing the use of these technologies and providing an efficient and effective management over the available resources, ensuring confidentiality, integrity, availability and assurances over the information.

The objectives of this process are to:

- Comply with the Corporate ICT development plan
- Ensure the availability of information systems (availability)
- Guarantee the security (confidentiality and integrity) of Information Systems
- Promote the standardisation of systems
- Improve the level of user satisfaction with ICT systems
- Develop the ICT corporate framework

The ICFR includes control activities that monitor the proper performance of the processes of Information Systems, in relation to:

- Ensure sound management of information technology
- User management
- Configuration management
- Physical safety management
- Change management
- Operational management and system control
- Continuity management
- Third-party management

Further highlights include the Information Security Management System (ISMS) that has been in place in 2017 in accordance with ISO 27001. The system has been certified since 2018 and has been renewed in 2021 for the information systems managed by the Corporate Digital Department that support CAF's corporate processes. As a result of the implementation, a Security Committee has been created and a Security Manager designated, and the suppliers and personnel affected are required to read the Security Policy and expressly accept certain Terms and Conditions and a Best Practices Manual.

F.3.3 Internal control policies and procedures for overseeing the management of activities subcontracted to third parties, as well as of those aspects of assessment, calculation or valuation entrusted to independent experts, which may materially affect financial statements.

There is an Accounting and Financial Procedures and Policies Manual applicable to all CAF, S.A. subsidiaries, including, among others, an approval and supervision policy for activities subcontracted to third parties in preparing the financial statements.

The main activities identified as having been subcontracted to third parties include the preparation of the payroll and tax returns of certain subsidiaries (areas considered to be low-risk and in subsidiaries that cannot materially affect the Group's financial statements) and the subcontracting of services in the IT department (the effectiveness of which is regularly monitored). Furthermore, during the fiscal year 2021, the valuation of acquired assets and liabilities was contracted to independent third parties, according to IFRS 3 of business combinations. In these cases, the Company's policy is to resort to firms of renowned background and independence.



F.4 Information and communication

Report on whether the company has at least the following, describing their main characteristics:

F.4.1 A specifically assigned function for defining and updating accounting policies (accounting policy area or department) and resolving doubts or conflicts arising from their interpretation, maintaining a free flow of information to those responsible for operations in the organisation, as well as an up-to-date accounting policy manual distributed to the business units through which the company operates.

CAF, S.A.'s Economic and Financial Department is responsible for preparing the consolidated financial statements as well as Parent Company's financial statements. Some of their tasks are to resolve accounting doubts for the rest of the Group companies with which the Company has a direct and fluid relationship through the designated persons in charge of control at each subsidiary and to update the Accounting and Financial Procedures and Policies Manual.

The Manual is available on CAF's internal portal.

F.4.2 Mechanisms for capturing and preparing financial information in standardised formats for application and use by all units of the entity or group, and support its main financial statements and notes, as well as disclosures concerning ICFR system

Every year a schedule is drawn up of the information required to prepare the financial information for the following fiscal year.

The financial information of each subsidiary is reported directly to CAF, S.A.'s Financial Department, through a web-based tool with consistent reporting formats. The tool is used to gather the information supporting the consolidated financial statements, as well as the consolidated information contained in the notes to the financial statements, and which is used to aggregate and consolidate the information reported.

CAF, S.A.'s Economic-Financial Department is responsible for establishing the formats on the web application (chart of accounts, reporting package). Those who have been designated for each subsidiary and are charge of control supervise the process used to harmonise the information of each subsidiary with the Group standards.

F.5 Supervision of the functioning of the system

Report on at least the following, describing their principal features:

F.5.1 The activities of the audit committee in overseeing ICFR as well as whether there is an internal audit function one of the responsibilities of which is to provide support to the committee in its task of supervising the internal control system, including ICFR. Additionally, describe the scope of ICFR assessment made during the year and the procedure through which the person responsible for performing the assessment communicates its results, whether the company has an action plan detailing possible corrective measures, and whether their impact on financial reporting has been considered.

In accordance with the provisions of its own Regulations, the Audit Committee is responsible for supervising the preparation process and the integrity of the financial information, ensuring its compliance with the legal provisions, the accurate determination of the consolidation scope, as well as to oversee the proper internal controls risk management systems, including ICFR. Likewise, the Committee reviews that the information published on the Company's website is constantly updated and reflects the one prepared by the Board of Directors, which has been published in the CNMV's website.

 $The \ Audit \ Committee \ ensures \ the \ staff \ involved \ in \ the \ Financial \ Information \ Internal \ Control \ System \ evaluation \ tasks:$

- · Act with integrity and are independent in the performance of their work, thus ensuring that their conclusions are objective and impartial.
- Are competent and possess the necessary technical expertise to perform their work diligently.



The CAF Group has an Internal Audit Area whose role includes assisting the Audit Committee in its task of supervising the ICFR design and operation.

Each year, the Manager of Internal Audit presents the internal audit activities to the Audit Committee for its approval, which includes ICFR oversight tasks. The content of the Annual Work Plan is reviewed and updated on an ongoing basis.

Based on this plan, the Internal Audit Manager reviews the ICFR's design and functioning by periodically reporting to the Audit Committee on its assessments, including weaknesses detected, action plans to correct them and recommendations for further improvement. This report can be presented either in person at the Audit Committee meetings or by sending it to the Committee.

In the 2021 reporting period the Annual Work Plan submitted and subsequently implemented by the Internal Audit Area covers the following matters related to the ICFR:

- Identification and evaluation of the main risks relating to financial reporting.
- Analytical review of the financial information submitted to the CNMV on a quarterly basis, together with the review of the execution of control activities in the accounting closing and consolidation and reporting processes, including a review of the main judgements and estimates.
- · Review of processes and subsidiaries according to a risk-based rotation plan. That review includes relevant financial information risks.
- · Quarterly follow-up on the status of the action plans proposed to tackle identified shortfalls and recommendations for further improvement.
- · Annual report on ICFR indicators
 - F.5.2 Whether there is a discussion procedure whereby the auditor (as defined in the Spanish Technical Audit Standards), the internal auditor and other experts can report to senior management and the audit committee or directors of the company any significant weaknesses in internal control identified during the review of the annual financial statements or any others they have been assigned. Additionally, state whether an action plan is available

for correcting or mitigating any weaknesses detected.

The Audit Committee meets prior to the issuance of financial information to the markets with the Internal Audit Manager and the Management responsible for preparing the financial information to comment on any relevant aspects and, if appropriate, discuss significant control weaknesses identified. The Internal Audit manager attended six Audit Committee meetings in 2021, reporting on the evolution of the annual work plan and of the existing action plans to implement the internal control improvement recommendations.

Meanwhile, the external auditor meets with the Audit Committee to present the conclusions of the audit work on the financial statements and to report any significant internal control weaknesses detected during the course of the audit, assessing their possible effects on the financial information.

In 2021, external auditors have twice appeared before the Audit Committee and met with the Board in the plenary session held on 25 February 2021.

F.6 Other relevant information

F.7 External auditor's report

Report:

F.7.1 Whether the ICFR information sent to the markets has been subjected to review by the external auditor, in which case the entity should include the corresponding report as an attachment. If not, reasons why should be given.

The external auditor's report regarding the financial information internal control system (ICFR) is attached hereto as an annex.



G. DEGREE OF COMPLIANCE WITH CORPORATE GOVERNANCE RECOMMENDATIONS

Specify the company's degree of compliance with recommendations of the Good Governance Code for listed companies.

In the event that a recommendation is not followed or only partially followed, a detailed explanation of the reasons must be included so that shareholders, investors and the market in general have enough information to assess the company's conduct. General explanations are not acceptable.

1. That the articles of incorporation of listed companies should not limit the maximum number of votes that may be cast by one shareholder or contain other restrictions that hinder the takeover of control of the company through the acquisition of its share market.							
		Complies [X] Explain []					
2.	not, an	when the listed company is controlled by another entity in the meaning of Article 42 of the Commercial Code, whether listed or and has, directly or through its subsidiaries, business relations with said entity or any of its subsidiaries (other than the listed any) or carries out activities related to those of any of them it should make accurate public disclosures on:					
	a)	The respective areas of activity and possible business relationships between the listed company or its subsidiaries and the parent company or its subsidiaries.					
	b)	The mechanisms in place to resolve any conflicts of interest that may arise.					
		Complies [] Complies partially [] Explain [] Not applicable [X]					
3.	govern	during the ordinary General Shareholders' Meeting, as a complement to the distribution of the written annual corporate nance report, the chairman of the Board of Directors should inform shareholders orally, in sufficient detail, of the most significant soft the company's corporate governance, and in particular:					
	a)	Changes that have occurred since the last General Shareholders' Meeting.					
	b)	Specific reasons why the company has not followed one or more of the recommendations of the Code of Corporate Governance and the alternative rules applied, if any.					
		Complies [X] Complies partially [] Explain []					



4.	That the company should define and promote a policy on communication and contact with shareholders and institutional investors, within the framework of their involvement in the company, and with proxy advisors that complies in all aspects with rules against market abuse and gives equal treatment to similarly situated shareholders. And that the company should publish this policy on its website, including information on how it has been put into practice and identifying the contact persons or those responsible for implementing it.						
	And that, without prejudice to the legal obligations regarding dissemination of inside information and other types of regulated information, the company should also have a general policy regarding the communication of economic-financial, non-financial and corporate information through such channels as it may consider appropriate (communication media, social networks or other channels) that helps to maximise the dissemination and quality of information available to the market, investors and other stakeholders.						
	Complies [X] Complies partially [] Explain []						
5.	That the Board of Directors should not submit to the General Shareholders' Meeting any proposal for delegation of powers allowing the issue of shares or convertible securities with the exclusion of preemptive rights in an amount exceeding 20% of the capital at the time of delegation.						
	And that whenever the Board of Directors approves any issue of shares or convertible securities with the exclusion of preemptive rights, the company should immediately publish the reports referred to by company law on its website.						
	Complies [X] Complies partially [] Explain []						
6.	That listed companies that prepare the reports listed below, whether under a legal obligation or voluntarily, should publish them on their website with sufficient time before the General Shareholders' Meeting, even if their publication is not mandatory:						
	a) Report on the auditor's independence.						
	b) Reports on the workings of the audit and nomination and remuneration committees. c) Report by the audit						
	committee on related party transactions.						
	Complies [X] Complies partially [] Explain []						
7.	That the company should transmit in real time, through its website, the proceedings of the General Shareholders' Meetings.						
	And that the company should have mechanisms in place allowing the delegation and casting of votes by means of data transmission and even, in the case of large-caps and to the extent that it is proportionate, attendance and active participation in the General Meeting to be conducted by such remote means.						
	Complies [X] Complies partially [] Explain []						



chair	dance w	vith accounting regulation the audit committee should be audited as well as we	ons. And that in cases in ould clearly explain to the	which the auditor he general meeting the	nas included ne opinion o	d a qualification of the audit co	eholders' Meeting are prepared in on or reservation in its audit report, the mmittee on its content and scope, makin other Board proposals and reports.	ng
		Complies [X]	Complies partially []		Explain []		
9.			manently publish on its eral Shareholders' Meeti	-		-	r certification of share ownership, the o issue a proxy.	
	And th	at such requirements a	nd procedures promote at	tendance and the e	xercise of s	hareholder rig	hts in a non-discriminatory fashion.	
		Complies [X]	Complies partially []		Explain []		
10.	10. That when a duly authenticated shareholder has exercised his or her right to complete the agenda or to make new proposals for resolutions in advance of the General Shareholders' Meeting, the company:						r to make new proposals for	
	a)	Should immediately d	listribute such complement	ntary points and ne	w proposals	s for resolution	ns.	
	b)	-	endance, proxy and remo			-	changes such that the new agenda Board of Directors.	
	c)			•	11.		rules to them as to those ons regarding votes for or against.	
	d) That after the General Shareholders' Meeting, a breakdown of the voting on said additions or alternative proposals be communicated.							
		Complies []	Complies partially []		Explain []	Not applicable [X]	
11.			o pay premiums for atten this policy should be stal		nareholders	' Meeting, it s	hould establish in advance a general	
		Complies []	Complies partially []		Explain [1	Not applicable [X]	



12.	That the Board of Directors should perform its functions with a unity of purpose and independence of criterion, treating all similarly situated shareholders equally and being guided by the best interests of the company, which is understood to mean the pursuit of a profitable and sustainable business in the long term, promoting its continuity and maximising the economic value of the business.						
	basis when	of good faith, ethics a appropriate, with the	and a respect for commonly accepted	inplying with applicable law and rules and conducting itself on the dest practices, it should seek to reconcile its own company interests, clients and other stakeholders that may be affected, as well as the toperates and on the environment.			
		Complies [X]	Complies partially []	Explain []			
13.			s should be of an appropriate size to or it to have between five and fifteen	perform its duties effectively and in a collegial manner, nembers.			
		Complies [X]	Explain []				
14.	That the Board of Directors should approve a policy aimed at favouring an appropriate composition of the Board and that:						
	a)	Is concrete and ver	fiable;				
	b)	Ensures that propos Directors; and	sals for appointment or re-election a	re based upon a prior analysis of the skills required by the Board of			
	c)	-		ender. For these purposes, it is considered that the measures that female senior executives favour gender diversity.			
	nomi	-	lished upon calling the General Sha	Board of Directors be contained in the supporting report from the reholders' Meeting to which the ratification, appointment or re-election			
		nomination committee	will annually verify compliance wi	th this policy and explain its findings in the annual corporate			
		Complies [X]	Complies partially []	Explain []			



15.	That proprietary and independent directors should constitute a substantial majority of the Board of Directors and that the number of executive directors be kept to a minimum, taking into account the complexity of the corporate group and the percentage of equity participation of executive directors.									
	And that the number of female directors should represent at least 40% of the members of the Board of Directors before the end of 2022 and thereafter, and no less 30% prior to that date.									
		Complies [X] Complies partially [] Explain []								
16.	That the number of proprietary directors as a percentage of the total number of non-executive directors not be greater than the proportion of the company's share capital represented by those directors and the rest of the capital.									
	This c	terion may be relaxed:								
	a)	In large-cap companies where very few shareholdings are legally considered significant.								
	b)	In the case of companies where a plurality of shareholders is represented on the Board of Directors without ties among them.								
		Complies [X] Explain []								
17.	That th	number of independent directors should represent at least half of the total number of directors.								
	That, however, when the company does not have a high level of market capitalisation or in the event that it is a large-cap company with one shareholder or a group of shareholders acting in concert who together control more than 30% of the company's share capital, the number of independent directors should represent at least one third of the total number of directors.									
		Complies [X] Explain []								
18.	That co	mpanies should publish the following information on its directors on their website, and keep it up to date:								
	a)	Professional profile and biography.								
	b)	Any other Boards to which the directors belong, regardless of whether or not the companies are listed, as well as any other remunerated activities engaged in, regardless of type.								
	c)	Category of directorship, indicating, in the case of individuals who represent significant shareholders, the shareholder that they represent or to which they are connected.								
	d)	Date of their first appointment as a director of the company's Board of Directors, and any subsequent re-elections.								
	e)	Company shares and share options that they own.								
		Complies [X] Complies partially [] Explain []								



19.	That the annual corporate governance report, after verification by the nomination committee, should explain the reasons for the appointment of any proprietary directors at the proposal of shareholders whose holding is less than 3%. It should also explain, if applicable, why formal requests from shareholders for presence on the Board were not honoured, when their shareholding was equal to or exceeded that of other shareholders whose proposal for proprietary directors was honoured.								
	Complies [] Complies partially [] Explain [] Not applicable [X]								
20.	That proprietary directors representing significant shareholders should resign from the Board when the shareholder they represent disposes of its entire shareholding. They should also resign, in a proportional fashion, in the event that said shareholder reduces its percentage interest to a level that requires a decrease in the number of proprietary directors.								
	Complies [X] Complies partially [] Explain [] Not applicable []								
21.	That the Board of Directors should not propose the dismissal of any independent director before the completion of the director's term provided for in the articles of incorporation unless the Board of Directors finds just cause and a prior report has been prepared by the nomination committee. Specifically, just cause is considered to exist if the director takes on new duties or commits to new obligations that would interfere with his or her ability to dedicate the time necessary for attention to the duties inherent to his or her post as a director, fails to complete the tasks inherent to his or her post, or is affected by any of the circumstances which would cause the loss of independent status in accordance with applicable law.								
	The dismissal of independent directors may also be proposed as a result of a public takeover bid, merger or other similar corporate transaction entailing a change in the shareholder structure of the company, provided that such changes in the structure of the Board are the result of application of the proportionate representation criterion provided in Recommendation 16.								
	Complies [X] Explain []								



22.	. That companies should establish rules requiring that directors inform the Board of Directors and, where appropriate, resign from their posts, when circumstances arise which affect them, whether or not related to their actions in the company itself, and which may harm the company's standing and reputation, and in particular requiring them to inform the Board of any criminal proceedings in which they appear as suspects or defendants, as well as of how the legal proceedings subsequently unfold.						
	And that, if the Board is informed or becomes aware in any other manner of any of the circumstances mentioned above, it must investigate the case as quickly as possible and, depending on the specific circumstances, decide, based on a report from the nomination and remuneration committee, whether or not any measure must be adopted, such as the opening of an internal investigation, asking the director to resign or proposing that he or she be dismissed. And that these events must be reported in the annual corporate governance report, unless there are any special reasons not to do so, which must also be noted in the minutes. It without prejudice to the information that the company must disseminate, if appropriate, at the time when the corresponding mea are implemented.						
	Complies [X]	Complies partially []	Explain []		
23.	That all directors clearly expre company's interests. This part if the decision could be detrim	icularly applies to indep	endent directors an	d directors	who are unaffe		-
	Furthermore, when the Board of Directors makes significant or repeated decisions about which the director has serious reservations, the director should draw the appropriate conclusions and, in the event the director decides to resign, explain the reasons for this decision in the letter referred to in the next recommendation.						
	This recommendation also app	olies to the secretary of t	he Board of Directo	ors, even if	he or she is no	t a director.	
	Complies [X]	Complies partially []	Explain []	Not applicable []
24.	That whenever, due to resignar or her term of office, the direct of the reasons for cessation, in	tor should explain the re	easons for this decis	sion, or in th	ne case of non-		-
	And that, without prejudice to company must publish the cess		-	-	-		
	Complies [X]	Complies partially []	Explain []	Not applicable []



25.	That the nomination committee should make sure that non-executive directors have sufficient time available in order to properly perform their duties.								
	And that the Board regulation	ions establish the maximum number	of company Boards on which direct	ors may sit.					
	Complies [X]	Complies partially []	Explain []						
26.	following a schedule of dat	s meet frequently enough to be able tes and agendas established at the be ginally appear on the agenda.							
	Complies [X]	Complies partially []	Explain []						
27.		ur only when absolutely necessary a director appoint a proxy with instru		rate governance report. And when					
	Complies [X]	Complies partially []	Explain []						
28.		secretary express concern regarding said concerns are not resolved by the expressing them.	• •						
	Complies [X]	Complies partially []	Explain []	Not applicable []					
29.		establish adequate means for director ances warrant, external advice at the		er to properly fulfil their duties					
	Complies [X]	Complies partially []	Explain []						
30.	That, without regard to the them when circumstances is	knowledge necessary for directors t make this advisable.	o complete their duties, companies r	nake refresher courses available to					
	Complies [X]	Explain []	Not applicable []						



31.	That the agenda for meetings should clearly indicate those matters on which the Board of Directors is to make a decision or adopt a resolution so that the directors may study or gather all relevant information ahead of time.							
	•	ear on the agenda, prior e		-	cision or resolution before the he directors shall be necessary.			
	Complies [X]	Complies partially []	Explain []				
32.	That directors be periodical agencies of the company an	-	shareholding a	nd of the opinions o	of significant shareholders, inv	estors and rating		
	Complies [X]	Complies partially []	Explain []				
33.	assigned by law and the article to be considered; organise a company, should be response	cles of incorporation, shound coordinate the periodi sible for leading the Boar	ould prepare and c evaluation of d and the effect se refresher con	I submit to the Board the Board as well as iveness of its work;	Directors, in addition to carryin d of Directors a schedule of da s, if applicable, the chief execu ensuring that sufficient time is or when circumstances make the	tites and matters tive of the devoted to		
34.	following powers in addition chairmen, should there be a	n to those conferred by la ny; to reflect the concerns iew and respond to their of	w: to chair the s of non-execut concerns, in par	Board of Directors in the directors; to liais	ions should confer upon him o in the absence of the chairman se with investors and sharehold cerns relate to corporate govern	and deputy lers in order to		
	Complies [X]	Complies partially []	Explain []	Not applicable []		
35. take i comp	nto account such recommend				the activities and decisions of the overnance Code as may be app			
	Complies [X]	Explain []						



Complies [X]

ANNUAL CORPORATE GOVERNANCE REPORT OF LISTED PUBLIC LIMITED COMPANIES

30.	deficiencies detected in the following:									
	a)	The quality and eff	iciency of the Board of Di	rectors' work. b)	The w	orkings and				
	composition of its committees.									
	c)	c) Diversity in the composition and skills of the Board of Directors.								
	d)	d) Performance of the chairman of the Board of Directors and of the chief executive officer of the company.								
	e)	Performance and in	nput of each director, payir	ng special attention	to those in c	harge of the	various Board committees.			
	In order to perform its evaluation of the various committees, the Board of Directors will take a report from the committees themselves as a starting point and for the evaluation of the Board, a report from the nomination committee.									
	Every three years, the Board of Directors will rely for its evaluation upon the assistance of an external advisor, whose independence shall be verified by the nomination committee.									
	Business relationships between the external adviser or any member of the adviser's group and the company or any company within its group must be specified in the annual corporate governance report.									
	The p	process and the areas	evaluated must be describe	ed in the annual corp	orate gover	nance report.				
		Complies [X]	Complies partially []	Explain []				
37.			e committee, it must conta ary must be the secretary of		executive di	rectors, at lea	ast one of whom must be			
		Complies []	Complies partially []	Explain []	Not applicable [X]			
38.			s must always be aware of Directors receive a copy of			-	y the executive committee and nmittee.	that all		
		Complies []	Complies partially []	Explain []	Not applicable [X]			
39.			ndit committee, in particular management issues, both			consideration	n of their knowledge and expen	rience in		

Complies partially [] Explain []



40.	That under the supervision of the audit committee, there should be a unit in charge of the internal audit function, which ensures that information and internal control systems operate correctly, and which reports to the non-executive chairman of the Board or of the audit committee.								
	Complies [X]	Complies partially []	Explain []						
41.	That the person in charge of the unit performing the internal audit function should present an annual work plan to the audit committee, for approval by that committee or by the Board, reporting directly on its execution, including any incidents or limitations of scope, the results and monitoring of its recommendations, and present an activity report at the end of each year.								
	Complies [X]	Complies partially []	Explain []	Not applicable []					



- 42. That in addition to the provisions of applicable law, the audit committee should be responsible for the following functions:
 - 1. With regard to information systems and internal control:
 - a) Supervising and evaluating the process of preparation and the completeness of the financial and non-financial information, as well as the control and management systems for financial and non-financial risk relating to the company and, if applicable, the group including operational, technological, legal, social, environmental, political and reputational risk, or risk related to corruption reviewing compliance with regulatory requirements, the appropriate delimitation of the scope of consolidation and the correct application of accounting criteria.
 - b) Ensuring the independence of the unit charged with the internal audit function; proposing the selection, appointment and dismissal of the head of internal audit; proposing the budget for this service; approving or proposing its orientation and annual work plans for approval by the Board, making sure that its activity is focused primarily on material risks (including reputational risk); receiving periodic information on its activities; and verifying that senior management takes into account the conclusions and recommendations of its reports.
 - c) Establishing and supervising a mechanism that allows employees and other persons related to the company, such as directors, shareholders, suppliers, contractors or subcontractors, to report any potentially serious irregularities, especially those of a financial or accounting nature, that they observe in the company or its group. This mechanism must guarantee confidentiality and in any case provide for cases in which the communications can be made anonymously, respecting the rights of the whistleblower and the person reported.
 - d) Generally ensuring that internal control policies and systems are effectively applied in practice.
 - 2. With regard to the external auditor:
 - a) In the event that the external auditor resigns, examining the circumstances leading to such resignation. b) Ensuring that the remuneration paid to the external auditor for its work does not compromise the quality of the work or the auditor's independence.
 - c) Making sure that the company informs the CNMV of the change of auditor, along with a statement on any differences that arose with the outgoing auditor and, if applicable, the contents thereof.
 - d) Ensuring that the external auditor holds an annual meeting with the Board of Directors in plenary session in order to make a report regarding the tasks performed and the development of the company's accounting situation and risks.
 - e) Ensuring that the company and the external auditor comply with applicable rules regarding the provision of services other than auditing, limits on the concentration of the auditor's business, and, in general, all other rules regarding auditors' independence.

Complies [X]	Complies partially []	Explain []



43.	That the audit committee be able to require the presence of any employee or manager of the company, even stipulating that he or she appear without the presence of any other member of management.									
		Complies [X]	Complies partially []	Explain []				
44.	analysi		kept abreast of any corpreport to the Board of Γ .			•		-		
		Complies [X]	Complies partially [1	Explain []	Not applicable []		
45.	That th	ne risk management ar	nd control policy identify	y or determine, as a	minimum:					
	a)	The various types of financial and non-financial risks (including operational, technological, legal, social, environmental, political and reputational risks and risks relating to corruption) which the company faces, including among the financial or economic risks contingent liabilities and other off-balance sheet risks.								
	b)	A risk control and management model based on different levels, which will include a specialised risk committee when sector regulations so require or the company considers it to be appropriate.								
	c)	The level of risk that the company considers to be acceptable.								
	d)	Measures in place to mitigate the impact of the risks identified in the event that they should materialised.								
	e) Internal control and information systems to be used in order to control and manage the aforementioned risks, including contingent liabilities or off-balance sheet risks.							including		
		Complies [X]	Complies partially [1	Explain []				
46.	That under the direct supervision of the audit committee or, if applicable, of a specialised committee of the Board of Directors, an internal risk control and management function should exist, performed by an internal unit or department of the company which is expressly charged with the following responsibilities:									
	a)	Ensuring the proper functioning of the risk management and control systems and, in particular, that they adequately identify, manage and quantify all material risks affecting the company.								
	b)	Actively participating in drawing up the risk strategy and in important decisions regarding risk management.								
	c)	Ensuring that the risk Board of Directors.	k management and contr	rol systems adequate	ely mitigate r	isks as define	ed by the policy laid	d down by the		
		Complies [X]	Complies partially []	Explain []				



	mittee i	if they are separate – o		eration committee – or of the nomination committee and the remune the knowledge, aptitudes and experience appropriate to the functions are independent directors.	
		Complies [X]	Complies partially []	Explain []	
48.	That	large-cap companies l	nave separate nomination and remu	neration committees.	
		Complies []	Explain []	Not applicable [X]	
49.			ittee consult with the chairman of terning executive directors.	ne Board of Directors and the chief executive of the company, espec	ially
		that any director be ab ncy on the Board of D		to consider potential candidates that he or she considers suitable to	fill a
		Complies [X]	Complies partially []	Explain []	
50.		the remuneration com	-	ndently and that, in addition to the functions assigned to it by law, it	
	a)	Proposing the basic	conditions of employment for seni	or management to the Board of Directors. b) Verifying compliance	
	with t	the company's remune	eration policy.		
	c)	systems and their a		to directors and senior managers, including share-based remuneration their individual remuneration is proportional to that received by the	on
	d)	Making sure that po	otential conflicts of interest do not u	indermine the independence of external advice given to the committee	ee.
	e)	· -	mation on remuneration of directoral report on director remuneration.	and senior managers contained in the various corporate documents,	
		Complies [X]	Complies partially []	Explain []	
51.			mittee should consult with the chaiors and senior management.	rman and the chief executive of the company, especially on matters	
		Complies [X]	Complies partially []	Explain []	

that



_		hat the rules regarding the composition and workings of the supervision and control committees should appear in the ns of the Board of Directors and that they should be consistent with those applying to legally mandatory committees in accordance with the foregoing recommendations, including:
	a)	That they be composed exclusively of non-executive directors, with a majority of independent directors.
	b)	That their chairpersons be independent directors.
	c)	That the Board of Directors selects members of these committees taking into account their knowledge, skills and experience and the duties of each committee; discusses their proposals and reports; and requires them to render account of their activities and of the work performed in the first plenary session of the Board of Directors held after each committee meeting.
	d)	That the committees be allowed to avail themselves of outside advice when they consider it necessary to perform their duties.
	e)	That their meetings be recorded and their minutes be made available to all directors.
		Complies [X] Complies partially [] Explain [] Not applicable []
53.	matter Direct social organ with a	verification of compliance with the company's policies and rules on environmental, social and corporate governance rs, and with the internal codes of conduct be assigned to one or divided among more than one committee of the Board of tors, which may be the audit committee, the nomination committee, a specialised committee on sustainability or corporate a responsibility or such other specialised committee as the Board of Directors, in the exercise of its powers of self-usation, may have decided to create. And that such committee be composed exclusively of non-executive directors, a majority of these being independent directors, and that the minimum functions indicated in the next recommendation be fically assigned to it.
		Complies [X] Complies partially [] Explain []



54. The minimum functions referred to in the foregoing recommendation are the following:

	a)	Monitoring of compliance with the company's internal codes of conduct and corporate governance rules, also ensuring that the corporate culture is aligned with its purpose and values.
	b)	Monitoring the application of the general policy on communication of economic and financial information, non-financial and corporate information and communication with shareholders and investors, proxy advisors and other stakeholders. The manner in which the entity communicates and handles relations with small and medium-sized shareholders must also be monitored.
	c)	The periodic evaluation and review of the company's corporate governance system, and environmental and social policy, with a view to ensuring that they fulfil their purposes of promoting the interests of society and take account, as appropriate, of the legitimate interests of other stakeholders.
	d)	Supervision of the company's environmental and social practices to ensure that they are in alignment with the established strategy and policy.
	e)	Supervision and evaluation of the way in which relations with the various stakeholders are handled.
		Complies [X] Complies partially [] Explain []
55.	That e	environmental and social sustainability policies identify and include at least the following:
	a)	The principles, commitments, objectives and strategy relating to shareholders, employees, clients, suppliers, social issues, the environment, diversity, tax responsibility, respect for human rights, and the prevention of corruption and other unlawful conduct
	b)	Means or systems for monitoring compliance with these policies, their associated risks, and management.
	c)	Mechanisms for supervising non-financial risk, including that relating to ethical aspects and aspects of business conduct.
	d)	Channels of communication, participation and dialogue with stakeholders.
	e)	Responsible communication practices that impede the manipulation of data and protect integrity and honour.
		Complies [X] Complies partially [] Explain []
56.	compe	irector remuneration be sufficient in order to attract and retain directors who meet the desired professional profile and to adequately ensate them for the dedication, qualifications and responsibility demanded of their posts, while not being so excessive as to comise the independent judgement of non-executive directors.
		Complies [X] Explain []



57.	That only executive directors should receive variable remuneration linked to corporate results and personal performance, as well as remuneration in the form of shares, options or rights to shares or instruments referenced to the share price and long-term savings plans such as pension plans, retirement schemes or other provident schemes.
	Consideration may be given to delivering shares to non-executive directors as remuneration providing this is conditional upon their holding them until they cease to be directors. The foregoing shall not apply to shares that the director may need to sell in order to meet the costs related to their acquisition.
	Complies [X] Complies partially [] Explain []
58.	That as regards variable remuneration, remuneration policies should incorporate the necessary limits and technical safeguards to ensure that such remuneration is in line with the professional performance of its beneficiaries and not based solely on general developments in the markets or in the sector in which the company operates, or other similar circumstances.
	And, in particular, that variable remuneration components:
	a) Are linked to pre-determined and measurable performance criteria and that such criteria take into account the risk incurred to achieve a given result.
	b) Promote the sustainability of the company and include non-financial criteria that are geared towards creating long term value, such as compliance with the company's rules and internal operating procedures and with its risk management and control policies.
	c) Are based on balancing the attainment of short-, medium- and long-term objectives, so as to allow remuneration of continuous performance over a period long enough to be able to assess its contribution to the sustainable creation of value, such that the elements used to measure performance are not associated only with one-off, occasional or extraordinary events.
	Complies [X] Complies partially [] Explain [] Not applicable []
59.	That the payment of variable remuneration components be subject to sufficient verification that previously established performance or other conditions have effectively been met. Entities must include in their annual report on director remuneration the criteria for the time required and methods used for this verification depending on the nature and characteristics of each variable component.
	That, additionally, companies consider the inclusion of a reduction ('malus') clause for the deferral of the payment of a portion of variable remuneration components that would imply their total or partial loss if an event were to occur prior to the payment date that would make this advisable.
	Complies [X] Complies partially [] Explain [] Not applicable []



60.			company results should d diminish said results		any reservation	ons that might	appear in the exteri	nal
	Complies []	Complies partially []	Explain []	Not applicable [X	()
61.	That a material port referenced to the sh		cutive directors' variab	ble remuneration be	linked to the	delivery of sh	ares or financial in	struments
	Complies []	Complies partially []	Explain [2	X]	Not applicable []
	ompany's Remuneration Poments pegged to their value	-	provide for the possibility of	f establishing a variable 1	remuneration sys	tem that is linked t	o the delivery of shares of	or financial
62.		-	financial instruments wnership or exercising					tors be
	exposure to changes	s in the sha	s where the director has are price for a market valership of shares, option	value equivalent to	at least twice	the amount of	-	
			o shares that the direct nomination and remun					
	Complies []	Complies partially []	Explain []	Not applicable [X	()
63.	remuneration comp	onents in t	s should include a clau he event that payment ntly shown to have bee	was not in accorda				
	Complies [X]	Complies partially []	Explain []	Not applicable [1
64.			rmination should not ending the has been able to verify		-	-		
	accrual of which or relationship between	the obliga	nmendation, payments tion to pay which arise tor and the company, it-contractual non-com	es as a consequence including amounts	of or on the	occasion of the	e termination of the	contractual
	Complies [X]	Complies partially []	Explain []	Not applicable []





H. FURTHER INFORMATION OF INTEREST

- 1. If there is any significant aspect regarding corporate governance in the company or other companies in the group that has not been included in other sections of this report, but which it is necessary to include in order to provide a more comprehensive and reasoned picture of the structure and governance practices in the company or its group, describe them briefly below.
- 2. This section may also be used to provide any other information, explanation or clarification relating to previous sections of the report, so long as it is relevant and not repetitive.
 - Specifically, indicate whether the company is subject to any corporate governance legislation other than that of Spain and, if so, include any information required under this legislation that differs from the data required in this report.
- 3. The company may also indicate whether it has voluntarily subscribed to other ethical or best practice codes, whether international, sector-based, or other. In such case, name the code in question and the date on which the company subscribed to it. Specific mention must be made as to whether the company adheres to the Code of Good Tax Practices of 20 July 2010:

C.1.16 (continued)

With respect to the appointment of non-executive directors, the Board shall endeavour to ensure that candidates shall be selected from among persons recognised for their solvency, competence and experience, and extreme care shall be taken in respect of calls to fill independent director positions. Independent directors shall be directors appointed due to their personal and professional qualities who can discharge their functions without being influenced by relationships with the company or its group, their significant shareholders or senior executives. Individuals may not in any case be considered to be independent directors if: a) They have been employees or executive directors of Group companies, unless three or five years, respectively, have elapsed since the termination of such a relationship; b) they receive

from the Company, or from the group to which it belongs, any payment or benefit other than director remuneration, unless such an amount or benefit is insignificant for the director. For the purposes of this section, dividends and pension supplements received by the director as a result of their previous professional or employment relationship will not be counted, provided that such supplements are unconditional, meaning, therefore, that the company paying them may not, at its sole discretion, suspend, modify or revoke their accrual without breaching its obligations; c) in the last three years, they have been a partner of the external auditor or responsible for the auditor's report, whether the audit during said period is of the Company or of any other company in its group; d) they are executive directors

or senior executives of another company where an executive director or senior executive of the company is a non-executive director; e) they have material business dealings with the company or any company of its Group or have had such dealings in the preceding year, either on their own account or as a significant shareholder, director or senior executive of a company that has or has had such dealings. Relationships with suppliers of goods or services, including financial services, and with advisors or consultants shall be considered to be business relationships; f) they are significant shareholders, executive directors or senior executives of an entity that receives or has received in the last three years significant donations from the company or its Group. This definition excludes those who are merely trustees of a foundation receiving donations; g) they are spouses or partners with an analogous affective relationship or relatives up to the second degree of kinship of one of the company's executive directors or senior executives; h) they have not been proposed for appointment or re-election by the Nomination Committee; i) they have held office as directors for a continuous period of more than 12 years; j) they fall within in any of the situations indicated in points a), e), f) or g) in relation to a significant shareholder or entity represented on the Board. In the case of the family relations indicated in point g), the restriction shall apply not only in connection with the shareholder but also with the proprietary directors of the investee. Proprietary directors are considered to be those who have a shareholding equal to or exceeding the level considered by law to be significant, or were appointed on the basis of their shareholder status, even though their shareholding does not reach the stipulated amount, and those who represent shareholders of the aforementioned parties. Proprietary directors who lose their status due to the disposal of shares by the shareholder they represent may only be re-elected as inde

The directors shall hold office for a term of four years. Directors may be re-elected for office one or more times for periods of equal duration.

The appointments of the directors shall be effective as soon as they are accepted (Article 29 of the Company Bylaws) will apply. Renewal of the Board of Directors shall take place on the expiry of each director's tenure (Art. 30 of the Company Bylaws).

The Nomination and Remuneration Committee holds certain powers in relation to the appointment, evaluation and removal of directors, which are detailed in its regulations. The most noteworthy powers are as follows: The core remit of the Nomination



and Remuneration Committee is as follows: 1.- Evaluate the skills, knowledge and experience required of the Board of Directors. For this purpose, it will draw up a matrix with the powers of the Board that defines the functions, knowledge and skills required for candidates to cover each vacancy, periodically updated and shall evaluate the time and dedication required to perform their duties effectively; 2. Set a representation goal for the gender with less representation on the Board of Directors and prepare recommendations on how to achieve that goal; 3. Submit to the Board of Directors the proposals for the appointment of independent directors by co-option or, if applicable, for the Annual General Meeting's consideration, as well as the proposals made by the General Meeting for such directors' re-election or removal; 4. Report the proposals for appointment of the other directors by cooption or submission to the decision of the Annual General Meeting, and propose the re-election or removal of these directors by the Annual General Meeting. 5.- Report the proposed appointment of the Chair of the Board of Directors and of the Secretary, and of the Deputy Chairs, where applicable. 6.- Inform the Board of Directors of the appointment or removal of the Secretary. 7.- Submit to the Board of Directors the proposal for the appointment of a Coordinating Independent Director. 8. Report the proposals for the appointment and removal of senior executives and propose the basic terms and conditions of their contracts; 9. Examine and organise the succession of the Chair and the chief executive of the Company and, if applicable, submit proposals to the Board of Directors in order to ensure a smooth and well-planned handover, periodically preparing and reviewing a succession plan for such purpose. 10. Issue a report prior to the Board reprimanding a director for having infringed their obligations as a director. 11. Inform the Board of Directors about the measures to be adopted when the directors find themselves in situations affecting them, that may or may not be related to the duties they discharge within the company, that could harm its good name and reputation and, in particular, in the event of any criminal case in which they appear as investigated parties; 12. Report, with prior notice, proposals to remove independent directors made by the Board of Directors before the statutory deadline has elapsed, so that the latter can assess whether just cause exists, and 20. Verify, on an annual basis, compliance with the Director Diversity and Selection Policy, reporting on this in the Annual Corporate Governance Report (Art. 3 of the Regulations of the Nomination and Remuneration Committee).

In relation to the removal of directors, the Board Regulations also provide for certain special rules: The removal of the directors shall take place as defined in the terms of the legislation applicable at any given time. Directors must tender their resignation to the Board of Directors and, if the latter considers it appropriate, formally resign in the following cases: a) When the specific circumstances for which they were appointed, as the case may be, cease to exist and, specifically, proprietary directors must resign when the shareholders they represent dispose of their ownership interest in its entirety or reduce their stakes to a level that requires a reduction in the number of proprietary directors; b) if they are subject to any of the grounds for conflict of interest or prohibition provided for in law; c) if they are tried for an alleged criminal act or are subject to a disciplinary proceeding conducted by supervisory authorities for a serious or very serious infringement; d) if they are seriously reprimanded by the Board of Directors following a report from the Nomination and Remuneration Committee for having breached their obligations as Directors; e) if they find themselves in a conflict of interest situation and fail to comply with their reporting and abstention duties; and f) if they breach the non-compete obligation. The directors shall inform the Board and, where applicable, resign, when situations affecting them arise, that may or may not be related to the duties they discharge within the Company, that may harm its good name and reputation and, in particular, in the event of any criminal case in which they appear as the investigated party, and the progress of any trial. The Board of Directors, having been informed or having otherwise become apprised of any of the situations mentioned in the previous paragraph, will examine the case as soon as possible and, taking into account the specific circumstances, will decide, following a report from the Nomination and Remuneration Committee, the measures to be adopted. All of this will be disclosed in the Annual Corporate Governance Report, unless there are special justifying circumstances, which must be recorded in the minutes. The foregoing is without prejudice to the information that the Company must release, if required, at the time of the adoption of the corresponding measures. The Board of Directors shall not propose the removal of independent directors before the expiry of their tenure as mandated by the bylaws, except where just cause is found by the Board of Directors, based on a proposal from the Nomination and Remuneration Committee. When a director resigns from their position before their tenure expires, they must sufficiently explain their reasons or, in the case of non-executive directors, their opinion on the reasons for removal by the Annual General Meeting, in a letter sent to all members of the Board of Directors. (Art. 18 of the Regulations of the Board of Directors).

Also, the Director Selection and Diversity Policy, amended by the Board of Directors of CAF at the meeting held on 17 December 2020, reiterates the functions pertaining to the Nomination and Remuneration Committee in the director selection process, as well as the terms of its participation in that process, as described above, and the conditions candidates must fulfil, placing special emphasis on the fundamental objective to promote diversity in terms of knowledge, experience, age and gender among Board members, applying criteria that ensure the existence of sufficient diversity in the composition of the Board and a lack of implicit bias that could amount to discrimination on grounds of age, gender, disability or any other personal characteristic, in line with Recommendation 14 of the Spanish Good Governance Code of Listed Companies and Articles 529 bis and 529 quindecies of the Capital Companies Act.

C1.30 (continued

Likewise, and to ensure the independence of the external auditors, the Company has had an internal Procedure for Engaging the Services of the Accounts Auditor in place since 27 July 2016. The entire CAF Group must follow and comply with this procedure.

According to this procedure, the Audit Committee must approve, prior to their arrangement, any non-audit services requested from the audit firm of the CAF Group or other entities in its network, so as to verify that the services would not compromise the auditor's independence.

Before any request is relayed to the Committee, the Company's Corporate Finance Department and Internal Audit function review that the requested services are not prohibited under the terms of Regulation (EU) No 537/2014 of 16 April 2014.

In this regard, it should be noted that, without prejudice to applicable legal provisions, the Committee has prudently, and to protect the Company's good name, set a limit on the fees to be received by the statutory auditor for non-audit services. This limit is more restrictive than that provided for in Article 4.2 of Regulation (EU) No 537/2014 and Article 41.1 of Spanish Law 22/2015 on account auditing. More precisely, this limit is 50% of the average audit fee for the last three years, i.e. below the legal limit of 70%.

In relation to financial year 2021:



- The Audit Committee met with both the current external auditors, Ernst & Young, S.L. (E&Y), and with the firm that provided audit services until last year, Deloitte, S.L., without the auditor communicating any issues that might compromise its independence.
- On 25 February 2021, the external auditor, Deloitte, S.L., submitted to the Committee the external confirmation of its independence in relation to the financial information pertaining to financial year 2020. In that document, the auditor confirmed that they had implemented internal policies and procedures designed to provide reasonable assurance that the audit firm and its staff maintained their independence to the extent required by applicable law and regulations.
- On 25 February 2021, the Committee approved the report on the independence of the Company's auditors, concluding that no aspects had been identified that called into question compliance with prevailing regulations for the auditing of accounts in terms of auditor independence.
- Lastly, on the same date the Committee issued its report on the evaluation of the external auditor, which, among other parameters, assesses its independence, with favourable conclusions.

Mechanisms to preserve the independence of financial analysts, investment banks and rating agencies:

The principles underpinning the Company's relationship with financial analysts, investment banks and rating agencies are set out in the General Policy on Communication of Economic-Financial, Non-Financial and Corporate Information and Contact with Shareholders, Institutional Investors and Proxy Advisors and are those of transparency, equal treatment and non-discrimination, truthfulness, and reliability of the information provided.

The Investor Relations Department, attached to the Economic-Financial and Strategy Department of the Company, is responsible for channelling communication between the Company and shareholders and investors, institutional investors, asset managers and financial intermediaries, without prejudice to any contact or dealings that department may make with other market agents such as financial analysts or other bodies, respecting in all cases the general principles enshrined in the aforementioned Policy.

C2.1 (continued) AUDIT

COMMITTEE

iv. Propose the budget for that service; v. Approve the work plans and methods of Internal Audit, ensuring that its activity focuses primarily on significant risks (including reputational risks); vi. Receive regular information on the execution of the annual plan and other activities carried out, including possible incidents and scope limitations arising in the course of the work, the outcome and follow-up of its recommendations, and an activities report at the end of each reporting period; vii. Verify that senior executives take into account the conclusions and recommendations of its reports; viii. Assess the functioning of Internal Audit and the performance of the head of the unit. d) In relation to the external auditor: i. Submit to the Board of Directors proposals for the selection, appointment, re-election and replacement of the auditor, taking responsibility for the selection process within the meaning of Articles 16.2, 16.3, 16.5 and 17.5 of Regulation (EU) No 537/2014, of 16 April-, and the terms and conditions of the engagement; ii. Obtain information regularly on the audit plan and the execution thereof; iii. Discuss with the auditor the significant weaknesses in the internal control system disclosed in the performance of the audit, all of which should be performed without compromising its independence. For these purposes, the Committee may, where appropriate, submit recommendations or proposals to the Board of Directors with deadlines for the follow-up thereof; iv. Preserve its independence when exercising its functions, in particular for that purpose: Establish the pertinent relationships with the external auditors in order to receive information on any matters that might compromise their independence, for scrutiny by the Committee, and any other matters related to the financial audit process and, where appropriate, authorisation for services other than prohibited services, pursuant to Articles 5.4 and 6.2.b) of Regulation (EU) No 537/2014, of 16 April, and to Section 3 of Chapter IV of Title I of Spanish Audit Law 22/2015 of 20 July, on the independence regime, as well as any other communications provided for in audit legislation and standards. In any event, each year the external auditors will be required to furnish a statement of their independence with respect to the entity or entities related directly or indirectly to the Company, as well as detailed information on each of the additional services of any kind rendered and the related fees received from these entities by the external auditor or by any persons or entities related thereto, in accordance with Spanish audit legislation. Issue annually, prior to the issue of the auditor's report, a report expressing an opinion on whether the independence of the auditors or audit firms has been jeopardised. This report must contain a reasoned evaluation of each and every one of the aforementioned additional services rendered, as referred to in the preceding paragraph, taken on an individual basis and as a whole, other than statutory audit services and on the independence regime or on the audit regulations. Ensuring that the remuneration of the external auditor for their work does not compromise their quality or independence, and also setting an indicative limit on the fees that the auditor may receive annually for non-audit services; v. Ensure that the external auditor holds an annual meeting with the Board in plenary session to report on the work carried out, the progress in the accounting situation, and the risks the Company faces; vi. Ensure that the company and the external auditor adhere to current regulations on the provision of non-audit services, the limits on the concentration of the auditor's business and, in general, other requirements designed to safeguard auditors' independence; vii. Investigate the circumstances giving rise to the resignation of any external auditor should this situation arise; viii. Ensure that the Company notifies any change of auditor to the National Securities Market Commission (CNMV), accompanied by a statement of any discrepancies arising between the outgoing auditor and the reasons behind; ix. Carry out a final assessment of the auditor's performance and how it has contributed to the quality of the audit and the completeness of the financial information. The provisions of sections i, ii and iv above shall be deemed to be without prejudice to applicable audit regulations. e) Other functions: i. Inform the Board of Directors in advance of all matters contemplated in the law, the Company Bylaws and the Board Regulations, and in particular on: the financial information and management report —which should include, where appropriate, the pertinent non-financial information— that the company must periodically make public; and the creation or acquisition of ownership interests in special purpose vehicles or entities domiciled in countries or territories considered to be tax havens; ii. Report on related party transactions to be approved by the General Meeting or the Board of Directors and supervise the internal procedure put in place by the Company for those transactions whose approval has been delegated in accordance with applicable regulations; iii. Be informed of the structural and corporate changes expected to be made by the Company for analysis and reporting, prior to the Board of Directors meeting, on their economic conditions and the accounting impact of the transactions and, especially, as appropriate, on the proposed exchange ratio; iv. Propose the amendment of the Board Regulations to the Board of Directors, when the Committee deems this necessary, accompanying its proposal with the corresponding supporting material; v. Approve an annual work plan that includes, inter alia, the annual schedule of Committee meetings, in order to efficiently facilitate compliance with the objectives pursued; vi. Submit to the Board of Directors, as part of the annual evaluation of the Board of Directors and its Committees, an annual assessment report on its own performance; vi. Issue an annual assessment report on the functioning and activities of the Committee in the previous year; viii. Any other function attributed to it by law, the Company Bylaws, Board of Directors Regulations or the Board of Directors (Article 37 bis of the Company Bylaws and Article 3 of the Regulations of the Audit Committee).

Similarly, the Audit Committee holds the following powers: 1. In order to perform its functions the Audit Committee shall have full powers to access any kind of information, documentation or records it considers necessary for such purpose. 2.- The Audit Committee may request the Board of Directors to engage external advisory services in matters of particular significance when it considers that the company's own experts or technical specialists, or those of group companies, are unable to provide these services adequately or with the necessary independence. 3. In addition, the Audit Committee may request at any time the personal involvement or reports of any member of the company's and/or Group companies' management teams whenever it deems that they are necessary or advisable for the performance of the Committee's functions, as well as their attendance, following invitation by the Chair of the Committee, at the meetings, only to discuss the specific points on the agenda in relation to which they were invited. Also, it should be ensured that this presence does not become common practice so that such attendance only occurs when necessary (Art. 10 of the Audit Committee Regulations).

Functioning

The Audit Committee shall meet whenever the Chairman deems it appropriate so that it may perform its functions, and at least four times a year. As a minimum, the Committee shall meet when the annual or interim financial information is published and, in these cases, the meeting shall be attended by the internal auditor and, if a review report is published, it shall be attended by the financial auditors with respect to those matters on the agenda in relation to which they were invited. At least a part of these meetings with the internal auditor or financial auditor must take place without the presence of company management, so that the specific matters that arose in the reviews performed may be discussed with



them exclusively. The Committee shall likewise meet when required by the Board of Directors (Art. 5 of the Audit Committee Regulations). The call notice shall be issued, at least five days in advance, by the Committee Secretary, in accordance with the Chair's instructions, to each of the members by email or by any other channel that provides proof of receipt, unless the meeting is called on an exceptional basis due to an emergency by the Chair. The call notice shall include the meeting's agenda items. Without prejudice to the foregoing, the Audit Committee may also deliberate on and adopt resolutions regarding other matters not included on the agenda. Exceptionally, when circumstances so require, Committee meetings may be held by conference call, video call or any other means of remote communication provided that it guarantees the identities and participation of the attendants in real time. In this case, the meeting shall be understood to have been held at the registered office. Also, the Chair of the Committee may authorise the attendance of one or more directors at the meeting through remote connection systems that duly guarantee the identity and participation of the directors, who for all purposes will be deemed to be attendees at the Committee meeting. In all cases, the Chair of the Committee shall, acting through the Secretary, channel and provide the necessary information and documentation to the other members of the Committee sufficiently in advance so that they are able to analyse it prior to the meeting in question (Art. 6 of the Audit Committee Regulations). Committee meetings shall be held at the place indicated in the call notice except in the case of meetings held by conference call, video call or any other means of remote communication (Art. 7 of the Audit Committee Regulations). The Audit Committee shall be validly convened where more than half of its members attend, either in person or by proxy. Power of representation may only be granted to another director who is a member of the Committee. The positions of Chairman and Secretary of the Board shall be held by those appointed to these positions. In the event of incapacity or absence, the Chairman shall be substituted by the longest-serving Committee member and, in the event that various members have served for the same length of time, by the oldest Committee member. In the event of incapacity or absence, the Secretary shall be substituted by the youngest Committee member. Committee meetings may also be held without prior notice if all the members of the Committee are in attendance, in person or by proxy, and agree unanimously to hold the meeting (Art. 8 of the Audit Committee Regulations). The Audit Committee shall adopt the resolutions by absolute majority of the directors attending the meeting in person or by proxy. The Secretary shall issue minutes of each meeting which, following approval thereof either at the end of the meeting or in the following meeting, shall be signed by the Chair and the Secretary. The minutes of the Committee meetings shall be made available to all the Board members (Art. 9 of the Audit Committee

The main activities performed by the Committee in 2021 may be grouped into the following areas:

- i. Financial and non-financial reporting and internal control mechanism activities:
- Examination, prior to their submission for authorisation for issue by the Board of Directors, of the separate and consolidated financial statements and the directors' reports of CAF, S.A. and the CAF Group, respectively, for the 2021 reporting period; The Directors' Report includes the Non-Financial Information Statement that contains the information on non-financial indicators relating to environmental activity, social matters, Human Resources, Respect for Human Rights and the Fight against Corruption and Bribery.
- Examination, prior to their submission for approval by the Board of Directors, of the quarterly and half-yearly separate and consolidated financial statements.
- Review of the remaining information to be furnished to the markets and to supervisory bodies during the year.
- · Monitoring of exchange rate differences.
- Proposed distribution of interim dividends against 2021 earnings for approval by the Board.
- ii. Related-party transaction activities.
- Review of related-party transactions entered into by the Company prior to 3 July 2021, the date of entry into force of the new legal regime on this matter, as introduced into the Capital Companies Law by Law 5/2021, verifying that they met the legal requirements to be exempt from the specific approval of the Board of Directors.
- Preparation of the mandatory report on related-party transactions entered into after 3 July 2021, subject to the approval of the Board of Directors, verifying that such transactions were fair and reasonable and were based on normal market conditions and rates.
- Submitting a proposal to the Board in relation to the CAF Group's Manual on Related Party Transactions, which sets out the basic rules for managing the Group's related party transactions, including, among other aspects, the internal procedure for the periodic reporting and control of delegable related party transactions, the purpose of which is to verify the fairness and transparency of these transactions and ensure compliance with applicable law and regulations.
- Proposal to vest powers in the Company's Chief Executive Officer and the Chief Financial and Strategy Officer to approve those related party transactions the approval of which may validly be delegated, in accordance with Article 529 duovicies of the Capital Companies Act.
- iii. Activities relating to the sustainability policy and the terms of execution thereof in the year

The sustainability activities are attributed by the Board to the Nomination and Remuneration Committee, without prejudice to verification by the Audit Committee of the information in this connection disclosed in the directors' report that accompanies the separate and consolidated financial statements of CAF, S.A. and the CAF Group, respectively

- iv. Risk management and control activities
- Ongoing evaluation of the ICFR system and analysis of the recommendations, and plans for improvement thereof, proposed by Internal Audit.
- Supervision of the Risk Management Unit. Participation of its head in the Committee meetings, to report on the main risks and contingencies affecting the Company and its Group. In this connection:
- Monitoring of the Unit's Activities Plan.
- Periodic supervision of the assurance map.
- Supervision of the risk management system implemented by the Company in relation to the various Businesses and Projects.
- Supervision of the activities of the Company's internal Tax Department, which is tasked with the control and management of the Group's tax risks, with regular reporting on any inspections in progress, transactions carried out, changes in the risk matrix, monitoring of compliance with the Tax Policy and of any new developments in tax matters relevant to the Company.
- The evaluation of all the company's non-financial risks, including operational, technological, legal, corporate, environmental, political and reputational risk and those relating to corruption.
- Monitoring compliance with internal codes of conduct and the whistleblowing channel.
- v. Internal audit-related activities:

The Audit Committee analysed and oversaw, on a direct and ongoing basis, the actions taken by the company's internal audit area. In addition to the activities in the preceding paragraph, the Audit Committee performed the following actions:

- Review of the Annual Report on Internal Audit Activities for 2020.
- Approval of the Internal Audit Work Plan for 2021, including:
- Review of periodic public information (half-yearly and quarterly financial statements, annual accounts and management report);
- Quarterly monitoring of the main financial and tax risks.
- Risk-based audit work rotation plan;
- Review of specific processes, according to the Work Plan in place.
- \bullet Monitoring of the execution of the Internal Audit Work Plan over the year.
- Evaluation of the functioning of Internal Audit and the performance of the head thereof.
- vi. External auditor-related activities:
- Analysis of the external auditor's reports on the Company's separate and consolidated financial statements for 2020.
- Analysis of the limited review report on the half-yearly financial statements for 2021.



- Request for written confirmation of independence issued by the auditor and preparation of the Report on the Auditor's Independence, in relation to the audit of the 2020 financial statements.
- Modification of the Procedure for Engaging the Services of the Auditor.
- Approval of the proposal for non-audit services for the year 2022 and its budget. Verification that the actual fees incurred for services arranged in 2020 did not exceed the amounts set out in the approved budget, and that no unapproved services were arranged.
- Analysis, alongside the external auditor, of the main incidents detected during the audit, verifying that they were effectively remediated and that the risks detected were duly addressed.
- Evaluation of the external auditor's conduct.

vii. Analysis of corporate operations

· Analysis of ongoing strategic corporate operations, for proposal to the Board of Directors.

viii. Activities regarding financing:

• Analysis of the proposed renewal of the commercial paper issuance programme on the Spanish Alternative Fixed Income Market (MARF), as registered in December 2020, and proposal to the Board of Directors for its approval.

ix. Audit Committee action plan monitoring activities:

• Throughout the reporting period, the Committee verified the effective fulfilment of the 2021 action plans proposed in the Annual Performance Assessment Report, which was approved at its meeting of 17 December 2020.

x. Other activities

- Approval of the 2020 report on the functioning of the Audit Committee.
- Oversight of the process of implementing the General Policy regarding the communication of financial, non-financial and corporate information, as well as communication with shareholders and investors, proxy advisors and other stakeholders, including the monitoring of relations and communication with small and medium-sized shareholders.
- Proposal to amend the Audit Committee Regulations.
- Preparation of the Report on the Annual Performance Assessment in the context of the assessment of the Board of Directors, pursuant to Recommendation 36 of the Spanish Code of Good Governance for Listed Companies.
- · Approval of an annual audit plan for 2022, which includes the annual schedule for Committee meetings with the external auditors.



NOMINATION AND REMUNERATION COMMITTEE

15. Draw up a report for the Board of Directors recommending the individual remuneration for each director, in their capacity as such, within the statutory framework and the remuneration policy and in accordance with their individual functions and responsibilities. 16. Issue a report to the Board of Directors recommending the individual remuneration payable to each director for the performance of the executive duties assigned to him/her within the framework of the remuneration policy and in accordance with the provisions of his/her contract; 17. Ensure that any conflicts of interest do not compromise the independence of any external advice provided to the Committee. 18.- Verify the information on the remuneration of the directors and senior executives contained in the various corporate documents including the annual report on the remuneration of the directors. In relation to the Corporate Governance and Sustainability System: 19.- Supervise compliance with the Company's corporate governance rules, also ensuring that the corporate culture is in line with the Company's purpose and values. 20. Verify compliance with the Director Diversity and Selection Policy on an annual basis and report on this matter in the Annual Corporate Governance Report. 21.- Regularly evaluate and review the Company's corporate governance system and Sustainability Policy, so that they fulfil the mission to promote the corporate interest, and they should take into account, as applicable, the legitimate interests of the other stakeholders. 22. Ensure that the Company's environmental and corporate practices are in line with the established strategy and policy; 23. Supervise and evaluate the processes for interacting with the different stakeholders. In relation to other matters: 24.- Propose the amendment of the Board Regulations to the Board of Directors, when the Committee deems this necessary, and its committees, an annual assessment report on the functioning and activities of the Committee in the previous year and an annual assessment rep

27.- Review whether the information on the experience and professional careers of the Company's directors included on the corporate website is sufficient and appropriate and follows the recommendations of the Spanish Code of Good Governance for Listed Companies published by the Spanish National Securities Market Commission (CNMV). 28.- Approve an annual work plan that includes, inter alia, the annual schedule of Committee meetings, in order to efficiently facilitate compliance with the objectives pursued. 29.- Any other function attributed to it by law, the Company Bylaws, Board of Directors Regulations or the Board of Directors.

Functioning

The rules on the functioning of this committee are provided for in Article 12 of the Board of Directors Regulations and in Chapter V of the Nomination and Remuneration Committee Regulations, and can be summarised as follows:

The Nomination and Remuneration Committee meets on a periodic basis depending on need and, at least, three times a year. In particular, it shall meet when required by the Board of Directors. In addition, the Chairman of the Board of Directors or the Chief Executive Officer may request the Committee to hold informative meetings on an extraordinary basis.

The call notice shall be issued, at least five days in advance, by the Committee Secretary, in accordance with the Chair's instructions, to each of the members by email or by any other channel that provides proof of receipt, unless the meeting is called on an exceptional basis due to an emergency by the Chair. The call notice shall include the meeting's agenda items. The Chair of the Committee, by itself or through the Secretary, shall channel and provide the necessary information and documentation to the other members of the Committee sufficiently in advance so that they are able to analyse it prior to the meeting in question. Exceptionally, when circumstances so require, Committee meetings may be held by conference call, video call or any other means of remote communication provided that it guarantees the identities and participation of the attendants in real time. In this case, the meeting shall be understood to have been held at the registered office. Also, the Chair of the Committee may authorise the attendance of one or more directors at the meeting through remote connection systems that duly guarantee the identity and participation of the directors, who for all purposes will be deemed to be attendees at the Committee meeting.

The Committee shall be deemed to be convened when more than half of its members attend and pass its resolutions by absolute majority, either in person or by proxy. Representation may only be granted to another director who is a member of the Committee. The positions of Chairman and Secretary of the Board shall be held by those appointed to these positions. In the event of incapacity or absence, the Chairman shall be substituted by the longest-serving Committee member and, in the event that various members have served for the same length of time, by the oldest Committee member. In the event of incapacity or absence, the Secretary shall be substituted by the youngest Committee member. Committee meetings may also also be held without prior notice if all the members of the Committee are in attendance and agree unanimously to hold the meeting. The resolutions adopted shall be recorded by the Secretary in the related minutes, which shall be approved by the same meeting or at the immediately following meeting, and shall be signed by the Chair and the Secretary. The minutes of the Committee meetings shall be made available to all the Board members.

The main activities performed by the Committee in 2021 may be grouped into the following areas:

- a. Appointment activities
- Presentation to the Board, for submission to the General Meeting, of the proposal for the re-election of an independent director. This document was made
- available to shareholders on the corporate website from the time the General Meeting was called.
- Presentation to the Board of the following proposals:
- a) In relation to the separation of the offices of Chairman and Chief Executive Officer:
- Appointment of Mr Javier Martínez Ojinaga as Chief Executive Officer, effective 1 September 2021, with delegation of all the powers vested in the Board of Directors in accordance with the law and the Company Bylaws, with the sole exception of those that cannot be delegated in accordance with the law;
- Resignation of Mr Andrés Arizkorreta García from the position of Chief Executive Officer and from any other executive duties he may hold at the Company and its Group, effective 1 September 2021, and his continuation in the position of non-executive Chairman of the Company as from that date.
- Replacement of Mr Martínez Ojinaga in his position as lead independent director by Ms Ane Agirre Romarate, during the period prior to the effective date of the separation of the positions of Chairman and Chief Executive Officer (1 September 2021).



b) In relation to changes in the composition of the Audit Committee:

- Removal of Mr Javier Martínez Ojinaga as a member of the Audit Committee and appointment of Mr Ignacio Camarero García as an independent director in his stead.
- b. Remuneration activities
- Submission of the proposed Director Remuneration Report for 2020 to the Board of Directors.
- Proposal to the Board of Directors on the remuneration of directors and Executive Committee members for 2021.
- Proposal to the Board on the remuneration and other contractual conditions of the new Chief Executive Officer, Mr Javier Martínez Ojinaga, for approval of the corresponding contract.
- Proposal to the Board on the allocation to the long-term savings scheme of the outgoing Chief Executive Officer and the new Chief Executive Officer.
- Analysis of the new long-term savings system to be put in place by the Company for Executive Committee members and executive directors;
- c. Corporate Governance and Sustainability activities
- Review of the 2020 Sustainability Report, for its approval by the Board of Directors.
- Review of the Modern Slavery Declaration for 2020, for its approval by the Board of Directors.
- Monitoring and evaluation of the corporate governance system.
- Monitoring assessment on matters relating to sustainability;
- d Other activities
- Approval of the Report on the Functioning of the Nomination and Remuneration Committee relating to 2020.
- Proposal to the Board of Directors to amend the Nomination and Remuneration Committee Regulations in order to incorporate the new remuneration provisions introduced into the Capital Companies Act by Law 5/21, on the encouragement of long-term shareholder engagement at listed companies and other technical improvements.
- Analysis of the insurance policy for directors and executives and its update plan.
- Annual assessment of compliance with the Director Selection and Diversity Policy.
- Preparation of the Report on the Annual Performance Assessment, in the context of the assessment of the Board of Directors, pursuant to Recommendation 36 of the Spanish Code of Good Governance for Listed Companies, subject to the scope described in the following section 7.
- Approval of the Activities Plan for 2022.
- e. Nomination and Remuneration Committee action plan monitoring activities

Throughout 2021, the Nomination and Remuneration Committee continued to monitor the 2021 action plans proposed in the annual self-assessment report, as approved by the Committee at its meeting of 17 December 2020, verifying satisfactory levels of compliance and fulfilment.

At the same meeting, the Board approved the CAF Group's Related Party Transactions Manual (the "Manual"), which sets out the basic rules governing the management of the Group's related party transactions. In particular, the Manual addresses:

(i) the procedure for approving related party transactions, in accordance with the following key steps:

- 1. Submission of a related party transaction proposal to the Chief Economic-Financial and Strategy Officer, accompanied by the corresponding documentary justification.
- 2. Analysis the type of transaction proposed and identification of the body responsible for its approval.
- In the case of a potential related party transaction subject to approval by the Board or the Committee: relaying the justified proposal to the Audit Committee so that it may issue its report on the matter.

Relaying the proposal and the Committee's report to the Board for approval, or referring the matter to the General Meeting for a decision by shareholders, assuming the meeting is competent to decide on the matter.

• In case of delegable related party transactions: the delegated person shall assess and determine whether the objective requirements for approval of the transaction have been met. No report of the Audit Committee will be required in such cases. However, the reasons for approval or rejection of the transaction must be duly documented for the purpose of reporting to the Audit Committee as part of the periodic reporting and control procedure described in the following section.

(ii) the internal procedure for reporting and regular monitoring of delegable related party transactions, as described below:

The Chief Financial and Strategy Officer of the Company shall submit to the Audit Committee, through that committee's Secretary, a periodic report summarising the related party transactions whose approval has been delegated by the Board of Directors and which have been approved during the reporting period. This report must be issued as often as required so as to ensure that the Company complies with its legal obligations regarding related party transactions.

The report shall include at least the following:

- (i) The number of transactions sorted by type and related party;
- (ii) The following information in respect of each related party transaction: type of transaction, amount or consideration of the transaction and market price ranges for similar transactions, related party to which the transaction relates and other relevant terms of the transaction;
- (iii) Extent to which each transaction meets the requirements for approval by delegation.
- (iv) A summary of the rationale for approving each transaction, focusing on the fairness and transparency of the transactions.

The Chief Economic-Financial and Strategy Officer of the Company shall establish the necessary resources and mechanisms to ensure a permanent supply of up to date

• A register of proposed related party transactions.



[]

[\[\]]

Yes

No

	• A record of completed related party transactions, which shall necessarily include the status of the applicable thresholds for approval and publication of related party transactions.
	The Secretary of the Board shall provide the Chief Financial and Strategy Officer with a list of persons related to the directors who are to be considered related parties of the Company for the purpose of applying the rules and regulations on related party transactions. (Article 8 of the Manual on Related Party Transactions).
	Intragroup transactions which, due to their characteristics, qualify as related party transactions are managed in accordance with the terms of the Manual. For the approval of Intragroup Transactions, and in relation to the subsidiaries referred to in Art. 231 bis of the Capital Companies Law, the provisions of that article shall apply.
	D.2 (continued) With regard to the conditions and requirements for approving the above transactions that were concluded prior to 3 July 2021, we would make the following clarifications: Transactions carried out prior to the date of entry into force of the amendment to the legal regime for related party transactions contained in the Capital Companies Act were approved by the Company's Chief Economic-Financial Officer or his office, in accordance with the regulations in force at that time, by virtue of the previous wording of Article 529 ter 1.h) of the Capital Companies Act and in accordance with the limits pre-established by the Board of Directors.
	In addition, Note 10 to the consolidated financial statements contains a breakdown of the Group's outstanding balances with Kutxabank, including transactions carried out in previous years.
r	
Ŧ	his Annual Corporate Governance Report was approved by the Board of Directors of the company in its meeting held on 25/02/2021
	25/02/2022
Iı	ndicate whether any director voted against or abstained in relation to the approval of this Report.

Auditor's report on the "Information Related to the System of Internal Control Over Financial Reporting (ICFR)" of CONSTRUCCIONES Y AUXILIAR DE FERROCARRILES, S.A. for the year 2021

AUDITOR'S REPORT ON THE "INFORMATION RELATED TO THE SYSTEM OF INTERNAL CONTROL OVER FINANCIAL REPORTING (ICFR)"

Translation of a report and information originally issued in Spanish. In the event of discrepancy, the Spanishlanguage version prevails

To the Board of Directors of CONTRUCCIONES Y AUXILIAR DE FERROCARRILES, S.A.:

In accordance with the request from the Board of Directors of CONSTRUCCIONES Y AUXILIAR DE FERROCARRILES, S.A. (hereinafter the Entity) and our engagement letter dated September 30, 2021, we have performed certain procedures on the "ICFR related information" attached in section F of the Annual Corporate Governance Report of CONSTRUCCIONES Y AUXILIAR DE FERROCARRILES, S.A., which summarizes the internal control procedures of the Entity in relation to the annual financial information.

The Directors are responsible for adopting the appropriate measures in order to reasonably guarantee the implementation, maintenance and supervision of an adequate internal control system as well as developing improvements to that system and preparing and establishing the content of the accompanying ICFR related information attached.

It should be noted that irrespective of the quality of the design and operability of the internal control system adopted by the Entity in relation to its annual financial information, it can only provide reasonable, rather than absolute assurance with respect to the objectives pursued, due to the inherent limitations to any internal control system.

In the course of our audit work on the financial statements and pursuant to the Technical Auditing Standards, the sole purpose of our assessment of the entity's internal control was to enable us to establish the nature, timing and extent of the audit procedures to be applied to the Entity's financial statements. Therefore, our assessment of the internal control performed for the purposes of the audit of the financial statements was not sufficiently extensive to enable us to express a specific opinion on the effectiveness of the internal control over the regulated annual financial information.

For the purpose of issuing this report, we exclusively performed the specific procedures described below and indicated in the Guidelines on the Auditors' report relating to information on the Internal Control over Financial Reporting of Listed Companies, published by the Spanish National Securities Market Commission (CNMV) on its website, which establishes the work to be performed, the minimum scope thereof and the content of this report. Given that the scope of these procedures was limited and substantially less than that of an audit or a review of the internal control system, we do not express an opinion on the effectiveness thereof, or its design or operating effectiveness, in relation to Entity's annual financial information for 2021 described in the ICFR related information attached. Consequently, had we performed additional procedures to those established by the Guidelines mentioned above or had we carried out an audit or a review of the internal control over the regulated annual financial reporting information, other matters might have come to our attention that would have been reported to you.

Likewise, since this special engagement does not constitute an audit of the financial statements in accordance with prevailing audit regulations in Spain, we do not express an audit opinion in the terms provided for therein.

The procedures performed were as follows:

- 1. Read and understand the information prepared by the Entity in relation to the ICFR which is provided in the Annual Corporate Governance Report disclosure information included in the Directors' Report- and assess whether such information addresses all the required information which will follow the minimum content detailed in section F, relating to the description of the ICFR, as per the model established by CNMV Circular nº 5/2013 dated June 12, 2013 and subsequent amendments, the most recent one being CNMV Circular 3/2021 of September 28, 2021 (hereinafter, the CNMV Circulars).
- 2. Make enquiries of personnel in charge of preparing the information described in point 1 above in order to: (i) Obtain an understanding of the process followed in its preparation; (ii) Obtain information which will allow us to assess whether the terminology used is adapted to the definitions provided in the reference framework; (iii) Obtain information on whether the control procedures described are implemented and in use by the Entity.
- 3. Review the explanatory documentation supporting the information described in point 1 above, which should basically include that which is provided directly to those responsible for preparing the ICFR descriptive information. In this respect, the aforementioned documentation includes related reports prepared by the Internal Audit Department, senior management, and other internal and external experts providing support to the Audit and Compliance Committee.
- 4. Compare the information described in point 1 above with our knowledge of Entity's ICFR obtained as a result of performing the external audit procedures within the framework of the audit of the financial statements.
- 5. Read the minutes of the meetings held by the Board of Directors, Audit and Compliance Committee and other Entity committees in order to assess the consistency between the ICFR issues addressed therein and the information provided in point 1 above.
- 6. Obtain the representation letter related to the work performed, duly signed by the personnel in charge of preparing the information discussed in point 1 above.

As a result of the procedures performed, no inconsistencies or issues were observed that might have an impact on ICFR related information.

This report was prepared exclusively within the framework of the requirements stipulated in article 540 of the Consolidated text of the Corporate Enterprises Act and CNMV Circulars on ICFR description in Annual Corporate Governance Reports.

ERNST & YOUNG, S.L.

The original signed in Spanish

February 25, 2022



14 - ANNUAL REPORT ON DIRECTOR REMUNERATION



The following English translation is provided by the Company for information purposes only, based on the original and official document in Spanish available on the Company's website (www.caf.net). In the event of any discrepancy between the English version and the Spanish original document, the latter will prevail.

SSUER'S PARTICULARS		
End date of reference financial year:	31/12/2021	
Tax Identification Number (CIF):	A20001020	
Company name:		
CONSTRUCCIONES Y AUXILIAR D	E FERROCARRILES, S.A	
Registered office:		
JOSE MIGUEL ITURRIOZ, 26 20200 BEASAIN (G	UIPUZCOA)	

1 / 26



A. THE COMPANY'S REMUNERATION POLICY FOR THE CURRENT FINANCIAL YEAR

A.1.1 Explain the policy in force applicable to the current year relating to the remuneration of directors. If relevant, certain information may be included in relation to the remuneration policy approved by the shareholders at the Annual General Meeting, provided that the information included is clear, specific and precise.

The specific decisions for the current year should be described, both in relation to the remuneration of the directors in their capacity as such and for the discharge of executive functions by the Board in accordance with the provisions of the contracts signed with the executive directors and with the remuneration policy approved by the shareholders at the Annual General Meeting.

In any case, the following matters must be reported, at minimum:

- a) Description of the company's procedures and bodies involved in determining, approving and applying the remuneration policy and the conditions thereof.
- b) Indicate and, where applicable, explain whether any comparable companies were taken into account to establish the company's remuneration policy.
- c) Information on whether any external adviser has participated and, if so, their identity.
- d) Procedures considered in the director remuneration policy in force to apply temporary exceptions to the policy, conditions in which these exceptions can be applied and components that can be subject to exemption according to the policy.
- * CAF's remuneration policy for 2022 was approved by the Annual General Meeting held on 13 June 2020, following a proposal by the Board of Directors dated 6 May 2020 which, in turn, formulated the aforementioned proposal in light of the report and proposal issued by the Nomination and Remuneration Committee on that same date. It should be noted that the remuneration policy approved by the Annual General Meeting did not include any substantial changes in relation to the policy that had been applied by CAF in previous years. Furthermore, as approved by the General Shareholders' Meeting, the remuneration policy is applicable for the three years following its approval, i.e. in 2021, 2022 and 2023, notwithstanding any amendments, adaptations or updates that, as appropriate, may be approved at any time by CAF's General Shareholders' Meeting and, as indicated in section A.2, must be adopted during the current year to adapt the current remuneration policy to the new wording of the Article 529(u) of the Capital Companies Law.
- * CAF's remuneration policy is based on the following principles and foundations:
- 1. General criteria
- in general, the aim is to meet market criteria, taking as a basis the remuneration established for directors of listed companies of a similar size or activity to those of CAF, in accordance with the public information furnished by those companies, as well as compliance with the principles of moderation and prudence;
- the remuneration system is based on the fundamental principle of attracting and retaining the best professionals, rewarding them according to their level of responsibility and professional career, based on internal fairness and external competitiveness:
- CAF also sees the remuneration system for its directors and executives as a fundamental factor in the creation of long-term value for the Company, particularly in order to ensure that the performance of the Company's results tallies with an appropriate distribution of profits to shareholders, in their interests; and
- in addition, CAF's remuneration system is adapted at all times to the applicable legislation and seeks to incorporate the standards and principles of the national and international best practices generally accepted in matters of remuneration and good corporate governance at any given time, such as the provisions of the Code of Good Governance for Listed Companies approved by the Spanish National Securities Market Commission (CNMV) in 2015, which was most recently revised in June 2020.
- 2. External directors
- in the case of non-executive directors, the remuneration must be sufficient to compensate for their dedication, qualifications and responsibility;



- the remuneration policy seeks to encourage the motivation and retention of the most suitable professionals.
- 3. Executive directors

their independence of judgement; and

Specifically with regard to executive directors, the remuneration policy for the performance of their executive functions, other than supervision and collective decision-making, is based on the following premises:

- in the particular case of directors who are neither executive nor proprietary directors, this remuneration shall be set at a level that in no case compromises

- to offer them remuneration that makes it possible to attract, retain and motivate the most suitable professionals in order to enable the Company to meet its strategic objectives within the increasingly competitive and internationalised framework in which it carries on its activities; and
- to have a competitive overall remuneration level in relation to comparable entities in the industry.

In this respect, the remuneration policy approved by the Annual General Meeting foresees the inclusion of variable remuneration items linked to the achievement of specific economic, financial and industrial objectives defined in the Strategic Plan, which are quantifiable and aligned with the Company's corporate interests and strategic objectives. Also, non-financial parameters should be set to promote sustainability and the creation of long-term value for the Company.

The Board of Directors, at the proposal of the Nomination and Remuneration Committee, is responsible for determining the amount of variable remuneration, the parameters on which it is based, its weighting and the objectives at the beginning of each year, as well as assessing compliance with them once the year has ended.

* The remuneration items foreseen for 2022 resulting from application of the aforementioned general principles are aligned, in general terms, with those of other listed companies, using comparison criteria relating to activities, size and market caps similar to those of CAF, as published in the Annual Report on Remuneration of Directors of Listed Companies for 2020, which is the most recent such report published by the CNMV.

CAF has considered it advisable to approve a remuneration policy that takes into account the remuneration applied by comparable companies, using them as a reference when setting directors' remuneration, and at the same time taking into consideration the Company's commitment to its stakeholders.

* The Board determines the various items of the Directors' remuneration package on the basis of the proposal made in each case by the Nomination and Remuneration Committee, in accordance with the responsibility assumed by each director and the functions they discharge.

Continued in section D.

A.1.2 Relative importance of the variable remuneration items with respect to fixed items (remuneration mix) and the criteria and objectives considered in order to determine them and ensure an adequate balance between the fixed and variable remuneration components. Specifically, indicate the actions taken by the company in relation to the remuneration system to reduce exposure to excessive risks and to adjust it to the company's long-term objectives, values and interests, which will include, where appropriate, a reference to: measures envisaged to ensure that the remuneration policy takes account of the long-term performance of the company, measures adopted in relation to those categories of personnel whose professional activities have a material impact on the entity's risk profile and measures envisaged to avoid conflicts of interest.

Also, indicate whether the company has established a vesting period for certain variable remuneration items, cash, shares or other financial instruments, or a period of deferral for the payment of amounts or the delivery of accrued and vested financial instruments, or whether agreement has been reached regarding any clauses to reduce non-vested remuneration or which oblige the director to return remuneration received, whenever such remuneration was based on information manifestly proved to be inaccurate after it was initially paid.

For the definition of the items and amounts that make up the remuneration system, CAF takes into account at all times the long-term interests of the Company and, in particular, guarantees a correspondence with the evolution of the Company's results and an adequate distribution of profits to shareholders.



In the case of non-executive directors, remuneration shall be set at a level that in no event would compromise their independence of judgement, as has been habitual practice in previous years.

As regards executive directors, in 2022, it is expected that variable components linked to performance criteria will continue to be included in the remuneration package, as indicated below, with a view to aligning their interests with those of the Company, as was the case in previous years.

These parameters shall be predetermined and defined in the Strategic Plan, and their level of achievement shall be checked by the Board of Directors once the definitive figures obtained at year-end are known. Also, it will be ensured that the amount of such variable remuneration is adequately balanced with the fixed components, in such a way that it offers an appropriate incentive without distorting its complementary nature with respect to the fixed amounts.

The parameters chosen to assess the degree of compliance with the performance objectives and to determine the variable remuneration of the executive directors should be of an economic and financial nature (such as procurement, working capital, EBITDA or sales) and of a non-financial nature (such as customer satisfaction or ESG indicators that foster sustainability).

In any case, the intention is for the chosen parameters to facilitate not only obtaining the short-term results, but also the long-term objectives, values and interests of the Group, either in line with the current accrual term for remuneration variable or because the achievement of these objectives, even when measured annually, have a medium and long-term impact on the Group's sustainability.

Payment of the variable items is expected to be deferred until it has been verified that the performance-related parameters have been fulfilled, in order to allow the Board of Directors to adequately measure the degree of achievement of the objectives, and the Company can claim the refund of any variable remuneration that may have been paid on the basis of inaccurate information.

It is also expected that part of the payment of the variable components will be deferred for a sufficient period following the end of the accrual period, which entails their total or partial loss in the event that, before the time of payment, an event occurs that makes doing so advisable.

As a result of all the foregoing, the Company considers that exposure to excessive risks is reduced and that the remuneration mix represents a balance between fixed and variable items and meets the Company's long-term objectives, values and interests.

A.1.3 Amount and nature of the fixed components that are due to be accrued during the year by the directors in their capacity as such.

It is expected that, during 2022, the components of the directors' remuneration for their performance of the corresponding duties will include fixed remuneration for sitting on the Board, remuneration for serving on Committees, and fees for attending Board meetings and, where appropriate, these may include, pursuant to the provisions of section 3.1.4 of the remuneration policy, an additional fixed allocation for directors who perform other functions or responsibilities.

At the date of preparation of this report, an estimate of the total amount of the fixed items in 2022 was not available.

No other benefits, such as advances or credits, are foreseen.

A.1.4 Amount and nature of fixed components that are due to be accrued during the year for the performance of senior management functions of executive directors.

At the date of this report, the Company has two executive directors: the CEO and the secretary of the Board of Directors. Both directors, in addition to the remuneration earned in their capacity as such, receive remuneration in the form of wages and life insurance policies.

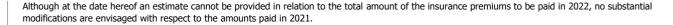
There are no other benefits, such as advances or loans.

At the date of preparation of this report, an estimate of the total amount of the fixed items in 2022 for the performance of senior executive functions of the executive directors was not available.

A.1.5 Amount and nature of any component of remuneration in kind that will accrue during the year, including, but not limited to, insurance premiums paid in favour of the director.

The Company has not agreed any remuneration in kind with its directors, except as indicated with respect to life insurance for the executive directors.





A.1.6 Amount and nature of the variable items, differentiating between short-term and long-term. Financial and non-financial parameters, with the latter including social, environmental and climate change parameters, selected to determine the variable remuneration in the current year; an explanation of to what extent such parameters relate to performance, both of the director and of the entity, and to the related risk profile; and the methodology and timeframe required, as well as the techniques envisaged, to be able to determine at year-end the effective degree of achievement of the parameters used in designing the variable remuneration, explaining the criteria and factors applied in terms of the time required and the methods used to check whether the performance or any other type of conditions to which the accrual and vesting of each variable remuneration item were linked have been met.

Indicate the monetary range of the various variable items based on the level of achievement of the established objectives and parameters, and whether there is any maximum monetary amount in absolute terms.

For the definition of the items and amounts that make up the remuneration system, CAF takes into account at all times the long-term interests of the Company and, in particular, guarantees a correspondence with the evolution of the Company's results and an adequate distribution of profits to shareholders.

As regards executive directors, it is expected that in 2020 variable components linked to performance criteria will be included in the remuneration package, with a view to aligning their interests with those of the Company, as was the case in previous years.

In this connection, these variable items are expected to be similar to those already included in previous years, both with respect to the benchmark parameters and their performance-related nature and the way in which these are verified, and to the possibility that the Company might claim the refund of any variable remuneration that may have been paid on the basis of inaccurate information. The performance parameters shall be predetermined and defined in the Strategic Plan, and their level of achievement shall be checked by the Board of Directors once the definitive figures obtained at year-end are known, after the financial statements have been formally prepared.

The intention is for the chosen parameters to facilitate not only obtaining the short-term results, but also the long-term objectives, values and interests of the Group, either in line with the current accrual term for remuneration variable or because the achievement of these objectives, even when measured annually, have a medium and long-term impact on the Group's sustainability.

Also, when setting the variable remuneration of the executive directors, it will be ensured that the variable component does not compromise the pursuit of the Group's best interests, and payment of this remuneration will be deferred until it has been verified that the performance-related parameters have effectively been complied with. Furthermore, it is also expected that part of the payment of the variable components will be deferred for a sufficient period following the end of the accrual period, which entails their total or partial loss in the event that, before the time of payment, an event occurs that makes doing so advisable.

As a result of all the foregoing, the Company considers that exposure to excessive risks is reduced and that the remuneration system meets the Company's long-term objectives, values and interests.

A.1.7 Main characteristics of the long-term savings schemes. Among other information, the contingencies covered by the scheme will be indicated, as well as whether it involves defined contributions or benefits, the annual contribution that must be made to the defined contribution schemes, the benefits to which the beneficiaries are entitled in the case of defined benefit systems, the vesting conditions of the economic rights of the directors and its compatibility with any type of payment or indemnity for early termination or dismissal, or resulting from termination of the contractual relationship between the company and the director under the envisaged terms and conditions.

It should be indicated whether the accrual or vesting of any of the long-term savings plans is linked to the achievement of certain objectives or parameters related to the short-term and long-term performance of the director in question.

The Company is due to launch a new long-term savings system applicable to executive directors as part of the defined contribution system, which is compatible with other types of compensation. The annual contributions will be fixed by the Board of Directors at the proposal of the Appointments and Remuneration Committee for each year.



reasons not attributable to them.

ANNUAL REPORT ON REMUNERATION OF DIRECTORS OF LISTED COMPANIES



At present, the allocation amount to the aforementioned long-term savings system for each of the executive directors during 2022 is not available.

A.1.8 Any other type of payment or indemnity for early termination or dismissal, or arising from termination of the contract between the company and the director under the terms and conditions envisaged, whether the relationship is terminated by the company or the director, and any type of agreements entered into, such as exclusivity, post-contractual non-compete and minimum-stay or loyalty agreements, that grant the director the right to receive any remuneration.

There are no termination benefits agreed upon or paid by the Company in the event of termination of the functions as director, except as indicated in the following section in relation to the CEO.

A.1.9 Indicate the conditions that must be respected in the contracts of those exercising senior management functions as executive directors. Among other matters, information will be provided on the duration, the limits on the amounts of termination benefits, the minimum-stay clauses, the notice periods, as well as payment in lieu of the aforementioned notice period, and any other clauses relating to hiring bonuses, as well as indemnities or golden parachute clauses for early termination or termination of the contractual relationship between the company and the executive director. Include, among others, non-compete, exclusivity, minimum-stay or loyalty and post-contractual non-compete clauses or agreements, unless they have been explained in the preceding section.

Pursuant to the system set out in Article 249 of the Capital Companies Law in relation to directors who perform executive functions following the delegation of powers by the Board or by any other nature, the Company entered into a commercial contract with the current CEO, who was appointed on 29 April 2021, effective 1 September 2021, for an indefinite duration and subject to the content indicated in said article.

This contract establishes compensation equivalent to two years of their fixed remuneration in the event of the termination of the CEO's contract (i) at the discretion of the Company and without any cause attributable to the director, or (ii) at the discretion of the CEO, if the decision was motivated by a serious, malicious breach on the part of the Company of the obligations assumed under the contract or in the event that there is a significant loss or amendment of their functions, powers or conditions without any cause attributable to the CEO.

Also, the contract expressly provides for non-compete and exclusivity obligations for the CEO for concurrent periods of two years following his removal from office.

The Company has another executive director (the secretary of the Board) without delegation of authority, whose relationship with the Company is by virtue of an employment contract and with whom no clauses or agreements of any type other than those provided under the standard employment regime have been established.

A.1.10 The nature and estimated amount of any other supplementary remuneration earned by the directors in the current year as consideration for services rendered other than those inherent to their position.

No supplementary remuneration is expected to be accrued to directors as consideration for services rendered other than those inherent to their position.

A.1.11 Other remuneration items such as any arising from the company granting advances, loans, guarantees and other remuneration to the directors.

The directors are not expected to receive any remuneration in the form of advances, loans or guarantees.



A.1.12 The nature and estimated amount of any other envisaged supplementary remuneration not included in the items above, whether settled by the entity or another group entity, that will be earned by the directors in the current year.

No additional items of remuneration are expected to exist in the current year.

- A.2. Explain any significant change in the remuneration policy in force in the year arising from:
 - a) A new policy or a modification to the policy already approved by the General Meeting.
 - b) Significant changes in the specific decisions established by the Board for the current year to which the remuneration policy in force refers, with respect to those applied in the previous year.
 - c) Proposals that the Board of Directors may have agreed to present to the Annual General Meeting, to which this annual report will be submitted and which are proposed to be applied in the current year.

Although the remuneration policy in force for CAF directors is applicable to 2021, 2022 and 2023, section 1 of the First Transitory Provision of Law 5/2021, of 12 April, amending the text of the Capital Companies Act, requires listed companies to adapt their remuneration policy to the new wording of article 529 novodecies of the Capital Companies Act and submit it for approval at the first General Shareholders' Meeting held following the entry into force of the amendment.

Therefore, when calling the first CAF General Shareholders' Meeting in 2022, the Board of Directors will propose the amendment of the remuneration policy for CAF directors to adapt it to the current wording of Article 529 novodecies of the Capital Companies Act.

At the time of preparing this report, the Board of Directors had not yet agreed to propose the approval of the amendment of the remuneration policy to the General Shareholders' Meeting; this amendment is expected to be submitted for approval at the Company's Ordinary General Shareholders' Meeting.

A.3. Identify the direct link to the document that contains the company's current remuneration policy, which should be available on the company's website.

https://www.caf.net/upload/accionista/directors-remunerations-policy-20200613.pdf

A.4. Taking into consideration the information provided in section B.4, explain the manner in which the shareholders' votes were taken into account at the General Meeting at which the annual remuneration report for the previous year was submitted for an advisory vote.

As the Annual Remuneration Report for 2020 was approved with an ample majority, the Company considered it appropriate to continue providing the same level of detail of information reflected therein.

B. GLOBAL SUMMARY OF HOW THE REMUNERATION POLICY WAS APPLIED IN THE LAST FINANCIAL YEAR

B.1.1 Explain the process by which the remuneration policy was applied and the individual remuneration reflected in Section C of this report determined. This information will include the role of the remuneration committee, the decisions made by the Board of Directors and, where appropriate, the identity and role of the external advisers whose services have been used in the process of applying the remuneration policy in the last financial year.

The Board determines the various items of the Directors' remuneration package on the basis of the proposal made in each case by the Nomination and Remuneration Committee, in accordance with the responsibility assumed by each director and the functions they discharge.

The Board's remuneration package for 2021 was determined in the following manner:

- (i) In the first quarter of 2021, the Appointments and Remuneration Committee agreed to propose to the Board of Directors:
- (a) the approval of the parameters for structuring the variable remuneration of executive directors, in line with those already approved by the Board of Directors in previous years, as well as the maximum amount thereof;
- (b) the restoration of director remuneration for their performance of the corresponding functions to the levels seen in 2019, which had been reduced by 5% in 2020 as a result of the COVID pandemic; and





- (c) a 5% increase in the CEO's salary, bringing it to 510,000 euros per year.
- (ii) The Board of Directors then unanimously agreed to the proposal made by the Nomination and Remuneration Committee as described above.
- (iii) During the second half of 2021, the Nomination and Remuneration Committee proposed making a contribution to the long-term savings system pertaining to Mr Andrés Arizkorreta García, for the amount of 1,300,000 euros, approved by the Board of Directors in the same terms set forth.
- (iv) On 29 July 2021 and before the appointment of Mr Javier Martínez Ojinaga as CEO took force, the Nomination and Remuneration Committee agreed to propose the proposed remuneration and other contractual conditions of the new CEO to the Board of Directors, under terms very similar to those of the departing CEO, Mr Andrés Arizkorreta. On the same date, the Board of Directors approved the proposal made by the Nomination and Remuneration Committee in the same terms set forth.
- (v) On 11 November 2021, the Nomination and Remuneration Committee proposed making a contribution of 200,000 euros in 2021 to the long-term savings system pertaining to the new CEO, Mr Javier Martínez Ojinaga. On the same date, the Board of Directors approved the proposal made by the Nomination and Remuneration Committee in the same terms set forth.
- (vi) On 25 February 2022, the Board of Directors approved the final remuneration of the Executive Directors corresponding to 2021, having assessed the degree of compliance with the parameters proposed by the Nomination and Remuneration Committee and approved by the Board.
- B.1.2 Explain any deviation in the procedure established for applying the remuneration policy during the year.

There have been no deviations from the procedure established for applying the remuneration policy during the year.

B.1.3 Indicate whether any temporary exception to the remuneration policy has been applied and, in such cases, explain the exceptional circumstances resulting in the application of these exceptions, the specific components of the remuneration policy affected and the reasons that the company believes that these exceptions have been necessary to serve the long-term interests and sustainability of the company as a whole or to ensure its feasibility. Also quantify the impact of applying these exemptions on the remuneration of each director during the year.

No temporary exceptions to the remuneration policy have been applied during 2021.

B.2. Explain the different actions taken by the company with respect to the remuneration scheme and how they have contributed to reducing exposure to excessive risks and adjusting it to the company's long-term objectives, values or interests, including a reference to: measures in place to guarantee that the remuneration accrued takes account of the long-term results of the company and



achieves an appropriate balance between the fixed and variable components of the remuneration; the measures adopted with respect to categories of personnel whose professional activities have a material effect on the entity's risk profile and what measures have been taken to avoid conflicts of interest, if any.

CAF's remuneration policy is primarily focused on market criteria and compliance with the principles of moderation and prudence.

For the definition of the items and amounts that make up the remuneration system, CAF takes into account at all times the long-term interests of the Company and, in particular, quarantees a correspondence with the evolution of the Company's results and an adequate distribution of profits to shareholders.

As an example of this, in 2021 the directors did not receive any advances, guarantees or loans; nor did they receive any additional remuneration for belonging to the Boards of Directors or senior management of other Group companies.

Also, in order to align the interests of the executive directors with those of the Company, variable items linked to professional performance were included in their remuneration in 2021, as described in greater detail in Section B.7 below.

To ensure that the remuneration takes account of the Company's long-term performance, it was decided that the variable remuneration should be linked to parameters associated with the achievement of specific economic/financial and industrial objectives defined in the Strategic Plan, which are quantifiable and aligned with the Company's corporate interests and strategic objectives in different areas (procurement, sales, EBT), and to adequate operational management (level of working capital), as well as to a non-financial parameter (customer satisfaction) capable of creating long-term value.

The remuneration of directors who are neither executive nor proprietary directors is set at a level that in no case compromises their independence of judgement.

In view of the above, following an analysis of the publicly available information on the remuneration earned by the directors of companies comparable to CAF, it can be seen that the amounts received by the directors of CAF, generally speaking, stand at reasonable levels in relation to these companies.

As a result of all the foregoing, the Company considers that exposure to excessive risks is reduced and that the remuneration system in place meets the Company's long-term objectives, values and interests.

B.3. Explain how the remuneration accrued and consolidated in the year complies with the provisions of the current remuneration policy and, in particular, how it contributes to the sustainable and long-term performance of the company.

Also report on the relationship between the remuneration obtained by directors and the company's short- and long-term earnings or other performance measures, explaining, where appropriate, how variations in the company's performance may have influenced the variation in directors' remuneration, including remuneration earned and subject to deferred payment, and how it contributes to the company's short- and long-term performance.

The remuneration earned in the year complies fully with the provisions of the director remuneration policy approved by the shareholders at CAF's Annual General Meeting held on 13 June 2020, as explained below:

- (i) The remuneration earned by external directors consisted solely of fixed remuneration for being a Board member, fees for attending Board meetings and remuneration for Committee membership, and it remained within the maximum amount established in Section 3.1 of CAF's remuneration policy.
- (ii) The fixed remuneration of executive directors included the items indicated in Section 3.2 of CAF's remuneration policy, and the quantitative limits established therein were not exceeded.
- (iii) The variable remuneration of executive directors was linked to the achievement of specific economic, financial and industrial objectives defined in the Strategic Plan, as provided for in section 3.2.1. of CAF's remuneration policy.

As regards the relationship between the directors' remuneration and the Company's performance, the inclusion of variable items in the remuneration of executive directors enabled such remuneration to be linked to performance criteria.

Although variable remuneration has an accrual period of one year, it is deemed to contribute to the achievement of the Company's short- and long-term performance, and the short- and long-term sustainable performance of the Company, to the extent that the achievement of the objectives on which it is based affects the Group's performance at both short (level of working capital or sales) and long term (procurement and customer satisfaction).

Indeed, given the nature of CAF's business, a contract being awarded is the result of a tender process that, for the most part, lasts more than one year. This means that, despite the fact that the measurement of the objectives and the accrual of the variable remuneration related to the volume of contracts are components that are verified annually, achieving the objective is the result of dedicating resources and efforts during a considerably longer period of time.

Furthermore, most contracts signed by CAF tend to last more than three years, in the case of manufacturing and supply contracts, or even 15 years, in the case of maintenance contracts. This means that achieving the procurement volume target for a given year necessarily contributes to the medium and long-term sustainability of the Group, regardless of whether the target is measured on an annual basis, as signing a new contract involves a minimum two-year workload for the factories, thus generating positive effects for the Group in the future.

The case is similar when it comes to the level of customer satisfaction. This parameter is assessed by conducting surveys amongst Group customers. Given the long duration of CAF contracts, the assessment of customer satisfaction necessarily refers to the customer's continued relationship with CAF for a period of much more than one year. Therefore, although the objective is measured once per year, its achievement is the result of efforts extending over several years.



Furthermore, it should be noted that high customer satisfaction may result in contracts being extended (involving the manufacture and supply of additional train units) or a greater probability of being successful in future tender processes organised by the customer. All this means that the achievement of the objective set in relation to the level of customer satisfaction contributes significantly to improving the future prospects of the Group and, therefore, its sustainability in the medium and long term.

B.4. Report on the outcome of the advisory vote of the general meeting on the annual report on remuneration for the previous year, indicating the number of abstentions and "no" votes cast, blank votes and "yes" votes cast:

	Number	% of total
Votes cast	26,799,675	78.18
	Number	% of votes cast
"No" votes	6,032,433	22.51
"Yes" votes	18,940,513	70.67
Blank votes		0.00
Abstentions	1,826,729	6.82

B.5. Explain how the fixed items earned and vested in the year by the directors in their capacity as such were determined, their relative proportion for each director and how they have changed with respect to the previous year.

The remuneration of the directors in their capacity as such comprise three items, namely: fixed remuneration for belonging to the Board of Directors, fees for attending the meetings of the Board of Directors and additional fixed remuneration for Committee membership.

Fixed components represent 100% of the remuneration for all directors in their capacity as such.

As indicated in section B.1, the Nomination and Remuneration Committee proposed the restoration of director remuneration to the Board of Directors in 2021 in their capacity as such to the levels seen in 2019, having reduced this sum in 2020 by 5% as a result of the COVID pandemic.



B.6. Explain how the salaries earned and vested in the last financial year by each of the executive directors for the performance of their management duties were determined and how they have changed with respect to the previous year.

During 2021, the Company has had two different CEOs: Mr Andrés Arizkorreta García, who held the position until 31 August 2021, and Mr Javier Martínez Ojinaga, who has held said position since 1 September 2021. Furthermore, the Company has an additional executive director.

All executive directors received fixed remuneration in 2021 in the form of salaries, life insurance and attendance fees. The CEOs have also benefitted from a long-term savings scheme, as detailed in Section B.9.

There are no other benefits, such as advances or loans.

As indicated in the Directors' Remuneration Report for 2020, the Company had an indefinite-term employment contract with the CEO, Mr Andrés Arizkorreta García, approved by the Board of Directors.

Furthermore, as indicated in Section A.1.9, the Company has signed a contract for an indefinite term with Mr Javier Martínez Ojinaga, as approved by the Board of Directors.

The other executive director, who has not been delegated powers by the Board, has an ordinary employment contract. The salaries of these executive directors are included in their respective contracts.

In 2021, the CEO's salary was increased to a total of 510 thousand euros per year, to be distributed between Mr Andrés Arizkorreta García and Mr Javier Martínez Ojinaga proportionate to the number of days during which each of them held this position during 2021.

B.7. Explain the nature and main features of the variable items of the remuneration systems earned and vested in the last financial year.

In particular:

- a) Identify each of the remuneration plans determining the variable remuneration earned by each of the directors in the last financial year, including information on the scope of the plan, its approval date, implementation date, vesting conditions, if any, accrual periods and periods of validity, criteria used to assess performance and how this has affected the establishment of the variable amount earned, as well as the measurement criteria used and the time required in order to be in a position to adequately measure all the stipulated conditions and criteria. Provide a detailed description of the criteria and factors applied with respect to the time required and the methods for verifying effective compliance with the performance-related conditions or conditions of any other kind to which the earning and vesting of each variable remuneration item was linked.
- b) In the case of stock option plans and other financial instruments, the general features of each plan will include information on the conditions both for acquiring unconditional ownership (vesting) thereof, and for being able to exercise those options or financial instruments, including the price and period for the exercise thereof.
- c) Each of the directors, and their category (executive directors, non-executive proprietary directors, non-executive independent directors or other non-executive directors), who are beneficiaries of remuneration systems or plans that include variable remuneration.



d) Where applicable, information shall be provided on the accrual periods or the periods of deferral of payment applied and/or the periods of retention/non-disposal of shares or other financial instruments, if any.

Explain the short-term variable items of the remuneration systems:

At its meeting held on 25 October 2017, the Board of Directors approved the inclusion of variable items in the remuneration of executive directors for 2018 onwards.

The specific parameters to which the variable remuneration for 2021 should be linked were established on the basis of a proposal made by the Nomination and Remuneration Committee and subsequently approved by the Board. The following parameters were defined, with a different weighting for each CEO in the total variable remuneration: procurement volume, volume of sales, pre-tax profit, level of working capital and degree of customer satisfaction, in all cases across the consolidated Group.

Procurement volume, sales volume, earnings before tax (EBT) and working capital level are linked to the achievement of specific economic, financial and industrial objectives established in the Strategic Plan. The last of these parameters, customer satisfaction, is a non-financial criterion that promotes the creation of long-term value for the Company and is also defined as an objective in the Strategic Plan.

A series of objectives were established for each parameter which, if achieved, enabled 100% of the variable remuneration to be obtained, up to a maximum limit. Minimum objectives were also established, which enabled 50% of the variable remuneration to be obtained. Failure to achieve those objectives meant that the variable remuneration associated with the parameter concerned was not earned. In the event that the minimum objectives were achieved but not the fixed objectives, variable remuneration of between 50% and 100% would be earned on a straight-line basis depending on the degree of achievement of the objectives.

"Procurement" and "EBT" were categorised as key parameters and, therefore, the performance of the minimum objectives associated therewith was an indispensable requirement for the accrual of any variable remuneration in relation to the remaining parameters.

In line with this scheme, the Nomination and Remuneration Committee proposed establishing a maximum limit for variable remuneration to be received by the CEO and the Secretary to the Board of Directors of 140 thousand euros for the CEO and 75 thousand euros for the Secretary. These maximum limits were approved by the Board. Given that there have been two CEOs during the year, the maximum amount to be received by each one will be calculated by dividing the amount finally accrued as variable remuneration for the CEO between the number of days each of them held said position.

The degree of achievement of the objectives is measured on the basis of the financial statements and directors' report as at 31 December 2021, once authorised for issue by the Board of Directors in the first quarter of 2022 (with respect to the "procurement", "sales", "EBT" and "working capital" parameters), and on the basis of customer surveys (with respect to the "customer satisfaction" parameter). The variable remuneration has an annual accrual period, based on the calendar year. However, as explained in greater detail in section B.3, the achievement of the objective for several parameters ("procurement" and "customer satisfaction") can be attributed to the dedication of resources and efforts during a much longer period of time.

Payment of any variable remuneration earned would be deferred to provide the Board of Directors with sufficient time to verify the degree of achievement of the objectives. It was also envisaged that, in the event of any error in the calculation of the variable remuneration or in the measurement of the degree of achievement of the objectives, the executive directors would be required to reimburse any excess that they had received.

The degree of achievement of the various parameters was assessed by the Board of Directors, at the proposal of the Nomination and Remuneration Committee, at its meeting held on 25 February 2022, the date on which the Board authorised the financial statements and directors' report for 2021 for issue, and the degree of achievement of the economic, financial parameters was effectively verified. After this assessment, 100% compliance with all parameters was confirmed, meaning that 100% of the maximum variable remuneration was accrued and consolidated. Subsequently, the Board has calculated the amounts to be received by the executive directors in the form of variable remuneration for 2021, as detailed in section C.1, having also confirmed that no events had occurred that would make the reduction of said remuneration advisable.

Explain the long-term variable items of the remuneration systems:

The variable remuneration of the executive directors does not include items with an accrual period exceeding one year.

B.8. Indicate whether certain variable items earned were reduced or claimed back where, in the first case, the payment of unvested amounts was deferred, or, in the second case, the items had vested and been paid on the basis of information subsequently demonstrated



to be clearly inaccurate. Describe the amounts that were reduced or reimbursed under reduction (malus) or reimbursement (clawback) clauses, why they were enforced and the years to which they relate.

To date, no variable component has been paid out nor has any variable component accrued and consolidated during 2021 been reduced or claimed back.

However, as approved by the Board of Directors at its meeting held on 25 February 2022, it has been confirmed that no event has made it advisable to reduce the amount accrued as variable remuneration, although the Company may request the reimbursement of variable remuneration paid out to executive directors in the event that the degree of achievement of the objectives had been calculated using data that is later demonstrated to be inaccurate.

B.9. Explain the main features of long-term savings schemes, the equivalent annual amount or cost of which is shown in the tables in Section C, including retirement and any other survivor's benefits, partially or totally financed by the company, whether internally or externally, indicating the type of plan, whether it is a defined-contribution or a defined-benefit plan, the conditions that it covers, the conditions for vesting the economic rights in favour of the directors and its compatibility with any type of compensation for early termination or termination of the contractual relationship between the company and the director.

In 2021, the Company took out long-term collective savings insurance for Mr Andrés Arizkorreta García, of which the Company itself was the policyholder and beneficiary. This was a collective long-term savings insurance policy, compatible with other types of compensations, in which the payment of annual premiums guaranteed a benefit in the event that the corresponding maturity date was reached in the beneficiary's lifetime (8 September 2021). Otherwise, there was no vesting of rights until that date.

A contribution of 1,300 thousand euros was made in this connection in 2021, pursuant to the parameters established by the Company and the agreement reached with Mr Andrés Arizkorreta García.

Given that, at 8 September 2021, Mr Andrés Arizkorreta García met the conditions indicated in the plan, on that date, the rights under the long-term savings system were consolidated, amounting to a total of 5,130 thousand euros.

Furthermore, in 2021, an allocation of 200 thousand euros was approved for the new long-term savings system of Mr Javier Martínez Ojinaga, pursuant to the provisions of his contract as CEO. This new plan is a defined contribution system and is compatible with other types of compensation. The annual contributions are fixed by the Board of Directors at the proposal of the Nomination and Remuneration Committee in relation to each financial year, with the beneficiary having the right to the accumulated fund in the event that the contingencies covered by the plan occur or in the event that the beneficiary's contract is terminated for reasons not attributable to him.

B.10. Explain any termination benefits or other payments arising from early retirement, whether prompted by the company or the director, or from termination of contract, in the terms provided therein, earned and/or received by the directors in the last financial year.

No directors earned or received any termination benefits or payment arising from early retirement or termination of contract in 2021.

B.11. Indicate whether there have been any significant amendments to the contracts of executive directors exercising senior management functions. Also, describe the main terms and conditions of the new contracts entered into with executive directors in the year, except as described in Section A.1.

During 2021, the CEO's salary was increased compared to 2020, coming to a total of 510 thousand euros per year.

Furthermore, on 29 July 2021, a contract was entered into with Mr Javier Martínez Ojinaga, who assumed the position of CEO at the Company, replacing Mr Andrés Arizkorreta García starting from 1 September 2021. The main terms are described in sections A.1.8 and A.1.9. Therefore, each of them has received a proportional amount of the salary of 510 thousand euros indicated above weighted by the number of days during which each of them held this position during 2021.

Furthermore, the variable remuneration described in section B.7 was accrued in their favour.



Finally, contributions have been made to the long-term savings systems of the CEOs, as indicated in section B.9.

ANNUAL REPORT ON REMUNERATION OF DIRECTORS OF LISTED COMPANIES

B.12. Explain any supplementary remuneration accrued to directors as consideration for services rendered other than those inherent to their position.

No supplementary remuneration has accrued to directors as consideration for services rendered other than those inherent to their position.

B.13. Explain any remuneration arising from the grant of advances, loans and guarantees, with an indication of the interest rates, main conditions and amounts repaid, as well as any obligations assumed on their behalf by way of guarantees.

The directors have not received any remuneration in the form of advances, loans or guarantees.

B.14. Detail the remuneration in kind accrued by the directors in the year and provide a brief description of the nature of the various

The Company has not agreed any remuneration in kind with its directors, except as indicated with respect to life insurance for executive directors.

B.15. Explain the remuneration accrued by directors by virtue of payments made by the listed company to a third party in which the director provides services, when such payments are intended to remunerate the director's services in the company.

No remuneration has been accrued by any directors by virtue of the payments made by the Company to a third entity at which the director provides services.

B.16. Explain and provide details of the amounts accrued during the year in relation to any kind of compensation other than those listed above, of whatever nature and provenance within the group, including all provisions, regardless of their form, especially when it may be a related-party transaction or when its issuance would detract from a true and fair view of the total remuneration accrued by the director, providing an explanation of the amount awarded or pending payment, the nature of the consideration received and the reasons for them not being considered as director remuneration, where appropriate, for their performance of said role or as a consideration for their performance of their executive functions and whether it has been considered appropriate or not to include the amounts accrued in the "other items" heading in section C.

There are no additional remuneration items.



C. ITEMISED INDIVIDUAL REMUNERATION ACCRUED BY EACH DIRECTOR

Name	Туре	2021 accrual period
MR ANDRÉS ARIZKORRETA GARCÍA	Chairman Other External	From 01/01/2021 to 31/12/2021
MR JAVIER MARTÍNEZ OJINAGA	Executive director	From 01/01/2021 to 31/12/2021
MR MANUEL DOMÍNGUEZ DE LA MAZA	Proprietary director	From 01/01/2021 to 31/12/2021
MR JUAN JOSÉ ARRIETA SUDUPE	Other external director	From 01/01/2021 to 31/12/2021
MR LUIS MIGUEL ARCONADA ECHARRI	Other external director	From 01/01/2021 to 31/12/2021
MS IDOIA ZENARRUTZABEITIA BELDARRAIN	Proprietary director	From 01/01/2021 to 31/12/2021
MS MARTA BAZTARRICA LIZARBE	Executive director	From 01/01/2021 to 31/12/2021
MS CARMEN ALLO PÉREZ	Independent director	From 01/01/2021 to 31/12/2021
MR JULIÁN GRACIA PALACÍN	Independent director	From 01/01/2021 to 31/12/2021
MS ANE AGIRRE ROMARATE	Independent director	From 01/01/2021 to 31/12/2021
MR IGNACIO CAMARERO GARCÍA	Independent director	From 01/01/2021 to 31/12/2021



- C.1. Complete the following tables regarding the individual remuneration of each of the director (including remuneration received for performing executive duties) accrued in the year.
 - a) Remuneration from the reporting company:
 - i) Remuneration accruing in cash (in thousands of euros)

Name	Fixed remuneration		Remuneration for belonging to Board committees		Short-term variable remuneratio n	Long-term variable remuneratio n	Termination benefits	Other items	Total 2021	Total 2020
MR ANDRÉS ARIZKORRETA GARCÍA	60	40		340	93				533	556
MR JAVIER MARTÍNEZ OJINAGA	60	40	6	170	47				323	109
MR MANUEL DOMÍNGUEZ DE LA MAZA	60	40							100	48
MR JUAN JOSÉ ARRIETA SUDUPE	60	40	15						115	116
MR LUIS MIGUEL ARCONADA ECHARRI	60	40	15						115	109
MS IDOIA ZENARRUTZABEITIA BELDARRAIN	60	35							95	48
MS MARTA BAZTARRICA LIZARBE	60	40		165	75				340	251
MS CARMEN ALLO PÉREZ	60	40	15						115	109
MR JULIÁN GRACIA PALACÍN	60	40	15						115	102
MS ANE AGIRRE ROMARATE	60	40	15						115	104
MR IGNACIO CAMARERO GARCÍA	60	40	9						109	95

Observations



ii) Table of changes in share-based remuneration schemes and gross profit from vested shares or financial instruments.

	Financial instruments beginning of 2021			Financial instruments granted in 2021		Financial instruments vested in the year				Matured instruments not exercised	Financial instr end of 2021	ruments at the
Name	Name of the plan	No. of instruments	Equivalent no. of shares	No. of instruments	Equivalent no. of shares	No. of instruments	Equivalent no. of (vested) shares	Price of vested shares	Gross earnings on vested shares or financial instruments (thousands of euros)		No. of instruments	Equivalent no. of shares
No data				-								

Observations

There were no remuneration systems based on shares or financial instruments.

iii) Long-term saving schemes.

Name	Remuneration from vesting of rights to savings schemes
MR ANDRÉS ARIZKORRETA GARCÍA	5,130
MR JAVIER MARTÍNEZ OJINAGA	



	Comp	any's contribution for the y	vear (thousands of euros)		Amount of accumulated funds (thousands of euros)					
Name	Savings schemes with vested economic rights		Savings schemes v economic rights		Savings schemes v		Savings schemes with unvested economic rights			
	2021	2020	2021	2020	2021 2020		2021	2020		
MR ANDRÉS ARIZKORRETA GARCÍA	1,300			1,300	5,130			3,830		
MR JAVIER MARTÍNEZ OJINAGA			200				200			

Observations

As explained in section B.9, on 8 September 2021, Mr Andrés Arizkorreta García satisfied the conditions established in the collective long-term savings insurance taken out by the Company in his favour, meaning that on said date, both the contributions made in previous years (for an aggregate amount of 3,830 thousand euros) and those made during 2021 (1,300 thousand euros), in total coming to 5,130 thousand euros, were consolidated.

iv) Detail of other items

Name	Concept	Remuneration amount
MR ANDRÉS ARIZKORRETA GARCÍA	Life insurance premiums	20
MR JAVIER MARTÍNEZ OJINAGA	Life insurance premiums	7

Observations



- p) Remuneration accrued by directors of the listed company for sitting on the boards of other Group companies:
 - i) Remuneration accruing in cash (in thousands of euros)

Name	Fixed remunerati	Attendance	Remuneration for belonging to Board committees	Salary	Short-term variable remuneratio	Termination benefits	Other items	Total 2021	Total 2020
No data									

Observations

None earned.

ii) Table of changes in share-based remuneration schemes and gross profit from vested shares or financial instruments.

		Financial instruments at the beginning of 2021		Financial instruments granted in 2021		Financial instruments vested in the year				Matured instruments not exercised Financial in end of 202		uments at the
Name	Name of the plan	No. of instruments	Equivalent no. of shares	No. of instruments	Equivalent no. of shares	No. of instruments	Equivalent no. of (vested) shares	Price of vested shares	Gross earnings on vested shares or financial instruments (thousands of euros)	No. of instruments	No. of instruments	Equivalent no. of shares
No data												



Observations	

iii) Long-term saving schemes.

Name	Remuneration from vesting of rights to savings schemes
No data	

	Comp	pany's contribution for the y	rear (thousands of euros)		Amount of accumulated funds (thousands of euros)					
Savings schemes Name economic righ			rested Savings schemes with unvested economic rights		Savings schemes with vested economic rights		Savings schemes v			
	2021 2020		2021	2020	2021	2020	2021	2020		
No data										

Observations

iv) Detail of other items

Name	Concept	Remuneration amount
No data		



Observations

c) Summary of remuneration (in thousands of euros):

The summary must include the amounts corresponding to all the remuneration items included in this report that have accrued to each director, in thousands of euros.

		Remuneratio	n accruing in the (Company			Remuneration acc	ruing in Group cor	mpanies		
Name	Total cash remuneration	Gross profit from vested shares or financial instruments	Remuneration from savings schemes	Other items of remuneration	Total 2021 - Company	Total cash remuneratio n	Gross profit from vested shares or financial instruments	Remuneration from savings schemes	Other items of remuneration	Total 2021 - Group	Total 2021 - Company + Group
MR ANDRÉS ARIZKORRETA GARCÍA	533		5,130	20	5,683						5,683
MR JAVIER MARTÍNEZ OJINAGA	323			7	330						330
MR MANUEL DOMÍNGUEZ DE LA MAZA	100				100						100
MR JUAN JOSÉ ARRIETA SUDUPE	115				115						115
Mr LUIS MIGUEL ARCONADA ECHARRI	115				115						115
MS IDOIA ZENARRUTZABEITIA BELDARRAIN	95				95						95



		Remuneratio	n accruing in the	Company			Remuneration acc	cruing in Group co	mpanies		
Name	Total cash remuneration	Gross profit from vested shares or financial instruments		Other items of remuneration	Total 2021 - Company	Total cash remuneratio n	Gross profit from vested shares or financial instruments		Other items of remuneration	Total 2021 - Group	Total 2021 - Company + Group
MS MARTA BAZTARRICA LIZARBE	340				340						340
MS CARMEN ALLO PÉREZ	115			115							115
MR JULIÁN GRACIA PALACÍN	115				115						115
MS ANE AGIRRE ROMARATE	115				115						115
MR IGNACIO CAMARERO GARCÍA	109		109								109
TOTAL	2,075		5,130	27	7,232						7,232

Observations

As explained in section B.9, on 8 September 2021, Mr Andrés Arizkorreta García satisfied the conditions established in the collective long-term savings insurance taken out by the Company in his favour, meaning that on said date, both the contributions made in previous years (for an aggregate amount of 3,830 thousand euros) and those made during 2021 (1,300 thousand euros), in total coming to 5,130 thousand euros, were consolidated. Therefore, in the "Remuneration from savings schemes" column corresponding to Mr Andrés Arizkorreta García, the total amount consolidated during the year (5,130 thousand euros) has been included. The contribution made in 2021 was 1,300 thousand euros, the same amount as in 2020.

In turn, no amount has been reflected in the "Remuneration from savings schemes" column for Mr Javier Martínez Ojinaga because, although the Company made a contribution of 200 thousand euros during 2021 to his new long-term savings system, this contribution has not yet been consolidated.



C.2. State the evolution over the past five years of the amount and percentage variation in the remuneration accrued by each of the directors at the listed company that have served in the position during the year, the company's consolidated results and the average remuneration against an equivalent full-time base of company and subsidiary employees not considered directors of the listed company.

				Total amounts	accrued and % ar	nnual variation			
	2021	% Change 2021/2020	2020	% Change 2020/2019	2019	% Change 2019/2018	2018	% Change 2018/2017	2017
Executive directors									
MR JAVIER MARTÍNEZ OJINAGA	330	202.75	109	-5.22	115	0.00	115	35.29	85
MS MARTA BAZTARRICA LIZARBE	340	35.46	251	-17.97	306	2.68	298	34.23	222
External directors									
MR ANDRÉS ARIZKORRETA GARCÍA	5,683	203.09	1,875	-6.39	2,003	17.69	1,702	139.04	712
MR JUAN JOSÉ ARRIETA SUDUPE	115	-0.86	116	-10.77	130	0.00	130	30.00	100
MR LUIS MIGUEL ARCONADA ECHARRI	115	5.50	109	-5.22	115	0.00	115	35.29	85
MS CARMEN ALLO PÉREZ	115	5.50	109	-5.22	115	0.00	115	35.29	85
MR JULIÁN GRACIA PALACÍN	115	12.75	102	2.00	100	0.00	100	138.10	42
MS ANE AGIRRE ROMARATE	115	10.58	104	-9.57	115	1.77	113	-	0
MR IGNACIO CAMARERO GARCÍA	109	14.74	95	90.00	50	-	0	-	0
MS IDOIA ZENARRUTZABEITIA BELDARRAIN	95	97.92	48	-	0	-	0	-	0
MR MANUEL DOMÍNGUEZ DE LA MAZA	100	108.33	48	-	0	-	0	-	0



		Total amounts accrued and % annual variation											
	2021	% Change 2021/2020	2020	% Change 2020/2019	2019	% Change 2019/2018	2018	% Change 2018/2017	2017				
Consolidated results of the company													
	129,832	164.55	49,077	-19.73	61,138	-24.12	80,575	19.35	67,510				
Average employee remuneration													
	41	5.13	39	0.00	39	-2.50	40	-2.44	41				

Observations

Mr Andrés Arizkorreta García has been included in the table as an external director as this was his category at 31 December 2021; however, he belonged to the category of executive director until 31 August 2021.

Main changes 2021/2020:

- The 203% increase in the total remuneration of Mr Andrés Arizkorreta García can be attributed to the fact that, during 2021, he consolidated his rights over all the funds accumulated in his long-term savings system, despite the fact that the contribution made in 2021 was identical to the contribution made in 2020.
- The 203% increase in the total remuneration of Mr Javier Martínez Ojinaga can be attributed to the fact that since 1 September 2021, this director held the position of Chief Executive Officer, which involves receiving the salary and variable remuneration corresponding to said position from said date.
- The 35% increase in the total remuneration of Ms Marta Baztarrica Lizarbe can be attributed to the fact that in 2020, the objectives for accruing variable remuneration were not met, while in 2021 variable components have been accrued, as well as to the restoration of her fixed remuneration and salary, which was reduced by 5% in 2020 compared to 2019.
- The increase of 11% and 13%, respectively, in the total remuneration of Ms Ane Agirre Romarate and Mr Julián Gracia Palacín can mainly be attributed to the restoration of their fixed remuneration, which was reduced by 5% in 2020 compared to 2019.
- The 15% increase in the total remuneration of Mr Ignacio Camarero García can be attributed, firstly, to the restoration of his fixed remuneration, which was by 5% in 2020 compared to 2019 and, secondly, to the fact that in 2021 he was appointed as a member of the Audit Committee, receiving the remuneration corresponding to sitting on said committee.
- The increase of 98% and 108%, respectively, in the remuneration of Ms Idoia Zenarrutzabeitia Beldarrain and Mr Manuel Domínguez de la Maza can be attributed to the fact that they were appointed as members of the Board of Directors for the first time on 13 June 2020 and, therefore, during said year they did not receive remuneration corresponding to the full year.

Main changes 2020/2019:

- The 18% decrease in the total remuneration of Ms Marta Baztarrica Lizarbe can be attributed to the fact that in 2020, the objectives for the accrual of variable remuneration were not met, while in 2019 variable components were accrued, in addition to the 5% reduction in the fixed remuneration of directors in their capacity as such and the 5% reduction in their salary.
- The 11% decrease in the total remuneration of Mr Juan José Arrieta Sudupe can be attributed, firstly, to the 5% reduction in the fixed remuneration of directors in their capacity as such and, secondly, to the fact that in 2020, he departed the Nomination and Remuneration Committee, therefore forfeiting the right to receive remuneration for belonging to said committee.



• The 90% increase in the remuneration of Mr Ignacio Camarero García can be attributed to the fact that he was appointed as a member of the Board of Directors for the first time on 15 June 2019 and, therefore, during said year he did not receive remuneration corresponding to the full year.

Main changes 2019/2018:

• The 18% increase in the remuneration of Mr Andrés Arizkorreta García can mainly be attributed to a 30% increase in the contribution to the long-term sayings system.

Main changes 2018/2017:

- The 139% increase in the remuneration of Mr Andrés Arizkorreta García can be attributed to the introduction of variable components in his remuneration during 2018, the increase in the contribution to his long-term savings system and the increase in allowances paid to directors applied to all the members of the Board of Directors in their capacity as such during the year.
- The 34% increase in the remuneration of Ms Marta Baztarrica Lizarbe can be attributed to the introduction of variable components in her remuneration during 2018 and the increase in allowances paid to directors applied to all members of the Board of Directors in their capacity as such during the year.
- The increase of between 30% and 35% in the remuneration of Mr Javier Martínez Ojinaga, Mr Juan José Arrieta Sudupe, Mr Luis Miguel Arconada Echarri and Ms Carmen Allo Pérez can mainly be attributed to the increase in allowances paid to directors applied to all members of the Board of Directors in their capacity as such during 2018.
- The 138% increase in the remuneration of Mr Julián Gracia Palacín can be attributed to the fact that he was appointed as a member of the Board of Directors for the first time on 10 June 2017 and, therefore, during said year he did not receive remuneration corresponding to the full year.



D. OTHER INFORMATION OF INTEREST

If there are any significant issues relating to directors' remuneration that it has not been possible to include in the foregoing sections of this report, but which it is necessary to include in order to provide more comprehensive and reasoned information on the remuneration structure and practices of the company with regard to its directors, list them briefly.

_	
A.1.	1. (continued)
* No	external adviser participated in drawing up the remuneration policy.
	e current directors' remuneration policy does not contemplate the possibility of applying temporary exceptions to the policy; therefore, it does not ude details of the procedures for applying these exceptions or the conditions under which they can be used.
_ This ar	nnual remuneration report was approved by the Company's Board of Directors at its meeting held on:
	25/02/2022
Indicat	te whether any director voted against or abstained in relation to the approval of this Report.
[]	Yes
[\(\)]	No



CONSOLIDATED FINANCIAL STATEMENTSFOR THE YEAR ENDED 31 DECEMBER 2021



1 - CONSOLIDATED FINANCIAL STATEMENTS



Construcciones y Auxiliar de Ferrocarriles, S.A. and Subsidiaries composing the CAF Group

Consolidated Balance Sheets at 31 December 2021 and 2020 (Thousands of Euros)

Assets	Note	31/12/21	31/12/20 (*)	Equity and liabilities	Note	31/12/21	31/12/20 (*)
Non-current assets:				Equity:	14		
Intangible assets	7			Shareholders' equity			
Goodwill		109,655	103,339	Registered share capital		10,319	10,319
Other intangible assets		222,682	220,654	Share premium		11,863	11,863
Total Intangible Assets		332,337	323,993	Other accumulated reserves and profit for the year attributable to the Parent		919,051	835,893
Property, plant and equipment	6 & 8	388,289	403,617	Interim dividend		(13,712)	-
Investments accounted for using the equity method	9	17,073	7,370	Total Shareholders' Equity		927,521	858,075
Non-current financial assets	9	429,902	429,068				
Non-current hedging derivatives	17	35,408	41,736				
Deferred tax assets	18	144,530	147,148				
Other non-current assets	21	5,129	6,592				
Total Non-current assets		1,352,668	1,359,524	Valuation adjustments			
				Hedges		2,508	(13,575)
				Translation differences		(203,367)	(211,531)
				Total Valuation Adjustments		(200,859)	(225,106)
				Equity attributable to the Parent		726,662	632,969
				Non-controlling interests		13,798	11,234
				Total Equity		740,460	644,203
				, ,		,	,
				Non-current liabilities:			
				Non-current provisions	20	91,298	100,195
				Non-current financial liabilities	15 & 16	,	,
				Bank borrowings and debt instruments or other marketable securities		675,569	808,849
				Other financial liabilities		76,606	78,615
				Total Non-current financial liabilities		752,175	887,464
				Deferred tax liabilities	18	141,337	134,233
				Non-current hedging derivatives	17	36,292	42,547
				Other non-current liabilities	21	82,079	93,914
				Total Non-current liabilities		1,103,181	1,258,353
				Total Non Garron habitation		1,100,101	1,200,000
				Current liabilities:			
				Current provisions	20	286,319	216,248
Current assets:				Current financial liabilities	15 & 16	200,513	210,240
Inventories	11	486,824	481,669	Bank borrowings and debt instruments or other marketable securities	10 4 10	282,703	170,760
Trade and other receivables	• •	400,024	401,000	Other financial liabilities		48,707	62,512
Trade receivables for sales and services	10 & 12	1,511,392	1,357,136	Total Current financial liabilities		331,410	233,272
Other receivables	9, 10 & 12	168,441	170,794	Trade and other payables		331,410	255,272
Current tax assets	3, 10 a 12	10,335	8,774	Payable to suppliers	26	780,287	710,496
Total Trade and other receivables		1,690,168	1,536,704	Other payables	19	932,435	976,801
Current financial assets	13	131,372	1,530,704	Current tax liabilities	13	20,115	15,044
Current hedging derivatives	13 17	48,477	15,589	Total Trade and other payables		1,732,837	1,702,341
Other current assets	21	46,477 9,013	9,737	Total Trade and Other payables		1,132,037	1,102,341
Cash and cash equivalents	41	551,372	573,928	Current hedging derivatives	17	69,347	20,071
Cash and Cash equivalents		331,372	313,320	Other current liabilities	21	6,340	4,663
Total Current assets		2,917,226	2,719,627	Total Current liabilities	۲۱	2,426,253	2,176,595
Total Assets		4,269,894	4,079,151			4,269,894	4,079,151
I Oldi Assels		4,209,094	4,079,131	Total Equity and liabilities		4,209,694	4,079,151

^(*) Presented for comparison purposes only (Note 2-e).



Construcciones y Auxiliar de Ferrocarriles, S.A. and Subsidiaries composing the CAF Group

Consolidated Statements of Profit or Loss for the years ended 31 December 2021 and 2020

(Thousands of Euros)

	Note	(Debit)	Credit	
	Note	2021	2020 (*)	
Continuing operations:				
Revenue	6, 9 & 10	2,942,685	2,762,472	
+/- Change in inventories of finished goods and work in progress		54,152	(39,347)	
In-house work on non-current assets		875	2,381	
Procurements	22	(1,642,321)	(1,478,806)	
Other operating income	22	19,752	16,197	
Staff costs	23	(714,665)	(695,039)	
Other operating expenses	22	(406,467)	(366,379)	
Depreciation and amortisation charge	7 & 8	(87,141)	(89,494)	
Impairment and gains or losses on disposals of non-current assets	7, 8 & 9	(2,721)	8,899	
Other results		793	11	
Profit/(Loss) from operations		164,942	120,895	
Finance income	9, 10 & 13	7,055	6,121	
Finance costs	9, 15, 16 & 17	(42,924)	(47,641)	
Changes in fair value of financial instruments		82	(35)	
Exchange differences		(2,296)	(26,106)	
Impairment and gains or losses on disposals of financial instruments	9	20	22	
Financial profit/(loss)		(38,063)	(67,639)	
Result of companies accounted for using the equity method	9	2,953	(4,179)	
Profit/(Loss) before tax		129,832	49,077	
		120,002	10,011	
Income tax	18	(41,061)	(38,824)	
Profit/(Loss) for the year from continuing operations		88,771	10,253	
, and the second			10,200	
Consolidated Profit/(Loss) for the year		88,771	10,253	
			.0,200	
Attributable to:				
The Parent		85,920	9,012	
		· · · · · · · · · · · · · · · · · · ·	1,241	
Non-controlling interests		2,851	1,241	
Farriago nos aboso (in ourse)				
Earnings per share (in euros)		c = .	0.00	
Basic		2.51	0.26	
Diluted		2.51	0.26	

^(*) Presented for comparison purposes only (Note 2-e).

The accompanying Notes 1 to 28 are an integral part of the consolidated statement of profit or loss for 2021.



Construcciones y Auxiliar de Ferrocarriles, S.A. and Subsidiaries composing the CAF Group

Consolidated Statements of Comprehensive Income for 2021 and 2020

(Thousands of Euros)

	Note	2021	2020 (*)
A) Consolidated profit/(loss) for the year:		88,771	10,253
A) consolidated prohibitoss, for the year.		00,771	10,233
B) Other comprehensive income - Items not reclassified to profit or loss:		(2,762)	(1,947)
Arising from actuarial gains and losses	3-j	(2,788)	(2,482)
Equity instruments at fair value through other comprehensive income Tax effect	9 18	96	535
Other income and expenses taken directly to equity	10	(70)	-
C) Items that may be reclassified subsequently to profit or loss:		24,175	(79,785)
C) items that may be reclassified subsequently to profit or loss.		24,175	(19,165)
Cash flow hedges:		1,442	(1,296)
Revaluation gains/losses	17	1,183	(1,523)
Amounts transferred to profit or loss		259	227
Translation differences:		7,625	(77,046)
Revaluation gains/losses	14	7,625	(77,046)
Amounts transferred to profit or loss		-	-
Share of other comprehensive income recognised for investments in			
joint ventures and associates:		15,454	(1,754)
Revaluation gains/losses			
Cash flow hedges	9 & 17	14,365	(1,849)
Translation differences		467	(225)
		14,832	(2,074)
Amounts transferred to profit or loss Cash flow hedges	17	622	320
Translation differences	''	- 022	-
Translation differences		622	320
Tax effect		(346)	311
TAX GIIGGI		(340)	311
Total comprehensive income (A+B+C)		110,184	(71,479)
Attributable to:			
The Parent		107,405	(72,297)
Non-controlling interests		2,779	818
-		·	

(*) Presented for comparison purposes only (Note 2-e).

The accompanying Notes 1 to 28 are an integral part of the consolidated statement of comprehensive income for 2021.



Construcciones y Auxiliar de Ferrocarriles, S.A. and Subsidiaries composing the CAF Group

Consolidated Statements of Changes in Equity for 2021 and 2020 (Thousands of Euros)

Consonat	ica otatements or c	manges in Equity i	or 2021 and 2020 (1					
	Equity attributable to the Parent							
	Shareholders' Equity							
	Share capital	Share Premium	Other accumulated reserves and profit for the year attributable to the Parent	Interim dividend	Hedges	Translation differences	Non-controlling interests	Total Equity
Balances at 31 December 2019 (*)	10,319	11,863	856,799	-	(11,062)	(134,682)	12,130	745,367
Total comprehensive income Transactions with shareholders or owners Dividends payable (Note 14) Other transactions with non-controlling interests (Note 2-f) Other changes in equity Transfers between equity items (Note 14) Balances at 31 December 2020 (*)	- - - - - - - 10,319	- - - - - 11,863	7,065 (27,971) (28,864) 893 - - 835,893	- - - - -	(2,513) - - - - - - - (13,575)	(76,849) - - - - - - (211,531)	818 (1,714) (821) (893) -	(71,479) (29,685) (29,685) - - - 644,203
Total comprehensive income Transactions with shareholders or owners Dividends payable (Note 14)		- - -	83,158 - -	- (13,712) (13,712)	16,083 - -	8,164 - -	,	110,184 (13,927) (13,927)
Other changes in equity Transfers between equity items (Note 14) Balances at 31 December 2021	- - 10,319	- - 11,863	- - 919,051	- (13,712)	- - 2,508	- (203,367)	- - 13,798	- - 740,460

^(*) Presented for comparison purposes only (Note 2-e).

The accompanying Notes 1 to 28 are an integral part of the consolidated statement of changes in equity for 2021.



Construcciones y Auxiliar de Ferrocarriles, S.A. and Subsidiaries composing the CAF Group

Consolidated Statements of Cash Flows for 2021 and 2020

(Thousands of Euros)

(Thousands of Euros)			
	Note	2021	2020 (*)
Cash flows from operating activities:			
Profit/(Loss) before tax		129,832	49,077
Adjustments for		123,032	43,077
Depreciation and amortisation charge	7 & 8	87,141	89,494
Impairment losses	7, 8 & 9	225	686
Changes in provisions	3 & 20	71,108	40,461
Other income and expenses		(4,956)	(4,458)
Gains and losses on disposals of non-current assets	8	2,721	(8,899)
Investments accounted for using the equity method	9	(2,953)	4,179
Finance income		(7,055)	(6,121)
Finance costs		42,924	47,641
Changes in working capital			
Trade receivables and other current assets	3-d & 12	(136,300)	1,651
Inventories	11	7,544	(19,487)
Trade payables	12	8,101	431
Other current assets and liabilities		2,031	4,591
Other non-current assets and liabilities		(5,674)	17,696
Other cash flows from operating activities	19	(26.726)	(20 272)
Income tax paid Other amounts paid relating to operating activities	19	(36,726) (4,413)	(38,273)
Other amounts paid relating to operating activities		(4,413)	(1,518)
Net cash (used in) / from operating activities (I)		153,550	177,151
Cash flows from investing activities:			
Payments due to investment			
Group companies and associates		(9,527)	_
Property, plant and equipment, intangible assets and investment property	7 & 8	(44,593)	(49,298)
Other financial assets	9 &13	(36,509)	(27,840)
Proceeds from disposal			
Group companies and associates	9	277	585
Property, plant and equipment, intangible assets and investment property	7 & 8	1,620	583
Other financial assets Interest received	9 & 13 9 & 13	22,860	45,795
interest received	9 & 13	4,646	3,405
Net cash (used in) / from investing activities (II)		(61,226)	(26,770)
Cash flows from financing activities:			
Proceeds from issue of equity instruments - non-controlling interests		_	-
Purchase of equity instruments - non-controlling interests	15	-	(3,809)
Proceeds/(Payments) relating to financial liability instruments			, , ,
Issue	15 & 16	396,504	491,990
Repayment	15 & 16	(454,699)	(546,493)
Dividend payments and returns on other equity instruments paid	14	(29,086)	(821)
Other cash flows from financing activities		(00.000)	(=0.404)
Interest paid	16	(39,823)	(53,134)
Net cash (used in) / from financing activities (III)		(127,104)	(112,267)
Net increase / (decrease) in cash and cash equivalents (L.II. III)		(34,780)	38,114
NEL INCLEASE / NUCLEASE/ III CASH AND CASH CUNIVAICHIS (I+II+III)	1	(3-1,1-00)	00,
Net increase / (decrease) in cash and cash equivalents (I+II+III) Cash and cash equivalents at beginning of year		573 928	538 983
Cash and cash equivalents at beginning of year Effect on cash of foreign exchange rate changes		573,928 12,224	538,983 (3,169)

^(*) Presented for comparison purposes only (Note 2-e).

The accompanying Notes 1 to 28 are an integral part of the consolidated statement of cash flows for 2021.



2 - NOTES TO THE CONSOLIDATED FINANCIAL STATEMENTS



Construcciones y Auxiliar de Ferrocarriles, S.A. and Subsidiaries composing the CAF Group

Notes to the consolidated financial statements for the year ended 31 December 2021

1. DESCRIPTION AND ACTIVITIES OF THE PARENT

Construcciones y Auxiliar de Ferrocarriles, S.A. ("CAF" or "the Parent") was incorporated in 1917 for an indefinite period of time in San Sebastián (Guipuzcoa), and its registered office is located at Calle José Miguel Iturrioz 26, Beasain (Guipuzcoa) (Spain).

The Parent did not change its name in the last financial year.

The Parent's object is described in Article 2 of its Bylaws, which are available on the website of the Parent (www.caf.net).

The Group currently engages mainly in the sale of rail and bus mobility solutions, and its main centre of activity is in Beasain (Gipuzkoa), Spain.

The Parent, Construcciones y Auxiliar de Ferrocarriles, S.A., as part of its business activities, holds majority ownership interests in other companies (Note 2-f).

2. BASIS OF PRESENTATION OF THE CONSOLIDATED FINANCIAL STATEMENTS

a) Basis of presentation

The consolidated financial statements for 2021 of the CAF Group were formally prepared by the directors:

- In accordance with International Financial Reporting Standards (IFRSs) as adopted by the European Union, in conformity with Regulation (EC) no. 1606/2002 of the European Parliament and of the Council, including International Accounting Standards (IASs) and the interpretations issued by the International Financial Reporting Interpretations Committee (IFRIC) and by the Standing Interpretations Committee (SIC). The principal accounting policies and measurement bases applied in preparing the Group's accompanying consolidated financial statements are summarised in Note 3.
- Taking into account all the mandatory accounting policies and rules and measurement bases with a material effect on the
 consolidated financial statements, as well as the alternative treatments permitted by the relevant standards in this connection,
 which are specified in Note 3.
- So that they present fairly the CAF Group's consolidated equity and consolidated financial position at 31 December 2021 and the results of its operations, the changes in consolidated equity and the consolidated cash flows in the year then ended.
- On the basis of the accounting records kept by the Parent and by the other Group companies. However, since the accounting
 policies and measurement bases used in preparing the Group's consolidated financial statements (IFRSs) differ from those
 used by the Group companies (local standards), the required adjustments and reclassifications were made on consolidation
 to unify the policies and methods used and to make them compliant with International Financial Reporting Standards.

The consolidated financial statements of the CAF Group for 2020 were approved by the shareholders at the Annual General Meeting CAF held on 5 June 2021. The consolidated financial statements of the Group and the financial statements of the Group companies for 2021 are pending approval by shareholders at their respective Annual General Meetings. However, CAF's Board of Directors considers that the aforementioned financial statements will be approved without any changes.

b) Adoption of new standards and interpretations issued

In 2021, various amendments and/or interpretations to IFRS 9, IAS 39, IFRS 7, IFRS4 and IFRS16 related to the reform of benchmark interest rates and the amendment of IFRS 16 to facilitate the accounting for COVID-19 related leasehold improvements became effective. These amendments did not have a significant impact on the preparation of these consolidated financial statements.



Standards and interpretations issued but not yet in force

At the date of preparation of these consolidated financial statements, the most significant new standards, amendments and interpretations that had been published by the IASB but which had not come into force, either because their effective date is subsequent to the date of the consolidated financial statements or because they had not yet been adopted by the European Union, were as follows:

New standards, amendments and interpretations	Obligatory application in annual reporting periods beginning on or after
Approved for use in the European Union –	
New standards	
Insurance Contracts (IFRS 17)	1 January 2023
Amendments and/or interpretations	
Amendments to References to the Conceptual Framework in IFRS Standards (Amendments to IFRS 3)	1 January 2022
Proceeds before Intended Use (Amendments to IAS 16)	1 January 2022
Onerous Contracts (Amendments to IAS 37)	1 January 2022
Annual Improvements to IFRS Standards 2018–2020 (Amendments to IFRS 1, IFRS 9, IFRS 16 and IAS	
41)	1 January 2022
Not yet approved for use in the European Union –	
Amendments and/or interpretations –	
Presentation of financial statements and changes in accounting policies (Amendments to IAS 1)	1 January 2023
Definition of Accounting Estimates (Amendments to IAS 8)	1 January 2023
Deferred taxes (Amendments to IAS 12)	1 January 2023

The Group performed a preliminary assessment of the impact that the future application of the standards that come into force in annual reporting periods beginning on or after 1 January 2022 will have on the consolidated financial statements. The Group considers that the application of the new standards and amendments will not have a significant impact on its consolidated financial statements.

c) Functional currency

These consolidated financial statements are presented in euros, since it is the currency of the main economic area in which the Group operates. Foreign operations are accounted for in accordance with the policies described in Note 2-f.

d) Use of estimates

In the consolidated financial statements of the CAF Group for 2021 estimates were occasionally made. These estimates, which were made on the basis of the best information available, relate basically to the following:

- The assessment of possible impairment losses on certain assets (Notes 7, 8, 9, 10, 11, 12 and 13);
- The assumptions used in the actuarial calculation of pension and other obligations to employees (Note 15);
- The useful life of the property plant and equipment and intangible assets (Notes 3-a and 3-b);
- The fair value of certain financial assets (Note 3-d);
- The calculation of provisions and penalties that reduce the sales price (Notes 12, 20 and 26-a);
- The assessment of the probability of having future taxable profits against which unused recognised tax assets can be utilised (Note 18);
- Changes in estimated costs in the budgets for construction projects performed and percentage of completion (Note 3-f).

Although these estimates were made on the basis of the best information available at 31 December 2021 on the events analysed, events that take place in the future might make it necessary to change these estimates (upwards or downwards) in coming years. Changes in accounting estimates would be applied prospectively in accordance with the requirements of IAS 8, recognising the effects of the change in estimates in the related consolidated statement of profit or loss.

e) Comparative information and correction of errors

As required by IAS 1, the information relating to 2021 contained in these notes to the consolidated financial statements is presented, for comparison purposes, with information relating to 2020.

The 2020 consolidated financial statements, which are included for comparison purposes, were also prepared in accordance with IFRSs as adopted by the European Union on a basis consistent with that applied in 2021.

At year-end 2021, a transfer of EUR 53,698 thousand was made between the 2020 consolidated balance sheet liability headings "Current provisions" and "Non-current provisions" as part of the process of assessing the expected timetable for the settlement of provisions for warranties and technical assistance in the Buses segment, so as to ensure the proper presentation of these provisions and their comparability with 2020. As a result, the comparative figures included in these consolidated financial statements have changed (Note 20).



In addition, with a view to performing an appropriate comparison between the consolidated financial statements for 2021 and 2020, the changes in scope described in Note 2-f should be taken into account.

f) Consolidated Group and basis of consolidation

Scope of consolidation

The accompanying consolidated financial statements include the Parent and the companies over which it exercises control; control is defined as the power to govern the financial and operating policies of an investee so as to obtain benefits from its activities.

The accompanying consolidated financial statements for the year ended 31 December 2021 have been prepared on the basis of the separate accounting records of Construcciones y Auxiliar de Ferrocarriles, S.A. (Parent – Note 1) at that date, and of the subsidiaries and associates listed below:

Rolling stock segment	% of control or influence	Location	Line of business
Fully consolidated companies –			
Construcciones y Auxiliar de Ferrocarriles, S.A.	Parent	Gipuzkoa	Marketing and manufacture of rolling stock equipment and components
Actren Mantenimiento Ferroviario, S.A.	51%	Madrid	Maintenance
Aerosuburbanos, S.A.P.I. de C.V.	100%	Mexico City	Transport services
BWB Holdings Limited (**)	100% (*)	Nottingham	Engineering
CAF Arabia Company	100%	Riyadh	Manufacturing and maintenance
CAF Argelia (EURL)	100%	Algiers	Manufacturing and maintenance
Construcciones y Auxiliar de Ferrocarriles Argentina, S.A.	100%	Buenos Aires	Repairs and maintenance
CAF Brasil Indústria e Comércio, S.A.	100%	São Paulo	Manufacturing and maintenance
CAF Belgium, S.P.R.L.	100%	Brussels	Manufacturing and maintenance
CAF Chile, S.A.	100%	Santiago de Chile	Manufacturing and maintenance
Construcciones y Auxiliar de Ferrocarriles CAF Colombia, S.A.S.	100%	Medellin	Manufacturing and maintenance
CAF Deutschland GmbH	100%	Munich	Manufacturing and maintenance
CAF Digital & Design Solutions, S.A.U.	100%	Jaén	Manufacturing and engineering
CAF Diversified Business Development, S.A.U.	100%	Gipuzkoa	Holding Company
CAF Engineered Modernizations, S.L.U.	100%	Gipuzkoa	Engineering
CAF France, SAS	100%	Paris	Manufacturing and maintenance
CAF Hungary Kft	100%	Coventry	Holding Company
CAF HD STILL	100%	Budapest	Manufacturing and maintenance
CAF Investment Projects, S.A.I.	100%	Gipuzkoa	R&D
CAF Investment Projects, S.A.U. CAF Investment Projects Costa Rica, SRL	100% 100%	Gipuzkoa Costa Rica	Business development Lease services
		Delhi	
CAF India Private Limited CAF Israel Rails Ltd.	100% 100%	Tel Aviv	Manufacturing and maintenance Building, manufacturing and maintenance
CAF Islael Rails Ltd. CAF Italia, S.R.L.	100%	Rome	Maintenance
CAF México, S.A. de C.V.	100%	Mexico City	Manufacturing and maintenance
CAF Netherlands, B.V.	100%	Utrecht	Manufacturing and maintenance
CAF New Zealand Limited	100%	Auckland	Manufacturing and maintenance
CAF Norway AS	100%	Oslo	Manufacturing and maintenance
CAF Power & Automation, S.L.U.	100%	Gipuzkoa	Electronic and power equipment
CAF Rail Australia Pty Ltd	100%	Sydney	Building, manufacturing and maintenance
CAF Rail Digital Services, S.L.U.	100%	Gipuzkoa	Maintenance
CAF Rail Luxembourg, S.À R.L.	100%	Luxemburg	Manufacturing and maintenance
CAF Rail UK Limited	100%	Belfast	Manufacturing and maintenance
CAF Rolling Stock UK Limited	100%	Newport	Manufacturing
CAF Sisteme Feroviare S.R.L.	100%	Bucharest	Manufacturing and maintenance
CAF Signalling, S.L.U.	100%	Gipuzkoa	Signalling
CAF Signalling Uruguay, S.A.	100%	Montevideo	Signalling
CAF Sinyalizasyon Sistemleri Ticaret Limited Sirketi	100%	Istanbul	Signalling
CAF Taiwan Ltd.	100%	Kaohsiung	Manufacturing and maintenance
CAF Track Test Center, S.L.U.	100%	Navarre	Track testing
CAF Turnkey & Engineering, S.L.U.	100%	Bizkaia	Engineering
CAFTurk Tren Sanayí Ve Tícaret Límíted Sírketí	100%	Istanbul	Manufacturing and maintenance
CAF USA, Inc.	100%	Delaware	Manufacturing and maintenance
Centro de Ensayos y Análisis Cetest, S.L.	100%	Gipuzkoa	Tests
Ctrens - Companhia de Manutençao, S.A.	100%	São Paulo	Lease services
Construcciones Ferroviarias de Madrid, S.L.U.	100%	Madrid	Maintenance
Construcción, Mantenimiento, Ferrovías y Subsistemas, S.A. de C.V.	100%	Mexico City	Building and Maintenance
Corporación Sefemex, S.A. de C.V.	100%	Mexico City	Rendering of services
Corporación Trainemex, S.A. de C.V.	100%	Mexico City	Rendering of services
EuroMaint Bemanning AB	100%	Solna	Maintenance
EuroMaint Components and Materials AB EuroMaint Gruppen AB	100% 100%	Solna Solna	Maintenance Maintenance
EuroMaint Gruppen AB EuroMaint Rail AB	100%	Solna	Maintenance Maintenance
EuroMaint Rail AS	100%	Oslo	Maintenance
Geminys, S.L.	100%	Gipuzkoa	Operating manuals
Lander Simulation and Training Solutions, S.A.	76.13%	Gipuzkoa	Simulators
Metro CAF (Mauritius) Ltd.	100%	Mauritius	Building, manufacturing and maintenance
Orbital Sistemas Aeroespaciales, S.L. (***)	100%	Navarre	Aeronautical solutions
Provetren, S.A. de C.V.	100%	Mexico City	Lease services
· · · · · · · · · · · · · · · · · · ·	100%	Gipuzkoa	Marketing
Rail Line Components, S.L.U.	.0070		Lease services
Rail Line Components, S.L.U. Regiotren, S.A. de C.V.	100%	Mexico City	
Regiotren, S.A. de C.V. Rifer SRL	100% 100%	Mexico City Milán	
Regiotren, S.A. de C.V. Rifer SRL	100%	•	Component maintenance Maintenance
Regiotren, S.A. de C.V.		Milán	Component maintenance
Regiotren, S.A. de C.V. Rifer SRL Sermanbra - Serviços de Manutençao Brasil Ltda.	100% 100%	Milán São Paulo	Component maintenance Maintenance



Rolling stock segment	% of control or influence	Location	Line of business
Tram Liège Maintenance S.A.	65%	Liege	Maintenance
Trenes CAF Venezuela, C.A.	100%	Caracas	Manufacturing and maintenance
Trenes de Navarra, S.A.U.	100%	Navarre	Manufacturing

Rolling stock segment	% of control or influence	Location	Line of business
Companies accounted for using the equity method (Note 9)			
Arabia One for Clean Energy Investments PSC.	40%	Ma'an	Power generation
Asiris Vision Technologies, S.A.	22.33%	Gipuzkoa	Automated production
CAF Tiansheng Power System Limited Company	49%	Changzhou	Electronic and power equipment
Consorcio Traza, S.A. (****) (*****)	25%	Zaragoza	Holding Company
Ferrocarril Interurbano S.A. de C.V.	49.63%	Mexico City	Manufacturing and equipment
Ferrocarriles Suburbanos, S.A.P.I. de C.V. (*****)	43.35%	Mexico City	Transport services
Great River City Light Rail Pty Ltd (*****)	30%	Sydney	Operation and maintenance
LAVI Light Rail O&M Ltd.	50%	Petach Tikva	Operation and maintenance
Light TLV NTA Ltd.	50%	Petach Tikva	Lease services
Momentum Trains Holding Pty Ltd (*****)	25.50%	Sydney	Lease services
Plan Metro, S.A. (*****)	40%	Gipuzkoa	Lease services
Purple Line Transit Operators LLC	49%	Delaware	Operation and maintenance
CFIR Light Rail Ltd (*****)	50%	Petach Tikva	Lease services

- (*) Considering the options described in Note 15 to these consolidated financial statements.
- (**) This company owns all the shares of Quincey Mason Practice, Ltd., BWB Consulting, Ltd. and BWB Regeneration, Ltd.
- (***) This company owns all the shares of Orbital Aerospace, GmbH.
- (****) This company holds an 80% ownership interest in Sociedad S.E.M. Los Tranvías de Zaragoza, S.A.
- (*****) These companies are engaged in concessions for the running of operating systems, the supply of fleet and subsequent maintenance and the leasing of railway equipment. The CAF Group's operations with these companies involve the supply of fleet and the performance of turnkey projects, as well as the maintenance of railway equipment and material.

Buses segment	% of control or influence	Location	Line of business
Fully consolidated companies –			
Solaris Bus & Coach, sp. z.o.o.	97.33%	Bolechowo	Solutions for urban transport
Solaris Austria, GmbH	97.33%	Vienna	Solutions for urban transport
Solaris Belgium, SRL.	97.33%	Villers-le-Bouillet	Solutions for urban transport
Solaris Bus Ibérica, S.L.U.	97.33%	Navarre	Solutions for urban transport
Solaris Bus & Coach Latvia Ltd.	97.33%	Riga	Solutions for urban transport
Solaris Czech spol. S.R.O.	97.33%	Ostrava	Solutions for urban transport
Solaris Danmark Bus A/S	97.33%	Padborg	Solutions for urban transport
Solaris Deutschland GmbH	97.33%	Berlin	Solutions for urban transport
Solaris France S.A.R.L.	97.33%	Ennery	Solutions for urban transport
Solaris Hellas, S.A.	68.13%	Athens	Solutions for urban transport
Solaris Italia S.R.L.	97.33%	Rome	Solutions for urban transport
Solaris Netherlands, B.V.	97.33%	Riethoven	Solutions for urban transport
Solaris Norge AS	97.33%	Oslo	Solutions for urban transport
Solaris Schweiz GmbH	97.33%	Hausen	Solutions for urban transport
Solaris Slovakia S.R.O.	97.33%	Kosice	Solutions for urban transport
Solaris Sverige AB	97.33%	Malmö	Solutions for urban transport
Openaco Trading Co. Ltd.	100%	Cyprus	Holding Company
UAB Solaris Bus & Coach LT	97.33%	Kaunas	Solutions for urban transport
Companies accounted for using the equity method (Note 9) –			
JBM Solaris Electric Vehicles Private Limited	20%	Ballabhgarh, India	Solutions for urban transport

Changes in the scope of consolidation

2021

On 11 November 2021, subsidiary company CAF Diversified Business Development, S.A.U. acquired the remaining 70% stake in Orbital Sistemas Aeroespaciales, S.L. (a leading company in the development of critical systems and solutions in the aeronautical, space and railway sectors) for EUR 12,746 thousand, thus acquiring all of the shares in the company and outright control. Of this amount, EUR 1,050 thousand is recognised under "Non-Current Financial Liabilities – Other Financial Liabilities" in the accompanying consolidated balance sheet (Note 15) as variable consideration, as payment of this amount is subject to the attainment of certain levels of order intake in the period running from 1 October 2021 to 31 December 2023.

The costs incurred by the Group in connection with this transaction were not material and have been recognised as expenses in the accompanying statement of profit or loss for 2021.

The following table presents the fair value of the assets and liabilities acquired in the transaction described above:



	Thousands
	of Euros
Non-current assets	
Intangible assets	11,374
Property, plant and equipment	93
Non-current financial assets	54
Deferred tax assets	150
Current assets	
Inventories	1
Trade and other receivables	1,996
Cash and cash equivalents	2,169
Non-current liabilities	
Non-current financial liabilities	545
Deferred tax liabilities	3,175
Current liabilities	
Current provisions	10
Current financial liabilities	3
Trade and other payables	810
Total Net Assets	11,294
% acquired	100%
Total Net Assets acquired	11,294

At 31 December 2021 the business combination was provisionally recorded and determined within the one-year period provided for in prevailing regulations for determining the fair value of the assets and liabilities acquired. All work needed to obtain a market valuation of the assets and liabilities acquired will be completed within this period. The following table provides a breakdown of the provisional calculation of goodwill:

	Thousands of Euros
Consideration for the 70% acquired in 2021	
Cash paid	11,696
Cash amount outstanding	1,050
Fair value of the 30% previously acquired, at date of acquisition	5,462
	18,208
Net assets acquired	11,294
Goodwill (Note 7)	6,914

The Group recognised income of EUR 40 thousand with a credit to "Result of companies accounted for using the equity method" in the accompanying consolidated statement of profit or loss as a result of measuring the previously acquired 30% stake at the estimated fair value of the remaining 70% at the acquisition date.

The following table shows the net cash flow generated by this transaction at 31 December 2021:

	Thousands of Euros
Cash paid under the operation	11,696
Cash acquired under the operation	2,169
Net cash transferred	9,527

The contribution made by Orbital Sistemas Aeroespaciales, S.L. to the consolidated statement of profit or loss for 2021 amounted to a loss of EUR 37 thousand and revenue of EUR 942 thousand.

Had the acquisition of Orbital Sistemas Aeroespaciales, S.L. taken place on the first day of the financial year, the Group's revenue would have increased by EUR 4,079 thousand and profit by EUR 493 thousand.

In 2021, the companies Solaris Netherlands, B.V. and Solaris Belgium, SRL were incorporated, in which the subsidiary Solaris Bus & Coach, sp. z.o.o. holds a 100% stake; as was CAF Investment Projects Costa Rica, SRL, wholly owned by subsidiary company CAF Investment Projects, S.A.U.; and Aerosuburbanos, S.A.P.I. de C.V., 50% of which owned by the Parent and 50% by subsidiary company CAF Investment Projects, S.A.U. Meanwhile, the CAF Group now holds a 49% stake in Purple Line Transit Operators LLC following the shareholding restructuring process, compared to the 20% stake it held at 31 December 2020. This interest is held through subsidiary company CAF USA, Inc.

Also in 2021 the companies J-NET O&M Ltd and TransJerusalem J-Net Ltd changed their names to LAVI Light Rail O&M Ltd and CFIR Light Rail Ltd, respectively.

Lastly, the companies CAF IP Colombia, S.A.S. and Solaris Bus Israel Ltd were liquidated and Solaris Bus & Coach, sp. z.o.o. sold 100% of Solaris Bus & Coach Romania, S.R.L., without this generating any significant impacts.

In November 2021, the CAF Group reached an agreement with Alstom for the future acquisition of the Reichshoffen plant in the Alsace region and the Coradia Polyvalent train platform, as well as the intellectual property related to the Talent 3 platform. The enterprise value of the acquired perimeter is estimated at around EUR 75 million and will be financed mainly through CAF debt.



The final price will be finalised, after the corresponding adjustments, upon completion of the transaction, which is expected to take place between April and September 2022.

2020

In 2020, wholly-owned companies UAB Solaris Bus & Coach LT and 50%-owned companies LAVI Light Rail O&M Ltd (formerly J-NET O&M Ltd.) and Light TLV NTA, Ltd. were incorporated. The Parent also carried out a capital increase at Solaris Bus & Coach sp. z.o.o. by converting debt into share capital for an amount of EUR 11,500 thousand, thus increasing its stake from 97.20% to 97.33%.

Meanwhile, the energy line of business of the company Nuevas Estrategias de Mantenimiento, S.L. (NEM) was spun off in 2020 in favour of a new company whose shareholding was subsequently transferred under a cross-shareholding arrangement. As a result, the CAF Group is now the sole owner of Nuevas Estrategias de Mantenimiento, S.L. Following this transaction, a corporate restructuring process took place, ultimately leading to the extinction of NEM by merging it with CAF Rail Digital Services, S.L.U. (Note 9-a).

In 2020, CAF Diversified Business Development, S.A.U. acquired an additional 12% ownership interest in Lander Simulation and Training Solutions S.A. after the minority shareholders exercised the related put options (Note 15), bringing the Group's ownership interest to 76.13%.

Lastly, the companies Ennera Kaihatsu Co., Ltd., Tumaker, S.L., Vectia Mobility Research & Development, A.I.E. and Solaris Bulgaria EOOD were all liquidated, with this generating any significant impact.

Consolidation method

"Subsidiaries" are defined as companies over which the Parent has the capacity to exercise control; control exists when the Parent has the power to govern the financial and operating policies of an investee so as to obtain benefits from its activities. The financial statements of the subsidiaries are fully consolidated with those of the Parent. Accordingly, all balances and effects of the transactions between consolidated companies were eliminated on consolidation.

Also, "associates" are companies over which the Parent is in a position to exercise significant influence, but not control or joint control. A "joint venture" is an arrangement whereby the parties that have joint control of the arrangement have rights to the net assets of the arrangement. In the consolidated financial statements, investments in associates and joint ventures are accounted for using the "equity method", i.e. at the Group's share of net assets of the investee, after taking into account the dividends received therefrom and other equity eliminations, less any impairment of the individual investments (in the case of transactions with an associate, the related profits or losses are eliminated in proportion to the Group's ownership interest).

A joint operation is a joint arrangement whereby the parties that have joint control of the arrangement have rights to the assets, and obligations for the liabilities, relating to the arrangement. Joint control is the contractually agreed sharing of control, which exists only when decisions on significant activities require the unanimous consent of the parties sharing control. When a Group company carries on its activities under the framework of a joint operation, the Group as a joint operator will recognise the following in relation to its ownership interest in the joint operation:

- · its assets and liabilities, including its share of any assets and liabilities held or incurred jointly;
- its share of the revenue and expenses arising from the joint operation.

Translation of foreign currency financial statements

The financial statements in foreign currencies were translated to euros using the "year-end exchange rate" method, which consists of translating all the assets, rights and obligations to euros at the closing exchange rates and the statement of profit or loss items at the average exchange rates for the year.

The difference between the amount of the foreign companies' equity translated at historical exchange rates (except for the profit or loss for the year, which is translated as stated above) and the asset value arising from the translation of the assets, rights and obligations at the closing exchange rates is presented in equity under "Translation Differences" in the consolidated balance sheet, net of the portion of the difference that relates to non-controlling interests, which is recognised under "Equity - Non-Controlling Interests".

g) COVID-19

COVID-19 was declared a pandemic by the World Health Organisation in March 2020. Since then, the CAF Group has been making every effort possible within the regulatory framework imposed by national and international health authorities to protect the health and safety of all its employees, while maintaining the supply chain to its clients.

Consequently, in order to follow the guidelines set out by the governments of the countries in which the CAF Group operates, the Group adapted its working practices accordingly and drew up action protocols that included a series of prevention and protection measures to avoid the spread of the Coronavirus among its workers, as well as a line of action to be taken in the event that suspicious cases are detected.



On 16 March 2020, CAF decided to halt train manufacturing activity at its plants located in Spain to the extent that compliance with the minimum health and safety conditions established in the workplace could not be guaranteed. On 20 April 2020, activity resumed at the production plants in Spain, prioritising compliance with health and safety conditions for people. Organisational measures were promptly deployed to arrange all workers into more homogeneous groups in order to prevent overcrowding in different areas of the factory. An agreement was also reached to make up for the days of stoppage. At 31 December 2021, there was a total of 18,192 hours to be recovered, equivalent to EUR 763 thousand, as recognised under "Trade and other receivables – Other receivables" in the accompanying consolidated balance sheet (31,000 hours to be recovered at 31 December 2020, equivalent to EUR 1,329 thousand).

Bus production has continued at the Group's various production plants, and the difficulties encountered in 2020 in delivering buses in regions heavily impacted by the COVID-19 pandemic have since eased.

In terms of services, COVID-19 has had a direct effect on operators and the transportation services they offer to the public and, consequently, on maintenance requirements and the guarantees provided. The impact has been different in each country, both due to the measures adopted by the respective operators and to the differing level of contractual risk exposure in the face of situations of this nature. Following the Group's guidelines, working practices and protocols were adapted at all Group centres around the world. At 31 December 2021, there were no workers on furlough at the maintenance area due to the reduction in the scope of the maintenance contracts (64 people at 31 December 2020, peaking at 615 people in May 2020).

Teleworking arrangements have continued, insofar as possible, since the date of the stoppage of manufacturing activities, although following the publication of the back to work plan in June 2021, on-site work has been steadily increasing. In 2020, these actions, together with the other steps taken by the Group to respond to the pandemic, led to a reduction in activity at most train production plants and, to a lesser extent, at the services area, coupled with additional costs in seeking to cushion the impact of the pandemic. These effects, as well as the inefficiencies and incremental costs incurred by the Group in 2020, were recognised under operating income in the consolidated statement of profit or loss for 2020. Also in 2020 there were significant fluctuations in the exchange rates of the currencies of the main countries where the Group operates, with a significant impact on both earnings and translation differences. At 31 December 2021, the consolidated statement of profit or loss does not show any significant impacts due to the COVID-19 pandemic or any significant exchange rate fluctuations. In this regard, the Group's foreign currency exposure is similar to the level reported at the end of 2020.

As a result of the conditions and events to have arisen from COVID-19, there were no significant disputes with customers or suppliers during the period, and commercial activity and the acquisition of new orders have returned to relative normality.

Meanwhile, no contracts with customers have been terminated and the Group has been making force majeure notifications since March 2020 due to the impact that the pandemic could have on its ability to honour its contractual obligations, following the relevant procedures set out in the contracts for such force majeure events. The Group has remained in constant contact with customers and has arranged extensions to delivery milestones in proportion to the delay caused by the restrictions put in place in response to the pandemic in each country. The aim of these extensions is to avoid incurring penalties due to delays caused by the pandemic. While these negotiations have yet to be finalised in the case of certain contracts, the Group does not expect significant penalties to arise. Significantly, some customers have requested a lengthening of the delivery times to accommodate current levels of passenger traffic.

The Parent's directors believe that the swift deployment of the contingency plan, with personalised pandemic management, has enabled the CAF Group to significantly mitigate the impacts of the pandemic. The prospects of recovery within the railway transport and urban mobility sectors, the continued development of urban electromobility and the inherent sustainability of railway transport, among other factors, support the expectations of maintaining pre-pandemic levels of profitable growth and of improving sustainability ratings.

h) Climate change

In 2021, the Group made further progress in devising a framework for managing climate change risks and opportunities in the short, medium and long term. The Group is therefore analysing sector trends and the risks and opportunities associated with climate change at peer companies, identifying climate risks and opportunities for the Group, including the financial impact, and defining a methodology to monitor and control them accordingly.

The Group factors in both physical and transition risks when assessing possible negative deviations from the Group's objectives. Among the physical risks, it discriminates between acute and chronic risks, while among the transition risks a distinction is made between i) political and legal risks; ii) technological risks; iii) market risks; and iv) reputational risks. Along these lines, the Group identifies opportunities that could lead to a positive deviation from the CAF Group's objectives, such as more sustainable products and services and more efficient resources and energy sources, while also managing certain risks that could unlock benefits and bring added value to the organisation.

The work that the Group is carrying out in analysing the risks and opportunities associated with climate change and in measuring and setting targets to reduce greenhouse gas emissions is described at length in the "Climate Strategy" chapter of the Group's Non-Financial Information Statement — Sustainability Report. For financial reporting purposes, the Group does not consider that the process of analysing these risks and opportunities will have a significant impact on the financial statements.



3. ACCOUNTING PRINCIPLES AND POLICIES AND MEASUREMENT BASES APPLIED

The principal accounting policies used by the CAF Group in preparing its consolidated financial statements as at 31 December 2021 and 2020 were as follows:

a) Intangible assets

Goodwill

Goodwill is recognised as an asset when it arises in an acquisition for valuable consideration in the context of a business combination. Goodwill is allocated to the cash-generating units to which the economic benefits of the business combination are expected to flow and is not amortised. Instead, these cash-generating units are tested for impairment at least once a year using the methodology described in Note 3-c and, where appropriate, are written down.

Other intangible assets

Intangible assets (internal computer software developments and development projects for which there are no doubts as to their technical and commercial success) are measured at their acquisition cost or accumulated production cost applied in accordance with inventory measurement bases (Note 3-e).

Commercial relations, customer portfolio and trademarks arise mainly from business combinations (acquisitions of Solaris, EuroMaint, BWB, Rifer and Orbital) and are recognised initially at acquisition-date fair value, which is their deemed cost.

Other intangible asset items are amortised on a straight-line basis at rates based on the following years of estimated useful life:

	Years of estimated useful life
Commercial Relationships and Customer Portfolio	1.5 – 18
Patents, Licenses and Trademarks	20 – indefinite useful life
Development expenditure	3 - 8
Computer software and other	2 - 10

Development projects are amortised on a straight-line basis over five years from their acquisition or completion (Note 7).

b) Property, plant and equipment

Items of "Property, plant and equipment" are carried at cost revalued, where appropriate, pursuant to the applicable legislation, including Gipuzkoa Regulation 11/1996, of 5 December, and the surplus resulting therefrom was treated as part of the cost of these assets, in accordance with IFRSs and pursuant to the alternative accounting treatment provided for by IFRS 1, whereby the fair value at the date of transition is used as the deemed cost for certain specific assets.

The costs of expansion, modernisation or improvements leading to increased productivity, capacity or efficiency or to a lengthening of the useful lives of the assets are capitalised as a higher cost of the corresponding assets.

In-house work performed by the consolidated companies on items of property, plant and equipment is recognised at the related accumulated production cost allocated in accordance with inventory measurement bases (Note 3-e).



The items of property, plant and equipment are depreciated on a straight-line basis at rates based on the following years of estimated useful life:

	Years of estimated useful life
Buildings	25 – 50
Plant and machinery	3 – 10
Transport equipment (Leasing)	5 - 10
Other fixtures, tools and furniture	3 – 10
Other items of property, plant and equipment	5 – 20

To determine the depreciation of leasing transport items recognised as a result of bus contracts with repurchase option and whose income is recognised as an operating lease (Notes 3-f and 3-l), the residual value of the assets concerned —calculated as the estimated fair value at the repurchase date— is deducted from their value. These assets are depreciated over the life of the operating lease contracts.

In general, for items of property, plant and equipment that necessarily take a period of more than twelve months to get ready for their intended use, the capitalised costs include such borrowing costs as might have been incurred before the assets are ready for their intended use and which have been charged by the supplier or relate to loans borrowed specifically or generally directly attributable to the acquisition or production of the assets.

c) Impairment of assets

At each balance sheet date, the CAF Group reviews the carrying amounts of its non-current assets to determine whether there is any indication that those assets might have suffered an impairment loss. If any such indication exists, the recoverable amount of the asset is estimated in order to determine the extent of the impairment loss (if any). Recoverable amount is the higher of fair value less costs to sell and value in use. Value in use is deemed to be the present value of estimated future cash flows.

The recoverable amounts are calculated for each cash-generating unit, although in the case of property, plant and equipment, wherever possible, the impairment tests are performed individually for each asset.

If an impairment loss has to be recognised for a cash-generating unit to which all or part of an item of goodwill has been allocated, the carrying amount of the goodwill relating to that unit is written down first. If the loss exceeds the carrying amount of this goodwill, the carrying amount of the other assets of the cash-generating unit is then reduced, on the basis of their carrying amount, down to the limit of the highest of the following values: fair value less costs to sell; value in use; and zero.

Where an impairment loss subsequently reverses (not permitted in the specific case of goodwill), the carrying amount of the asset or cash-generating unit is increased to the revised estimate of its recoverable amount, but so that the increased carrying amount does not exceed the carrying amount that would have been determined had no impairment loss been recognised in prior years. A reversal of an impairment loss is recognised as income.

d) Financial instruments

In accordance with the classification criteria established by IFRS 9, the Group classifies its financial assets in the following categories:

Financial assets

The financial assets held by the Group are classified on the basis of the nature of the financial asset's contractual cash flows and the business model for managing its financial assets, in the following categories:

1. Financial assets at amortised cost

This category includes financial assets that are held for the purpose of collecting contractual cash flows and the contractual terms of the financial asset give rise on specified dates to cash flows that are solely payments of principal and interest on the principal amount outstanding.

These assets are initially recognised at fair value and are subsequently measured at amortised cost.

The Group calculates a loss allowance for expected credit losses taking as a reference the expected losses in the next 12 months, unless the credit risk has increased significantly, in which case the Group calculates the loss allowance taking as a reference the expected life of the financial instrument.

In order to calculate this impairment, the Group uses as reference the creditworthiness of the borrowers, which is estimated using information available in the market (ratings) and adjusted following a case-by-case analysis of the collection guarantees available.

The Group derecognises a financial asset when all the risks and rewards of ownership of the asset have been transferred to another entity or when the contractual rights to the cash flows from the asset expire. At 31 December 2021, the Group had derecognised receivables amounting to EUR 80,726 thousand (31 December 2020: EUR 89,180 thousand) as a result of non-recourse factoring agreements.

2. Financial assets measured at fair value through other comprehensive income



Equity instruments that the Group has made the irrevocable election to classify as financial assets at fair value through other comprehensive income are recognised in this category.

The financial assets included in this category are initially recognised at fair value including any transaction costs. These assets are subsequently measured at fair value through other comprehensive income. The cumulative gain or loss is not transferred to profit or loss on disposal of these equity instruments. Dividends are recognised under "Finance Income" in the consolidated statement of profit or loss.

The Group has designated all its investments in equity instruments as measured at fair value through other comprehensive income (Note 9).

3. Financial assets at fair value through profit or loss

Assets that do not meet the requirements to be included in either of the other two categories are included in this category. The financial assets included in this category are initially recognised at fair value which, in the absence of evidence to the contrary, is the transaction price, which is the fair value of the consideration given. Directly attributable transaction costs are recognised in consolidated profit or loss. After initial recognition, the assets in this category are measured at fair value through profit or loss.

Financial liabilities

Accounts payable are initially measured at fair value and subsequently measured at amortised cost using the effective interest rate. The Group derecognises financial liabilities when the obligations giving rise to them cease to exist.

The Group also had supplier payment management (reverse factoring) arrangements in effect with various financial institutions at 31 December 2021, amounting to EUR 56,928 thousand (EUR 38,166 thousand at 31 December 2020), of which EUR 15,717 thousand is recognised under "Trade and other payables – Suppliers" and "Trade and other payables – Other payables" in the consolidated balance sheet, as they are trade liabilities whose settlement is managed by financial institutions and for which the CAF Group has only assigned the management of payment, but remains the primary obligor for payment of the debts to the trade creditors concerned, with no change in the maturities and no further financial guarantees granted; and EUR 41,211 thousand is recognised under "Current financial liabilities – Bank borrowings and debt instruments and other marketable securities" in the consolidated balance sheet as they are reverse factoring facilities used by the Group as a financing alternative.

Borrowings are recognised initially at fair value less the transaction costs incurred. They are subsequently measured at amortised cost, and any difference between the funds obtained (net of the costs required to obtain them) and the repayment value is recognised in the statement of profit or loss over the term to maturity of the debt using the effective interest method.

The Group only derecognises financial liabilities when the obligations giving rise to them are cancelled, eliminated or expire.

Derivative financial instruments

The Group uses derivative financial instruments to hedge the foreign currency risk to which its project contracts and certain investments in investees are exposed, and to hedge the interest rate risk arising from loan drawdowns (Notes 5 and 17).

The fair value of the derivative financial instruments was calculated including the credit risk, the entity's own credit risk for liability derivative financial instruments, and the counterparty's credit risk for asset derivative financial instruments.

The Group reviews the conditions for a financial derivative to qualify for hedge accounting to ensure that such conditions are met, i.e.: (1) it hedges one of the following three types of risk: fair value hedge, cash flow hedge or hedge of a net investment in a foreign operation; (2) it effectively eliminates any risk inherent to the hedged item or position throughout the projected term of the hedge; and (3) there is suitable documentation to evidence that the financial derivative was arranged specifically to hedge certain balances or transactions and how it was intended to achieve and measure the effectiveness of the hedge, provided that this was consistent with the Group's risk management policy.

The CAF Group has defined financial risk management objectives and policies which set forth, in writing, the policy in respect of the arrangement of derivatives and hedging strategy.

These financial instruments are initially recognised at acquisition cost. The changes in the fair value of the derivative financial instruments that were designated and effective as hedges are subsequently recognised as follows:

- In fair value hedges, the gains or losses arising on both the hedging instrument and the hedged item attributable to the type
 of risk being hedged are recognised directly under "Financial Loss" in the accompanying consolidated statement of profit or
 loss. The Group recognises as fair value hedges the hedges arranged for construction work when the necessary conditions
 are met for hedges of this nature (existence of a firm commitment).
- In cash flow hedges, the gains or losses attributable to the effective portion of the hedging instrument are recognised temporarily in equity under "Valuation Adjustments - Hedges". This method is used by the Group to hedge projects in which the hedged risk is not a firm and signed commitment but rather a highly probable forecast transaction, and for interest rate hedges. To the extent that a highly probable transaction gives rise to a firm commitment, the amounts previously recognised in equity are reclassified to profit or loss.



• In hedges of net investments in foreign operations, the gains or losses attributable to the portion of the hedging instrument qualifying as an effective hedge are recognised temporarily in equity under "Translation Differences".

Fair value measurements of financial assets and liabilities are classified according to the following hierarchy established in IFRS 13:

- · Level 1: quoted prices in active markets for identical assets or liabilities.
- Level 2: inputs other than quoted prices included within Level 1 that are observable for the asset or liability, either directly (i.e. as prices) or indirectly (i.e. derived from prices).
- · Level 3: inputs for the asset or liability that are not based on observable market data.

The detail of the CAF Group's assets and liabilities measured at fair value according to the levels indicated above at 31 December 2021 and 2020 is as follows (in thousands of euros):

2021

	Level 1	Level 2	Level 3	Total
<u>Assets</u>				
Equity instruments (Note 9-b)	-	-	24,465	24,465
Derivatives (Note 17)	-	83,885	<u>-</u>	83,885
Other financial assets (Note 13)	86,078	-	<u>-</u>	86,078
Total assets	86,078	83,885	24,465	194,428
<u>Liabilities</u>				
Derivatives (Note 17)	-	105,639	<u>-</u>	105,639
Other financial liabilities (Note 15)	-	-	10,116	10,116
Total liabilities	-	105,639	10,116	115,755

2020

	Level 1	Level 2	Level 3	Total
<u>Assets</u>				
Equity instruments (Note 9-b)	-	-	25,228	25,228
Derivatives (Note 17)	-	57,325	=	57,325
Other financial assets (Note 13)	61,097	-	=	61,097
Total assets	61,097	57,325	25,228	143,650
<u>Liabilities</u>				
Derivatives (Note 17)	-	62,618	=	62,618
Other financial liabilities (Note 15)	-	-	7,988	7,988
Total liabilities	-	62,618	7,988	70,606

The fair value of the derivative financial instruments was calculated using mainly variables based on observable market data (year-end exchange rates and yield curves).

To calculate the fair value of equity instruments, the Group uses appropriate measurement techniques based on the circumstances and on the volume of inputs available for each ownership interest, attempting to maximise the use of relevant observable inputs. These investments were measured at fair value using the business model of each one and the contractual terms and conditions thereof, assessing different scenarios and using discount rates checked with independent experts (Note 9-b).

e) Inventory measurement bases

Raw materials and other supplies and goods held for resale are measured at the lower of average acquisition cost or net realisable value.

Work in progress and finished and semi-finished goods are presented net of costs already settled as described in Note 3-f and are measured as follows:

- Materials and expenses allocated to each project: at the average acquisition or production cost.
- Processing costs: based on standard hourly absorption rates for labour and direct and indirect production overheads, which
 do not differ significantly from actual hourly rates.
- · For inventories that require a period of more than twelve months to be ready for sale, cost includes borrowing costs.

f) Recognition of contract revenue and profit

The Group's main sources of revenue are formalised through contracts and orders accepted by customers which may include, individually or in combination, the following goods and services which are identified as separate performance obligations:

- · Supply of train fleet
- · Supply of bus fleet



- Maintenance of train and bus fleets (manufactured by the CAF Group or third parties) during their useful life (estimated on average at 10 years for buses and 25-30 years for trains), or in shorter periods of time depending on the customer's maintenance strategy.
- · Refurbishment of customer-owned trains
- · Civil works that include integrated engineering solutions for railway systems and infrastructure in general.
- · Signalling systems
- Sale of train and bus equipment and components: traction equipment, wheelsets, reductions gearboxes and spare parts in general.

The main characteristics of each of these are described below, grouped according to how the performance obligations are met:

f.1) Performance obligations that are fulfilled over time

* Construction of trains and traction equipment

Revenues from performance obligations for the construction of trains and traction equipment relate to rolling stock and other items specifically negotiated with customers on the basis of mutually agreed technical terms and conditions through a prior specification sheet as part of an offer. CAF therefore designs and manufactures vehicles tailored to the individual needs of each customer. Along with the delivery of the trains and traction equipment, the same performance obligation being considered, it is customary to deliver what are known as fleet parts (or strategic spare parts) and equipment for the maintenance workshops so that the customer can ensure, at all times, the availability of all trains in operation.

Trains and traction equipment are built as soon as the contract is signed, starting with the design and ending with the contractually established warranty period, once the trains have been made available to the customer.

These obligations are met throughout the life of the contract, from signature to completion of the various agreed obligations, as the trains are built to the technical specifications agreed individually with each customer. Additionally, the contracts include cancellation clauses that provide for the right to be paid for the work completed to date.

The technical specifications of the trains and traction equipment, with specific designs to suit each customer's needs, making it more difficult to find an alternative use for the trains and equipment in the event of contract cancellation, as the Group would have to incur significant costs to adapt them to other customers, assuming they are not downright incompatible.

This type of performance obligation also includes a warranty period that is not a differentiated service, but is there to ensure the proper functioning of the trains. These are industry-standard warranties and feature standard terms and conditions in accordance with the legal requirements of each country in which the Group operates. The Group estimates the related provision for future warranty claims based on historical information on warranty claims, as well as recent trends that may suggest that past cost information may differ from the cost of future claims.

This type of performance obligation usually takes more than a year to complete, and advance payments are often received from customers. Invoicing and payment schedules depend on the degree of performance of each project and invoicing milestones take place during the main phases of the projects (signing of the contract, approval of the design, launching of orders to suppliers, delivery of the first unit, mass delivery of units, delivery of warranty, etc.). In the initial stages of a project (contract signature, design approval, orders delivered to suppliers, delivery of initial units) it is common for billing milestones to exceed recognised revenues, while as the project progresses and moves into delivery phases, revenues typically exceed cumulative billing until the deliveries are made and the train warranty period ends and there is no longer any significant financing component to the project. In addition, the price introduces an element of variability and the customer may establish penalties depending on the fulfilment of delivery milestones, which may therefore modify the likely price of the transaction.

In this type of contract, it is common to include an option to purchase additional units, the price of which may vary depending on when the option is exercised. In this case, the CAF Group identifies each set of units as a separate obligation, recognising the original contract and, if applicable, the option exercised separately.

For train and traction equipment construction contracts, the Group generally recognises revenue and profit for each contract based on the estimated measure of progress of the contract, calculated as a percentage of the number of hours assigned to the contract out of the total hours budgeted.

Once the projected profit or loss on each contract has been determined, the Group applies the following correcting coefficients to determine actual profit or loss and revenue:

- With a measure of progress of between 0% and 10%, no profit or revenue is recognised, in order to take into account the initial margin of uncertainty in the contracts in the long term.
- From 10% onwards, a percentage of profit and revenue equal to the percentage of contract completion is recognised.

* Contracts for the construction of civil works, signalling and engineering services



In this type of performance obligation, the CAF Group agrees upon an integral system solution with the customer; one that includes civil works and building, electrification, signalling, communications and other systems, which encompasses the preliminary design, supply management, construction and commissioning of both railway systems and infrastructure in general so as to provide a solution tailored to the specific needs of the customer.

These contracts include a warranty period that is not a differentiated service, but relates to the proper functioning of the construction or service. They are industry-standard warranties and feature standard terms and conditions in accordance with the legal requirements of each country in which the Group operates. Meanwhile, the Group has similar warranties in place with its main subcontractors and therefore no significant warranty provisions are recorded.

The term of these contracts is usually more than one year. In these cases, billing and payment schedules are pegged to the achievement of various project milestones and the degree of project completion and do not differ significantly from the revenues recognised. Therefore, there is no significant financing component.

Revenue and profit or loss on civil works, signalling and engineering services contracts are recognised by reference to the estimated measure of progress of the contract, calculated on the basis of the costs incurred compared with the total budgeted costs.

The CAF Group analyzes for each contract the applicable regulatory framework for unilateral cancellations, in order to guarantee the right to be paid for the services rendered to date at price that reflects the cost plus margin incurred.

* Maintenance contracts

The CAF Group provides maintenance services for trains, buses and systems, in relation to material delivered by both CAF and other manufacturers. The duration of maintenance contracts varies, depending on the customer's specific needs and maintenance strategy.

These revenues are established on the basis of fees that are negotiated in each contract, with revenues recognised over the life of the contract on the basis of the method that best reflects the percentage of progress made at the relevant time. In the case of multi-year projects with monthly invoicing where the resources used to render the service are linear, it is assumed that the invoicing is equivalent to revenues, in the absence of a significant financing component.

However, in those maintenance contracts where the resources to perform the service are not linear (mainly when major overhauls or repair work are required) the cost to be incurred in each of them is estimated and the income is from the billings is deferred to the periods in which the major repair work is to take place. The resulting difference is recorded as either non-current or current "Liabilities under contract", depending on whether the major repair work is expected to be performed within a period of more or less than 12 months, respectively.

f.2) Performance obligations that are fulfilled at a specific point in time

* Sales of buses

CAF Group sells a wide range of diesel, electric, hydrogen and hybrid buses for urban transport.

This type of contract involves the manufacture of products which, depending on the type of customer, require small modifications that do not deviate significantly from the technical specifications. The asset is not transferred until actual delivery to the customer, whereupon the revenue is recognised. A delivery period is stipulated in the contractual conditions, and penalties may be imposed in the event of late delivery. In the event that the customer refuses to accept the buses at time of delivery for technical or other reasons, the CAF Group does not recognise the revenue until the buses are formally accepted.

The Group also undertakes to provide a warranty period for the buses, in accordance with the law and industry practice, without taking into account required maintenance work and normal product wear and tear. Management estimates the related provision for future warranty claims based on historical information on warranty claims, as well as recent trends that may suggest that past cost information may differ from the cost of future claims.

These contracts come with a short performance period, with invoicing to the customer being chiefly linked to the time of acceptance of the buses by the customer. As a result, there is no significant financing component.

In certain bus contracts there are repurchase options (buybacks) in which a case-by-case analysis is performed to determine whether control has been transferred to the customer. Such contracts can be performed as an obligation to repurchase the asset (forward contract), or as an obligation to repurchase the asset at the customer's request (put option).

The transfer criterion in these cases is based on whether or not the customer has a significant economic incentive to exercise that right. If it is considered that the customer has a significant economic incentive to exercise that right, the entity shall account for the revenue as an operating lease over the term of the transaction until the date of the repurchase option (Notes 3-I and 21).

The main factor taken into consideration in order to conclude as to whether there is an economic incentive for the client is the relationship of the repurchase price to the expected market value of the bus at the date of the repurchase.



If it is concluded that the customer does not have a significant economic incentive to exercise its right, the revenue is recognised as if it were the sale of a product with a right of return. In this case, a large proportion of the revenue is recognised when the bus is delivered. Also, a liability for the amount to be returned to the customer and an asset for the right of return are recognised in the consolidated balance sheet. If finally the bus is not returned at the right date, the Group recognises the liability as revenue and the asset as an expense (Note 21).

* Wheel sets, spare parts and minor refurbishments

The Group also sells other products such as assembled axles, wheels and reduction gearboxes for the railway market and other spare parts for both rolling stock and buses. It also provides refurbishment services upon the customer's request. In these cases, the Group recognises the revenue when the customer takes control of the asset and the performance obligation is fulfilled.

f.3) Common aspects

Potential losses on contracts are recognised in full when they become known or can be reliably estimated.

The Group only recognises income arising from claims or contract scope modifications once the customer has accepted the claim and there is evidence of such acceptance in the form of a contractual amendment or similar legal document.

Based on the revenues realised, the projected profit or loss on each contract and the measure of progress, inventories are derecognised with a charge to the related heading of the consolidated statement of profit or loss and with a credit to "Inventories" on the asset side of the consolidated balance sheet (Note 11).

Income from financial assets

Interest income from financial assets is recognised using the effective interest method and dividend income is recognised when the shareholder's right to receive payment is established. In any case, interest and dividends from financial assets accrued after the date of acquisition are recognised as income in the consolidated statement of profit or loss.

g) Consolidated balance sheet balances relating to revenue recognition

Unlike the method used to recognise revenue from contracts, the amounts billed to the customer are based on achievement of the milestones established in the contract. The difference between revenue recognised on each project (Note 3-f) and the amount billed for the project is recognised as follows:

- If the difference is positive, "Contract Assets" under "Trade and Other Receivables Trade Receivables for Sales and Services" (Note 12).
- If the difference is negative, "Contract Liabilities" under "Trade and Other Payables Other Payables" and "Other non-current assets" (Note 12).

h) Current/Non-current classification

Items are classified under "Current Assets" and "Current Liabilities" (contract assets, contract liabilities and short-term provisions) which may be realised or settled in more than twelve months, since they form part of the Group's normal cycle as established in the applicable legislation. Considering the items as a whole, the directors' estimates indicate that the current assets will be realised essentially in the short term and, in any event, the current liabilities to be settled in more than twelve months exceed the current assets that would be realised in more than twelve months (Notes 12 and 20).

i) Government grants

The Group companies recognise government grants received as follows:

- Grants related to assets are recognised at the amount granted, as a reduction of the value of the subsidised asset when they
 are definitively granted and are credited to profit or loss in proportion to the period depreciation on the assets for which the
 grants were received.
- · Grants related to income are recognised in profit or loss when they are definitively granted.

j) Post-employment benefits

The consolidated Group companies' legal and contractual obligations to certain of their employees in relation to supplementary retirement and death benefits are met through premiums under defined benefit plans to external funds deposited, or in the process of being externalised, at independent insurance companies. The contributions made in 2021 for various groups of employees amounted to EUR 7,213 thousand (2020: EUR 7,679 thousand). The impact of these obligations on the consolidated statement of profit or loss for 2021 amounted to EUR 7,512 thousand (2020: EUR 5,146 thousand) with a charge to "Staff costs". In 2021 a net actuarial loss of EUR 2,788 thousand arising from changes in the actuarial assumptions was recognised directly in equity (2020: a net actuarial loss of EUR 2,482 thousand).

In accordance with the accrual basis of accounting, at 31 December 2021 the Group recognised a current asset of EUR 820 thousand and a current liability of EUR 3,811 in the consolidated balance sheet, calculated by an independent valuer, being such amount the difference between the present value of the defined benefit obligations accrued and the fair value of the assets



qualifying as plan assets (31 December 2020: current assets of EUR 280 thousand and liability of EUR 721 thousand). The future modifications to the obligations assumed will be recognised in the consolidated profit or loss for the related years (Notes 15 and 23).

In the assumptions applied in the actuarial study performed by an independent third party, the future obligations were discounted at a market rate, taking into account salary increases similar to those made in the past.

In addition, in accordance with the applicable collective bargaining agreement, the Parent contributes 2.3% of the annual contributions (same percentage as in 2020) for all its employees from certain locations to an employee benefit entity (Notes 23, 24 and 25).

Lastly, certain subsidiaries have other obligations to their employees pursuant to the legislation in the countries in which they are located, and the related provisions at 31 December 2021 were recognised under "Non-current Provisions" and "Current Provisions" for EUR 8,352 thousand and EUR 3,105 thousand, respectively (31 December 2020: EUR 7,408 thousand and EUR 3,401 thousand, respectively) (Note 20).

k) Income tax

The expense for income tax and other similar taxes applicable to the foreign consolidated entities are recognised in the consolidated statement of profit or loss, except when it results from a transaction the result of which is recognised directly in equity, in which case the related tax is also recognised in equity.

Deferred tax liabilities are recognised for all taxable temporary differences, unless, in general, the temporary difference arises from the initial recognition of goodwill. Also, deferred tax assets are recognised for tax loss and tax credit carryforwards and temporary differences to the extent that it is considered probable that the consolidated companies will have sufficient taxable profits in the future against which the deferred tax assets can be utilised, which at the consolidated CAF Group are deemed to be those that will be earned in the period covered by its backlog.

Deferred tax assets and liabilities are classified as non-current assets and liabilities.

I) Leases

The Group as lessee

At inception of a contract, the Group assesses whether the contract is, or contains, a lease. The Group recognises a right-of-use asset and a corresponding liability for all lease contracts that do not qualify as current leases (those with a maximum term of 12 months from the commencement date) or low value leases (based on the IFRS value of USD 5,000). In such cases, the Group recognises the lease payments as an operating expense on a straight-line basis over the lease term.

In relation to the contracts identified, the Group has analysed whether they comply with the relevant requirements under IFRS for them to be recognised as leases, i.e:

- (a) There must be an identified asset (either individualised or a "distinct portion" thereof) over which, in accordance with the terms of the contract, there is a right to direct the use of the asset.
- (b) The use of the asset must grant the right to obtain substantially all the economic benefits from using the asset during the lease term.

The leases subject to this new standard relate mainly to commercial buildings, as well as various items of machinery for use in warehouses.

Lease liabilities are initially measured at the present value of the lease payments due at the initial date, discounted using the Group's incremental borrowing rate, as required by the standard, given the difficulty in determining the implicit interest rate on leases. A specific rate has been used in this regard for each lease contract, depending on the country where the company party to the contract is located and the terms of the contracts.

The lease payments included in the calculation are as follows:

- · Fixed lease payments (net of any incentives from the lessor).
- Amounts expected to be payable under residual value guarantees.
- The exercise price of a purchase option if the lessee is reasonably certain to exercise that option.
- Payments of penalties for terminating the lease, if the lease term reflects the lessee exercising an option to terminate the lease.

The lease liability is subsequently measured by increasing its carrying amount to reflect the interest on the liability (using the effective interest method) and reducing the carrying amount to reflect the lease payments made. The repayment of lease liabilities is presented as cash flows from financing activities in accordance with IFRS 16.



The Group remeasures its lease liability (and makes the corresponding adjustment to the right-of-use asset) when:

- There is a change in the lease term or the assessment of an option to purchase the underlying asset, in which case the lease liability is remeasured using a revised discount rate.
- There is a change in future lease payments resulting from a change in an index or a change in the residual value, in which case the lease liability is recalculated using an unchanged discount rate.
- A lease is modified and is not considered to be a separate lease, in which case the lease liability is remeasured using the new lease term and a revised discount rate.

The right-of-use asset consists of: the amount of the initial measurement of the lease liability; any lease payments made before the commencement date, less any lease incentives received; and any initial costs. This asset is subsequently measured at cost less any accumulated depreciation and impairment.

Right-of-use assets are depreciated on a straight-line basis over the term of the contract and are subject to impairment. If the asset reflects the value of the purchase option, the depreciation period will be the useful life of the leased asset. Depreciation begins at the commencement date of the lease.

· The Group as lessor

The Group acts as lessor in certain bus contracts (Note 3-f). Leases in which the contract establishes that the risks and rewards of ownership are transferred to the lessee are classified as finance leases, and all others are classified as operating leases.

Operating lease income is recognised on a straight-line basis over the lease term, less the repurchase option price. The initial direct costs incurred in negotiating and entering into the operating lease are added to the carrying amount of the leased asset and recognised on a straight-line basis over the lease term.

m) Administrative concessions

Concessions represent arrangements between a public sector grantor and CAF Group companies to provide public services such as preventative, corrective and inspection services for various railway lines through the operation of infrastructure. Revenue from providing the service may be received directly from the users or, sometimes, through the concession grantor itself, which regulates the prices for providing the service.

The concession right generally means that the concession operator has an exclusive right to provide the service under the concession for a given period of time, after which the infrastructure assigned to the concession and required to provide the service is returned to the concession grantor, generally for no consideration. The concession arrangement must provide for the management or operation of the infrastructure. Another common feature is the existence of obligations to acquire or construct all the items required to provide the concession service over the concession term.

These concession arrangements are accounted for in accordance with IFRIC 12, "Service Concession Arrangements". In general, a distinction must be drawn between two clearly different phases: the first in which the operator provides construction or upgrade services which are recognised as intangible or financial assets by reference to the stage of completion pursuant to IFRS 15 "Revenue from Contracts with Customers", and a second phase in which the operator provides a series of maintenance or operation services for the aforementioned infrastructure, which are recognised in accordance with the same standard.

An intangible asset is recognised when the demand risk is borne by the operator and a financial asset is recognised when the demand risk is borne by the grantor, since the operator has an unconditional contractual right to receive cash for the construction or upgrade services. Finance income arising from measurement of the financial asset of concessions at amortised cost is recognised under "Revenue" in the consolidated statement of profit or loss. Since they meet the required conditions, the concessions recognised by the Group (Note 9) are classified as financial assets.

n) Provisions and contingent liabilities

When identifying obligations, the Parent distinguishes between:

- Provision: a present obligation (legal or constructive) as a result of past events when it is probable that an outflow of resources embodying economic benefits will be required to settle the obligation and a reliable estimate can be made of the amount of the obligation.
- Contingent liability: a possible obligation that arises from past events and whose existence will be confirmed only by the
 occurrence or non-occurrence of one or more future events beyond the Group's control; or possible obligations whose
 occurrence is unlikely or whose amount cannot be reliably estimated.

Provisions are recognised when it is probable that the obligation will have to be settled and the amount can be measured reliably. Contingent liabilities are not recognised and are only reported in the consolidated financial statements, except for those arising from business combinations.

Provisions are recognised on the basis of the best estimate of the expenditure that will be required to settle the present obligation at the reporting date. Provisions are fully or partially reversed when they cease to exist or when the obligations are reduced, respectively.



Provisions for guarantees are recognised when the significant risks and rewards of a project are transferred to the customer.

Expected losses on onerous contracts are recognised when the best estimate of total contract costs exceeds the expected contract revenue.

Provisions are discounted to reflect the present value of expected expenses where the effect of the time value of money is material.

4. DISTRIBUTION OF THE PROFIT OF THE PARENT

The proposed distribution of the profit for 2021 that the Parent's directors will submit for approval by the shareholders at the Annual General Meeting is as follows:

Distribution	Thousands of Euros
Distributable profit	
Profit for the year	47,768
Distribution	
To dividends	34,281
Voluntary reserves	13,487

Of the amount set aside for dividends, interim dividends totalling EUR 13.7 million were approved on 6 October 2021 and are recognised under "Interim dividend" in equity in the accompanying consolidated balance sheet.

The interim liquidity statement drawn up by the directors on 6 October 2021 in accordance with legal requirements, showing sufficient liquidity for the distribution of dividends, was as follows:

	Thousands of Euros
Profit for the year	21,772
Reserves to be posted	-
Distributable profit	21,772
Proposed interim dividend	13,712
Cash liquidity	333,752
Undrawn lines of credit	300,500
Total liquidity	634,252

5. FINANCIAL RISK MANAGEMENT

The CAF Group is exposed to various risks inherent to the activities it carries on and to the various countries and markets in which it operates, which may prevent it from meeting its objectives.

These risks include financial risks: market risk (inter alia: foreign currency risk, interest rate risk and commodity price risk), credit risk, liquidity risk and financing risk.

The financial risk management policy adopted by the CAF Group focuses on managing the uncertainty of financial markets and aims to minimise the potential adverse effects on the achievement of the Group's objectives.

The Group's Financial Department identifies, analyses, assesses and defines the treatment, and performs the monitoring and control, of the financial risks in accordance with the General Risk Management and Control Policy and the specific policies for the management of financial risk established by the Board of Directors.

a) Market risk

The CAF Group manages market risk in accordance with the principles set out in the Market Risks Policy.

a.1) Cash flow and fair value interest rate risk

The interest rate risk arises from the possibility that changes may occur in the value of the Group's financial assets and liabilities as a result of changes in market interest rates. In accordance with the policy, financing transactions are performed under appropriate cost, terms and risk terms and conditions, considering at all times optimal use of the various instruments and sources of financing. Specifically, the Group sets an objective, to the extent permitted by the markets, of maintaining a borrowing structure balanced between fixed and floating interest rates (usually Euribor) the goal of which is to maintain an adequate balance between the cost of financing and the risk of changes in interest rates.

In this regard, a significant portion of the financial debt at 31 December 2021 related, on the one hand, to the concessions obtained in Brazil and Mexico (Notes 9 and 16), and, on the other, to the Parent's debt for the financing of its activity, the debt relating to the Solaris Group, and the debt relating to other Group companies.

The exposure to interest rate risk of the Group's borrowings at 31 December 2021 and 2020 is as follows (Notes 16 and 17):



		Millions of Euros							
			31/1	2/21			31/	/12/20	
	Principal		Perma	anent			Perm	anent	
	Indexes	Variable	With insurance contract	Without insurance contract	Total	Variable	With insurance contract	Without insurance contract	Total
Ctrens - BNDES	TJLP	71.4	-	-	71.4	84.3	-	-	84.3
Provetren – Bank union	LIBOR	41.5	-	-	41.5	9.0	48.0	-	57.0
The Parent (CAF, S.A.)	EURIBOR	253.6	25.0	372.5	651.1	267.0	25.0	348.1	640.1
CAF Investment Projects, S.A.U. Solaris Group	EURIBOR EURIBOR+	19.9	-	-	19.9	19.9	-	-	19.9
•	WIBOR	171.1	-	-	171.1	164.3	-	-	164.3
Other Group companies		1.6	-	-	1.6	12.0	-	-	12.0
Total		559.1	25.0	372.5	956.6	556.5	73.0	348.1	977.6

Taking into consideration the balance at 31 December 2021 and 2020, if the average of the market-tied interest rates of third-party borrowings had been 100 basis points higher, with all other variables remaining constant, and considering the hedging policies described above, the finance costs arising from the financial debt would have risen by approximately EUR 5,591 thousand and EUR 5,565 thousand, respectively.

The fair value of the Group's fixed-rate debt does not differ significantly from its carrying amount.

In addition, the Group and those companies accounted for using the equity method arranged various swaps related to the nominal value of their financial debts. In the event of a 100 basis point increase in the interest rates to which these swaps are referenced, the positive impact on "Other comprehensive income – Hedging transactions" in the accompanying consolidated balance sheet would be EUR 6,980 thousand.

a.2) Foreign currency risk

The various CAF Group companies operate on an international stage and, therefore, are exposed to foreign currency risk in their foreign currency transactions (currently the US dollar, the Brazilian real, the pound Sterling, the Polish zloty, the Swedish krona, the Australian dollar, the Saudi riyal, the Mexican peso, the Japanese yen, the Colombian peso, the New Zealand dollar, the Israeli shekel, the Turkish lira, the Canadian dollar, the Taiwanese dollar and the Hungarian florin, among others).

The foreign currency risk to which the Group is exposed as a result of its operations in the international sphere is managed in accordance with the Market Risks Policy, which envisages various strategies aimed at reducing that risk, such as, for example, the arrangement of financial or natural hedges, ongoing monitoring of exchange rate fluctuations and other complementary measures.

In line with the principles of this policy, as a general rule the Group transfers to third parties, provided that the cost is reasonable, the foreign currency risk associated with its contracts denominated in currencies other than the functional currency. The hedges are intended to avoid the impact of currency fluctuations on the various contracts entered into, so that the Group's results present fairly its industrial and services activity.

The impact on the consolidated statements of profit or loss for 2021 and 2020 of a 10% depreciation of the following currencies against the euro, considering the closing exchange rate at 31 December and the currency forwards arranged (Note 17), would be as follows:

	Thousands of Euros					
Currency	20	21	2020			
Currency	Exposure Gain/ (Loss)		Exposure	Gain/ (Loss)		
Brazilian real	32,968	(3,297)	23,480	(2,348)		
Pound sterling	(3,588)	359	3,491	(349)		
Mexican peso	14,225	(1,422)	19,420	(1,942)		
Polish zloty	(38,989)	3,899	(44,940)	4,494		
New Taiwan dollar	-	-	36,667	(3,667)		

The exchange rate fluctuation corresponding to the Polish zloty would have an opposite sign effect on the net investment in a foreign operation denominated in this currency. The sensitivity of the consolidated statement of profit or loss to the other foreign currencies was not significant.

At 31 December 2021 and 2020, the Group was exposed to the foreign currency risk on the net investment in those subsidiaries whose functional currency is not the euro, except in the case of the US dollar, the exposure to which is partially hedged.

The detail of the equivalent value in thousands of euros of the assets and liabilities of the subsidiaries with functional currencies other than the euro at 31 December 2021 and 2020 is as follows:



	Countervalue in Thousands of Euros						
Currency	31/12/21			31/12/20			
	Assets	Liabilities	Net exposure	Assets	Liabilities	Net exposure	
Chilean peso	16,734	14,276	2,458	17,686	15,730	1,956	
Mexican peso	218,299	166,186	52,113	163,138	143,711	19,427	
Brazilian real	282,108	167,596	114,512	305,672	174,303	131,369	
US dollar (Note 3-d) (*)	395,860	172,358	39,048	427,916	209,076	44,676	
Pound sterling	199,075	139,622	59,453	146,154	93,249	52,905	
Algerian dinar	2,573	453	2,120	3,019	940	2,079	
Turkish lira	3,750	2,375	1,375	2,888	1,357	1,531	
Indian rupee	8,585	435	8,150	8,166	544	7,622	
Australian dollar	100,474	98,676	1,798	54,298	53,284	1,014	
Saudi riyal	51,713	27,891	23,822	31,240	22,441	8,799	
New Zealand dollar	7,844	4,168	3,676	11,209	8,238	2,971	
New Taiwan dollar	7,238	674	6,564	11,366	5,364	6,002	
Mauritian rupee	3,295	1,712	1,583	4,555	3,469	1,086	
Polish zloty	690,811	429,110	261,701	720,919	480,257	240,662	
Swiss franc	8,329	5,791	2,538	9,215	5,510	3,705	
Norwegian krone	6,549	8,582	(2,033)	6,165	8,681	(2,516)	
Swedish krona	250,680	209,151	41,529	215,182	164,241	50,941	
Other	33,228	29,294	3,934	24,359	21,880	2,479	
Total	2,287,145	1,478,350	624,341	2,163,147	1,412,275	576,708	

^(*) At 31 December 2021, there were hedges of net investments in foreign operations (Note 17) amounting to EUR 184,454 thousand, applying the year-end exchange rate (31 December 2020: EUR 174,164 thousand).

In the event of a 10% appreciation or depreciation of all the foreign currencies, the pre-tax impact on the Group's equity would amount to EUR 62,434 thousand at 31 December 2021 (31 December 2020: EUR 57,671 thousand).

The detail of the main foreign currency balances of subsidiaries according to the nature of the items comprising them is as follows:

	Countervalue in Thousands of Euros					
Nature of the balances	31/1:	2/21	31/12/20			
	Assets	Assets Liabilities		Liabilities		
Goodwill	101,969	-	102,568	-		
Other intangible assets	144,203	-	152,026	-		
Property, plant and equipment	201,651	-	203,970	-		
Non-current financial assets and deferred tax assets	458,794	-	450,562	-		
Other non-current assets	5,129	-	6,592	-		
Inventories	434,570	-	399,535	-		
Trade and other receivables	619,327	-	612,590	-		
Other current assets	155,088	-	92,363	-		
Cash and cash equivalents	166,414	-	142,941	-		
Non-current liabilities	-	565,946	=	533,239		
Current liabilities	-	912,404	-	879,036		
Total	2,287,145	1,478,350	2,163,147	1,412,275		

a.3) Commodity price risk

For the most significant commodities, the Group's orders are placed and prices closed when each new project commences. The risk of a rise in commodity prices having an adverse effect on the contractual margins is thus hedged.

b) Credit risk

The Group's accounts receivable and work in progress relate to customers located in different countries. Most railway contracts include progress billings.

The Group's standard practice is to hedge against certain risks of termination or default associated with export contracts by taking out export credit insurance policies, pursuant to the rules in the OECD Consensus concerning instruments of this nature. The decision on whether or not to hedge is taken on the basis of the type of customer and the country in which it operates.

At 31 December 2021 and 2020, the Group had insured a portion of its accounts receivable from customers in certain countries abroad, taking into account the risk of each of them, through credit insurance policies (Note 12).

c) Liquidity and financing risk

As determines the Liquidity and Financing Policy, prudent liquidity and financing risk management entails maintaining sufficient cash, marketable securities and available funds to cover all the Group's financial obligations fully and effectively (Notes 14-h and 16).

The CAF Group manages liquidity and financing risk using the following mechanisms:



- Seeking and selecting business opportunities with the highest possible level of self-financing, within existing market
 conditions, for each of the contracts. In vehicle manufacturing projects of an average term of approximately three years, the
 milestones for billing and executing the work may not be in the same timeframe, which may result in financial resources being
 consumed.
- Implementing and maintaining an active working capital management policy through ongoing monitoring of compliance with billing milestones for each project commissioned.
- Maintaining a strong short-term liquidity position.
- · Maintaining surplus undrawn credit balances.

d) Brexit: impact on financial risks

The emergence of Brexit in June 2016 gave rise to the need to conduct an analysis of its consequences and its impact of various lines of business. The main activities of the CAF Group in the United Kingdom relate to the supply of trains, maintenance services and engineering services. The year 2020 was the Brexit transition period, in which the framework of the new relationship between the UK and the European Union was negotiated.

On 24 December 2020, the European Union and the UK reached a Trade and Cooperation Agreement, with effect from 1 January 2021. This agreement has allowed the Group to continue operating normally in the businesses that it runs in the UK and, therefore, it has not had a significant impact on these consolidated financial statements. In any case, throughout 2021 the Company continued to monitor and control the various measures and action plans put in place to mitigate the consequences of Brexit. The most significant measures focus on: i) reducing the operational risks of projects due to the impact of changes in customs procedures and/or tariffs by defining import conditions and appraising advance payment requirements at customs; ii) reducing the movement of people under the various scenarios and reviewing the need to issue visas for the UK; and iii) reviewing global insurance coverage that includes the UK. These measures and action plans will remain in force throughout 2022.

6. SEGMENT REPORTING

a) Basis of segmentation

Segment reporting on the CAF Group in the accompanying consolidated financial statements is structured as follows:

- · By business unit, distinguishing between the "Rolling Stock" and the "Buses" operating activities.
- Information based on the Group's geographical location and products and services group is also included.

b) Basis and methodology for segment information

Segment revenue and expenses relate to those directly attributable to the segment and, accordingly, do not include interest, dividends or gains or losses arising from the disposal of investments or on debt redemption or repayment transactions. Segment assets and liabilities are those directly related to the segment's operating activities or to the ownership interests in companies engaged in that activity.

In accordance with the basis for primary segment reporting set forth in IFRSs (IFRS 8 "Operating Segments"), the CAF Group considered the two business units operated by it as its primary segments, since it considers that its organisational and management structure and its system of internal reporting to its managing and executive bodies are such that the risks and returns are affected predominantly by the fact that its operations are performed in one or the other business area, taken to be all of the related products and services. Accordingly, the segmentation is made up of the CAF Group's identifiable components that are subject to risks and returns that are different from those of components operating in other economic environments.

Therefore, the Group defined the following segments, which it considers fulfill the internal consistency requirements with regard to the similarity of their economic conditions, policies or the risks arising from the applicable regulations, exchange rates or proximity of activities and are differentiated with respect to the other segments for the same reasons:

- · Rolling stock
- Buses



Segment information about the businesses is as follows:

Ct-ti b biit	2021 (Thousands of Euros)						
Segmentation by business unit	Rolling stock	Buses	General	Inter-segments	Total		
External sales	2,221,832	720,853	-	-	2,942,685		
Inter-segment sales	1,523	-	-	(1,523)	-		
Total sales	2,223,355	720,853	-	(1,523)	2,942,685		
EBITDA	192,960	61,844	_	-	254,804		
Depreciation and amortisation charge (Notes 7 and 8) Impairment and gains or losses on disposals of non-current assets (expense)	(63,186)	(23,955)	-	-	(87,141)		
(Notes 7, 8 and 9)	(2,661)	(60)	-	-	(2,721)		
EBIT	127,113	37,829	-	-	164,942		
Financial loss	(10,115)	(11,799)	(16,149)	-	(38,063)		
Share of net results of associates	2,953	-	-	-	2,953		
Profit (Loss) before tax	119,951	26,030	(16,149)	-	129,832		
Income tax					(41,061)		
Profit (Loss) for the year from continuing operations					88,771		
Profit (Loss) attributable to non-controlling interests					2,851		
Profit (Loss) attributable to the Parent					85,920		
ASSETS	2,967,553	739,192	563,149	-	4,269,894		
LIABILITIES	2,265,139	465,522	798,469	304	3,529,434		
Intangible asset and property, plant and equipment additions (Notes 7 and 8)	46,006	22,189	-	-	68,195		

Segmentation by hyginese unit	2020 (Thousands of Euros)					
Segmentation by business unit	Rolling stock	Buses	General	Inter-segments	Total	
External sales	2,037,174	725,298	-	-	2,762,472	
Inter-segment sales	1,971	-	-	(1,971)	-	
Total sales	2,039,145	725,298	-	(1,971)	2,762,472	
EBITDA	134,247	67,243	-	-	201,490	
Depreciation and amortisation charge (Notes 7 and 8)	(65,517)	(23,977)	-	-	(89,494)	
Impairment and gains or losses on disposals of non-current assets (expense)						
(Notes 7, 8 and 9)	11,089	(2,190)	-	-	8,899	
EBIT	79,819	41,076	-	-	120,895	
Financial loss	(40,908)	(10,439)	(16,292)	-	(67,639)	
Share of net results of associates	(3,881)	(298)	-	-	(4,179)	
Profit (Loss) before tax	35,030	30,339	(16,292)	-	49,077	
Income tax					(38,824)	
Profit (Loss) for the year from continuing operations					10,253	
Profit (Loss) attributable to non-controlling interests					1,241	
Profit (Loss) attributable to the Parent					9,012	
ASSETS	2,719,392	752,572	607,187	-	4,079,151	
LIABILITIES	2,157,003	495,743	781,909	293	3,434,948	
Intangible asset and property, plant and equipment additions (Notes 7 and 8)	38,266	18,762	-	-	57,028	

Assets and liabilities for general use and the results generated by them, of which the Parent's net financial debt and the deferred and current tax assets and liabilities are noteworthy, were not allocated to the other segments. Similarly, the reconciling items arising from the comparison of the result of integrating the financial statements of the various business segments (prepared using management criteria) with the CAF Group's consolidated financial statements were not allocated.

The breakdown of sales, by product group and type of service provided, is as follows (in thousands of euros):

	2021	2020
High Speed, Regional and Commuter	541,319	549,142
Metros	243,657	221,023
Trams and light metros	495,503	438,484
Bogies and other	6,875	13,338
Trains	1,287,354	1,221,987
Services (*)	570,591	516,416
Buses (**)	720,852	725,298
Integral Systems, Equipment and Other (***)	363,888	298,771
Total	2,942,685	2,762,472

^(*) Mainly includes all revenues from maintenance services and concession agreements, and sales of railway spare parts.

The information based on geographical location is as follows:

^(**) Includes, in addition to bus sales, revenue from after-sales services related to this segment (maintenance and spare parts).

^(***) Mainly civil construction, signalling and engineering contract revenue.



1. The breakdown of sales by geographical area at 31 December 2021 and 2020, including the most significant countries (those accounting for more than 5% of total sales), is as follows (in thousands of euros):

	2021	2020
Spain	322,470	274,698
The Netherlands	282,831	324,887
Germany	161,550	219,549
Italy	188,891	206,784
Poland	201,751	182,231
Belgium	189,789	142,670
Sweden	162,023	197,668
Other European Union	357,527	278,796
European Union	1,866,832	1,827,283
United Kingdom	314,219	292,130
Australia	162,664	164,888
Other	598,970	478,171
Rest of the world	1,075,853	935,189
TOTAL	2,942,685	2,762,472

In 2021 and 2020 no customers have represented 10% of the Group's revenue.

2. The breakdown of net investments in property, plant and equipment by geographical area at 31 December 2021 and 2020 is as follows (in thousands of euros):

Geographical area	2021	2020
Spain	173,439	187,105
Poland (*)	89,208	90,068
Rest of the world	125,642	126,444
Total	388,289	403,617

(*) Includes buses leased under the operating lease model not in operation in that country.

7. INTANGIBLE ASSETS

a) Goodwill

Changes in goodwill in the years ended 31 December 2021 and 2020 were as follows:

2021

	Thousands of Euros						
	Balance at 31/12/20	Changes in the scope of consolidation (Note 2-f)	Translation differences	Balance at 31/12/21			
BWB Holdings Limited	5,248	-	332	5,580			
Solaris	87,152	-	(717)	86,435			
Euromaint	10,168	-	(213)	9,955			
Orbital	=	6,914	=	6,914			
Other	771	-	-	771			
Total	103,339	6,914	(598)	109,655			

2020

	Thousands of Euros								
	Balance at 31/12/19	Changes in the scope of consolidation (Note 2-f)	Impairment	Translation differences	Balance at 31/12/20				
BWB Holdings Limited	5,693	-	-	(445)	5,248				
Solaris	93,351	-	-	(6,199)	87,152				
Euromaint	9,760	-	=	408	10,168				
Other	207	756	(192)	-	771				
Total	109,011	756	(192)	(6,236)	103,339				

In 2021 and 2020, the recoverability of the goodwill of the Solaris, BWB Holdings Limited and Euromaint sub-groups was tested.



The projections are prepared for each cash-generating unit on the basis of past experience and best available estimates, considering the time horizon that allows the business model to be normalised in each case. These estimates are consistent with the Company's business plans. The main components are:

- · Earnings projections
- · Investment and working capital projections

The main parameters used for this recoverability test, as well as the sensitivity analysis of the enterprise value of the companies to changes in the main assumptions in the model, are as follows:

2021

	Solaris	BWB Holdings Limited	Euromaint
Carrying amount at 01/01/21 (thousands of euros)	87,152	5,248	10,168
Value considered representative to determine the recoverable amount (*)	Value in use	Value in use	Value in use
Estimated number of years covered by cash flow projections	5	5	8
% of residual value to recoverable amount	76%	74%	79%
Long-term growth rate used	1.5%	2.0%	2.0%
Discount rate used (*)	8.7%	9.4%	8.0%

(*) Cash flows and discount rate used after taxes.

Sensitivity analysis	2021					
Amounts in thousands of Euros	Sol	aris	BWB Holdi	ngs Limited	Euro	maint
	-100 bp	+100 bp	-100 bp	+100 bp	-100 bp	+100 bp
Growth rate:	(46,993)	62,241	(1,400)	1,836	(9,805)	13,737
Discount rate:	107,337	(81,061)	3,128	(2,381)	25,269	(17,914)

2020

	Solaris	BWB Holdings Limited	Euromaint
Carrying amount at 01/01/20 (thousands of Euros)	93,351	5,693	9,760
Value considered representative to determine the recoverable amount (*)	Value in use	Value in use	Value in use
Estimated number of years covered by cash flow projections	5	5	7
% of residual value to recoverable amount	75%	81%	71%
Long-term growth rate used	1.5%	2%	2%
Discount rate used (*)	9.0%	9.4%	8.1%

(*) Cash flows and discount rate used after taxes.

Sensitivity analysis		2020				
Amounts in thousands of Euros	So	laris	BWB Holdi	ngs Limited	Euro	maint
	-100 bp	+100 bp	-100 bp	+100 bp	-100 bp	+100 bp
Growth rate:	(32,940)	42,944	(1,659)	2,175	(8,767)	12,182
Discount rate:	74,694	(57,302)	3,352	(2,538)	22,837	(16,418)

The analysis revealed that the estimated value of the companies exceeds their carrying amount in the three cases, including in the worst-case sensitivity analysis shown above. Accordingly, no need was identified to recognise additional impairment in the consolidated financial statements for 2021 and 2020.

b) Other intangible assets

The changes in the year ended 31 December 2021 in "Other Intangible Assets" and in the related accumulated amortisation were as follows:



		Т	housands of Euro	os	
	Commercial Relationships and Customer Portfolio	Patents, Licenses and Trademarks	Development Expenditure	Computer software and other	Total
Cost at 31/12/20	45,450	108,368	185,930	62,573	402,321
Changes in the scope of consolidation	9,141	-	2,215	18	11,374
Additions or charge for the year	-	=	9,130	14,343	23,473
Disposals or reductions	-	=	(21,412)	(9,036)	(30,448)
Translation differences	412	(774)	(179)	(144)	(685)
Cost at 31/12/21	55,003	107,594	175,684	67,754	406,035
Accumulated depreciation at 31/12/20	(7,753)	(12,457)	(112,365)	(31,926)	(164,501)
Additions or charge for the year	(2,912)	(5,412)	(16,124)	(6,878)	(31,326)
Transfers	= '	-	(719)	28	(691)
Disposals or reductions	-	=	17,740	9,016	26,756
Translation differences	(176)	139	64	38	65
Accumulated depreciation at 31/12/21	(10,841)	(17,730)	(111,404)	(29,722)	(169,697)
Impairment at 31/12/20	-	-	(17,146)	(20)	(17,166)
Recognised in 2021	-	-	-	-	-
Transfers in 2021	-	-	719	-	719
Disposals or reductions	-	-	2,771	20	2,791
Translation differences	-	-	-	-	-
Impairment at 31/12/21	-	-	(13,656)	-	(13,656)
Net - 31/12/21	44,162	89,864	50,624	38,032	222,682

The changes in the year ended 31 December 2020 in "Other Intangible Assets" and in the related accumulated amortisation were as follows:

		TI	housands of Euro	s	
	Commercial Relationships and Customer Portfolio	Patents, Licenses and Trademarks	Development Expenditure	Computer software and other	Total
Cost at 31/12/19	45,625	114,262	193,161	54,330	407,378
Changes in the scope of consolidation	414	1,672	-	-	2,086
Additions or charge for the year	-	-	11,034	9,286	20,320
Transfers	-	=	143	(131)	12
Disposals or reductions	-	-	(17,155)	(309)	(17,464)
Business combination	(589)	(7,566)	(1,253)	(603)	(10,011)
Cost at 31/12/20	45,450	108,368	185,930	62,573	402,321
Accumulated depreciation at 31/12/19	(5,331)	(7,589)	(102,872)	(26,384)	(142,176)
Additions or charge for the year	(2,630)	(5,483)	(16,734)	(6,189)	(31,036)
Transfers	-	-	-	(2)	(2)
Disposals or reductions	-	=	6,958	324	7,282
Business combination	208	615	283	325	1,431
Accumulated amortisation at 31/12/20	(7,753)	(12,457)	(112,365)	(31,926)	(164,501)
Impairment at 31/12/19	-	-	(25,932)	(29)	(25,961)
Recognised in 2020	-	-	(537)	-	(537)
Transfers in 2020	-	-	- ` ´	-	- ` ´
Disposals or reductions	-	-	9,311	9	9,320
Business combination	-		12		12
Impairment at 31/12/20	-		(17,146)	(20)	(17,166)
Net - 31/12/20	37,697	95,911	56,419	30,627	220,654

The research and development expenditure incurred in 2021 amounted to EUR 27,002 thousand (EUR 17,872 thousand were recognised in the consolidated statement of profit or loss and EUR 9,130 thousand were capitalised). Research and development costs incurred in 2020 amounted to EUR 25,823 thousand (EUR 14,789 thousand was recognised in the consolidated statement of profit or loss and EUR 11,034 thousand was capitalised). These amounts do not include basic engineering costs associated with contracts. In 2021, the Group derecognised development projects and recorded a loss of EUR 901 thousand.

The additions to "Development Expenditure" in 2021 correspond to the costs incurred in the development of new products, notably the development of highly automated signalling systems; hydrogen technologies as an alternative to diesel propulsion; virtual validation environments aimed at reducing costs and completion times for the commissioning of vehicles; the TCMS platform, for which localisation and driving optimisation applications have been developed; and the implementation of critical security functions. In 2019, the Company began the process of implementing the new ERP, and this project accounted for most of the additions to "Computer software" in 2021 and 2020. At 31 December 2021, the Group had investment commitments totalling EUR 31,373 thousand (31 December 2020: EUR 29,396 thousand), mainly for the new IT system, which is expected to be implemented in 2023.

In 2020 the assets related to the coupler division were sold, mainly industrial property. The value of this sale amounted to EUR 15,000 thousand, giving rise to a gain of EUR 11,663 thousand that was recognised with a credit to "Impairment and gains/(losses) on disposals of non-current assets" in the 2020 consolidated statement of profit or loss.



At 2021 year-end, the Group had fully amortised intangible assets in use and/or whose technology was still being applied, amounting to EUR 68,709 thousand (31 December 2020: EUR 85,301 thousand).

The directors have analysed the relevant indicators to assess whether there are any indications of impairment in the Group's intangible assets at 31 December 2021 and believe that there are no indications of impairment beyond those already described in this note.

8. PROPERTY, PLANT AND EQUIPMENT AND RIGHT-OF-USE ASSETS

The detail of "Property, Plant and Equipment" is as follows (in thousands of euros):

	31/12/21	31/12/20
Property, plant and equipment	334,010	348,530
Right-of-use assets	54,279	55,087
Total	388,289	403,617

a) Property, plant and equipment

The changes in the year ended 31 December 2021 in "Property, Plant and Equipment" and in the related accumulated depreciation were as follows:

			Tho	ousands of Euros	1		
	Land and buildings	Plant and machinery	Transport equipment (leasing) (Note 3-I)	Other fixtures, tools and furniture	Other items of property, plant and equipment	Advances and property, plant and equipment in the course of construction	Total
Cost at 31/12/20	355,354	330,380	32,720	43,044	44,556	7,070	813,124
Changes in the scope of							
consolidation (Note 2-f)	-	-	-	66	27	-	93
Additions	2,322	4,952	33	1,533	1,920	11,344	22,104
Transfers	1,727	4,200	-	953	1,343	(7,887)	336
Disposals or reductions	(1,273)	(1,324)	(5,797)	(470)	(1,060)	-	(9,924)
Translation differences	4,109	1,483	(228)	90	75	(111)	5,418
Cost at 31/12/21	362,239	339,691	26,728	45,216	46,861	10,416	831,151
Accumulated depreciation at 31/12/20	(125,916)	(259,668)	(12,060)	(24,381)	(32,298)	-	(454,323)
Additions or charge for the year	(9,593)	(14,208)	(4,194)	(4,802)	(3,323)	-	(36,120)
Transfers	(11)	(66)	-	(120)	21	-	(176)
Disposals or reductions	79	987	3,716	273	638	-	5,693
Translation differences	(841)	(1,210)	102	(61)	(154)	-	(2,164)
Accumulated depreciation at 31/12/21	(136,282)	(274,165)	(12,436)	(29,091)	(35,116)	-	(487,090)
Impairment losses at 31/12/20	(6,148)	(2,488)	-	(502)	(1,133)	-	(10,271)
Recognised in 2021	(28)	-	-	(12)	281	-	241
Transfers	-	-	-	- ' '	-	-	-
Disposals	-	-	-	-	-	-	-
Translation differences	(30)	<u> </u>	-	2	7	-	(21)
Impairment losses at 31/12/21	(6,206)	(2,488)	-	(512)	(845)	-	(10,051)
Net balance at 31/12/21	219,751	63,038	14,292	15,613	10,900	10,416	334,010



The changes in the year ended 31 December 2020 in "Property, Plant and Equipment" and in the related accumulated depreciation were as follows:

			Tho	ousands of Euros			
	Land and buildings	Plant and machinery	Transport equipment (leasing) (Note 3-I)	Other fixtures, tools and furniture	Other items of property, plant and equipment	Advances and property, plant and equipment in the course of construction	Total
Cost at 31/12/19	362,403	335,771	40,420	37,731	44,093	9,356	829,774
Changes in the scope of							
consolidation (Note 2-f)	67	132	-	36	11	-	246
Additions	752	4,755	-	6,659	1,476	9,545	23,187
Transfers	6,292	1,482	-	2,170	903	(11,485)	(638)
Disposals or reductions	(35)	(5,697)	(5,126)	(3,007)	(1,252)	(3)	(15,120)
Translation differences	(14,125)	(6,063)	(2,574)	(545)	(675)	(343)	(24,325)
Cost at 31/12/20	355,354	330,380	32,720	43,044	44,556	7,070	813,124
Accumulated depreciation at							
31/12/19	(119,232)	(253,633)	(10,976)	(22,913)	(30,434)	-	(437,188)
Additions or charge for the year	(10,080)	(15,184)	(4,848)	(3,604)	(3,300)	-	(37,016)
Transfers	14	(94)	-	(156)	(1)	-	(237)
Disposals or reductions	32	4,438	2,995	1,977	1,118	-	10,560
Translation differences	3,350	4,805	769	315	319	-	9,558
Accumulated depreciation at 31/12/20	(125.916)	(259,668)	(12,060)	(24,381)	(32,298)	_	(454,323)
Impairment at 31/12/19	(6,205)	(3,035)	-	(695)	(515)	-	(10,450)
Recognised in 2020	- (0,200)	-	_	(230)	(665)	_	(895)
Transfers				(200)	(000)		(000)
Disposals	-	547	-	418	-	-	965
Translation differences	57	-	-	5	47	-	109
Impairment losses at 31/12/20	(6,148)	(2,488)	-	(502)	(1,133)	-	(10,271)
Net balance at 31/12/20	223,290	68,224	20,660	18,161	11,125	7,070	348,530

In 2021, the most significant investments were aimed at the modernisation and transformation of the production model, affecting all the manufacturing phases of the railway production plants, highlighting the expansion of the plant located in the French town of Bagnères-de-Bigorre through the remodelling of the logistics and testing areas. A further highlight was the investment made in the bus business to increase the production capacity of its production facilities. In 2020, the most significant investments were aimed at modernising and expanding the production areas related to the manufacture of railway vehicles and buses at the Beasain and Zaragoza plants in Spain and the plants in Poland, respectively. Mention must also be made of the electrification and equipping of the test track in Corella (Spain) and the completion of the production building at the Bagnères-de-Bigorre plant in France

At year-end 2021 and 2020, "Transport equipment (leasing)" included buses under operating leases (as indicated in Note 3-f) with a net carrying amount of EUR 14,292 thousand (2020: EUR 20,660 thousand). Note 21 to the consolidated financial statements details the deferred income that will be recognised on a straight-line basis until the established repurchase date.

At 31 December 2021, the Group had firm capital expenditure commitments amounting to approximately EUR 2,232 thousand, mainly related to the adaptation of certain facilities and purchase of machinery located mainly in Spain and Poland (31 December 2020: EUR 2,542 thousand mainly in Spain and Poland).

The consolidated companies take out insurance policies to adequately cover their property, plant and equipment. At 31 December 2021 and 2020, the insurance policies taken out covered the carrying amount of the property, plant and equipment at those dates.

At 31 December 2021, the gross cost of fully depreciated assets in use amounted to approximately EUR 338,146 thousand (31 December 2020; EUR 310,476 thousand).

The losses recognised on property, plant and equipment disposals in 2021 amounted to approximately EUR 530 thousand and were recognised under "Impairment and Gains or Losses on Disposals of Non-Current Assets" in the accompanying consolidated statement of profit or loss (2020: losses of EUR 190 thousand). In 2021 the Group sold items of property, plant and equipment amounting to EUR 1,620 thousand (2020: EUR 1,273 thousand).

The Group deducts the amount of any grants received for the acquisition of an asset from the carrying amount of the asset acquired. At 31 December 2021, the net amount of the grants received not yet allocated to profit or loss totalled EUR 2,340 thousand (31 December 2020: EUR 2,577 thousand). EUR 225 thousand were allocated to profit or loss in this connection in 2021 (2020: EUR 200 thousand), and this amount was recognised under "Depreciation and Amortisation Charge" in the accompanying consolidated statement of profit or loss.

The directors consider that after evaluating the indicators used to assess whether there was any evidence of impairment in the Group's assets at 31 December 2021 —which essentially involve analysing the order book and assigning orders to the manufacturing run at each of the Group's production plants, while also analysing the valuations performed by independent experts—there is no evidence of impairment beyond those already described in this note.



b) Right-of-use assets

The detail of and changes in "Right-of-Use Assets" in 2021 were as follows:

		Thousands of Euros								
	Land and buildings	Plant and machinery	Other fixtures, tools and furniture	Other items of property, plant and equipment	Total					
Cost at 31/12/20	53,716	26,801	6,995	1,286	88,798					
Changes in the scope of consolidation (Note 2-f)	375	-	54	-	429					
Additions	10,453	8,766	3,083	316	22,618					
Transfers	15	27	25	-	67					
Disposals or reductions	(3,087)	(5,841)	(930)	(402)	(10,260)					
Translation differences	753	(476)	171	54	502					
Cost at 31/12/21	62,225	29,277	9,398	1,254	102,154					
Accumulated depreciation at 31/12/20	(18,262)	(11,512)	(3,110)	(827)	(33,711)					
Additions	(9,515)	(7,540)	(2,360)	(280)	(19,695)					
Transfers	- ' '	(42)	(25)	-	(67)					
Disposals or reductions	1,763	2,879	875	345	5,862					
Translation differences	(393)	233	(67)	(37)	(264)					
Accumulated depreciation at 31/12/21	(26,407)	(15,982)	(4,687)	(799)	(47,875)					
Net balance at 31/12/20	35,454	15,289	3,885	459	55,087					
Net balance at 31/12/21	35,818	13,295	4,711	455	54,279					

The detail of and changes in "Right-of-Use Assets" in 2020 were as follows:

		Th	ousands of Euros		
	Land and buildings	Plant and machinery	Other fixtures, tools and furniture	Other items of property, plant and equipment	Total
Cost at 31/12/19	51,946	28,498	7,827	1,093	89,364
Changes in the scope of consolidation (Note 2-f)	386	-	-	-	386
Additions	4,785	6,179	2,272	285	13,521
Transfers	-	(131)	(2,004)	-	(2,135)
Disposals or reductions	(2,120)	(8,635)	(826)	(37)	(11,618)
Translation differences	(1,281)	890	(274)	(55)	(720)
Cost at 31/12/20	53,716	26,801	6,995	1,286	88,798
Accumulated depreciation at 31/12/19	(9,593)	(8,529)	(3,681)	(434)	(22,237)
Additions	(9,788)	(8,982)	(2,228)	(444)	(21,442)
Transfers	4	599	2,037	-	2,640
Disposals or reductions	769	5,719	683	21	7,192
Translation differences	346	(319)	79	30	136
Accumulated depreciation at 31/12/20	(18,262)	(11,512)	(3,110)	(827)	(33,711)
Net balance at 31/12/19	42,353	19,969	4,146	659	67,127
Net balance at 31/12/20	35,454	15,289	3,885	459	55,087

The Group leases various assets, including land, buildings, transport equipment and machinery. The average lease term of right-of-use assets for land and buildings is 11 years. Generally, lease terms were taken to be the minimum non-cancellable lease term, applying a specific rate to each lease.

The Group availed itself of the exemptions available for short-term leases, recognising the accrued expense under "Other Operating Expenses" in the accompanying consolidated statement of profit or loss. The Group has no significant leases with variable lease payments.

The main additions in 2021 relate to the rental of a building for office use and a warehouse for Solaris, as well as the rental of technical installations and machinery, mainly for Euromaint. Also, there were no transactions relating to subleases to non-Group third parties and no sale & leaseback agreements.

In 2021, a loss of EUR 87 thousand was recognised with a charge to "Impairment and Gains or Losses on Disposals of Non-Current Assets" in the accompanying consolidated statement of profit or loss as a result of the derecognition of right-of-use assets (2020: a loss of EUR 1,038 thousand).

Amounts recognised in profit or loss statement

	Thousand	s of Euros
	2021	2020
Depreciation of the right-of-use assets	19,695	21,442
Interest expense on the financial liability	2,628	3,114
Short-term or low-value asset lease expense	9,407	6,427



9. INVESTMENTS ACCOUNTED FOR USING THE EQUITY METHOD AND NON-CURRENT FINANCIAL ASSETS

a) Investments accounted for using the equity method

The changes in the years ended 31 December 2021 and 2020 in "Investments Accounted for Using the Equity Method" in the accompanying consolidated balance sheet were as follows:

	Thousand	s of Euros
	31/12/21	31/12/20
Beginning balance	(829)	7,807
Amounts charged to profit or loss	2,953	(4,179)
Hedges (Notes 17 and 26)	14,987	(1,528)
Additions	2,424	-
Disposals	(5,437)	(2,704)
Translation differences	551	(225)
Ending balance	14,649	(829)
Registered under assets	17,073	7,370
Registered in liabilities (Notes 20 and 26)	(2,424)	(8,199)

Relevant information on the investments in significant associates accounted for using the equity method is as follows (in thousands of euros):

2021

					Basic financial	l data (1)			
Name	Non-current assets	Current assets	Non-current liabilities	Current liabilities	Equity of the Parent	Non- controlling interests	Revenues	Profit (Loss) of the Parent	Other comprehensive income
Associates:									
Arabia One for Clean									
Energy Invest. PSC. (2)	16,768	2,845	14,271	1,009	4,333	-	2,959	250	298
Great River City Light									
Rail Pty Ltd	1,951	5,603	-	7,341	213	-	53,065	37	3
Plan Metro, S.A. (2)	288,896	6,673	303,845	38,444	(46,720)	-	60,123	2,379	-
Consorcio Traza, S.A.									
(2)(3)	204,808	40,766	249,611	6,495	(10,531)	(6,366)	22,045	(2,158)	1,281
Ferrocarriles									
Suburbanos, S.A.P.I.									
de C.V. (2)	68,736	24,223	142,343	25,542	(74,926)	-	25,135	(12,437)	(3,679)
Joint ventures:									
Ferrocarril Interurbano,									
S.A. de C.V.	44	23,666	-	17,218	6,492	-	3,187	(292)	254
Momentum Trains					(<u>)</u>				
Holding Pty Ltd (2)	208,550	19,496	216,895	20,657	(9,506)	-	46,906	(4,222)	26,868
CFIR Light Rail Ltd (2)	143,650	229,981	278,665	89,278	5,488	-	160,873	5,638	417
LAVI Light Rail O&M Ltd	24,247	20,674	5,186	22,645	17,090	-	24,898	1,314	15,776

Name	Equity	% of share capital	Equity attributable to CAF Group	Investment accounted for using the equity method	Recognised profit/(loss)
Associates:					
Arabia One for Clean Energy Investments PSC.					
(2)	4,333	40	1,733	1,733	100
Great River City Light Rail Pty Ltd	213	30	64	64	11
Plan Metro, S.A. (2)	(46,720)	40	(18,688)	-	-
Consorcio Traza, S.A. (2) (3)	(10,531)	25	(2,633)	-	(320)
Ferrocarriles Suburbanos, S.A.P.I. de C.V. (2)	(74,926)	43.35	(32,480)	-	-
Joint ventures:					
Ferrocarril Interurbano, S.A. de C.V.	6,492	49.63	3,222	3,222	(145)
Momentum Trains Holding Pty Ltd (2)	(9,506)	25.50	(2,424)	(2,424)	(1,077)
CFIR Light Rail Ltd (2)	5,488	50	2,744	2,744	2,819
LAVI Light Rail O&M Ltd	17,090	50	8,545	8,545	657
Other investments (4)	-	-	765	765	908
			(39,152)	14,649	2,953

- $\hbox{(1) After adjustments and unifying entries for consolidation purposes (in thousands of Euros). } \\$
- (2) The shares of these companies are pledged to certain banks. In addition, these companies hold collateral bank balances in favour of certain financial institutions and must comply with a number of covenants.
- (3) Consorcio Traza, S.A. holds an 80% ownership interest in S.E.M. Los Tranvías de Zaragoza, S.A.
- (4) Dormant companies or companies with no significant activity.



In 2021, the loans granted and the invoices issued as advances to Ferrocarril Interurbano, S.A. de C.V. by the companies that make up the Consortium and hold a stake in that company were capitalised. Following this capitalisation, the percentages of participation of each consortium member have been maintained, while the participation in the CAF Group has increased by EUR 2,424 thousand.

Also in 2021, the investment accounted for using the equity method in Orbital Sistemas Aeroespaciales, S.L. was derecognised as the entire stake was acquired by the CAF Group (Note 2-f).

2020

		Basic financial data (1)								
Name	Non-current assets	Current assets	Non-current liabilities	Current liabilities	Equity of the Parent	Non- controlling interests	Revenues	Profit (Loss) of the Parent	Other comprehensive income	
Associates:										
Arabia One for Clean										
Energy Invest. PSC. (2)	16,671	2,598	15,156	328	3,785	-	2,956	315	(332)	
Orbital Sistemas										
Aeroespaciales, S.L.	18,697	3,974	3,603	732	18,336	-	4,875	(947)	-	
Plan Metro, S.A. (2)	259,907	8,053	288,184	35,241	(49,099)	-	58,250	4,451	-	
Consorcio Traza, S.A.										
(2)(3)	205,253	19,669	234,612	5,797	(9,654)	(5,833)	20,053	(27,996)	1,281	
Ferrocarriles										
Suburbanos, S.A.P.I.										
de C.V. (2)	52,447	20,302	109,938	21,621	(58,810)	-	23,123	(59,086)	276	
Joint ventures:										
Momentum Trains										
Holding Pty Ltd (2)	168,207	4,540		58,867	(32,152)	-	44,443	5,808	(7,064)	
CFIR Light Rail Ltd (2)(5)	34,300	71,303	79,298	26,872	(567)	-	49,417	(566)	(1)	

Name	Equity	% of share capital	Equity attributable to CAF Group	Investment accounted for using the equity method	Recognised profit (loss)
Associates:					
Arabia One for Clean Energy Investments PSC.					
(2)	3,785	40	1,514	1,514	126
Orbital Sistemas Aeroespaciales, S.L.	18,336	30	5,501	5,501	(284)
Plan Metro, S.A. (2)	(49,099)	40	(19,640)	=	-
Consorcio Traza, S.A. (2)(3)	(9,654)	25	(2,414)	-	(4,585)
Ferrocarriles Suburbanos, S.A.P.I. de C.V. (2)	(58,810)	43.35	(25,494)	-	-
Other interests (4)	-	-	52	52	34
Joint ventures:					
Momentum Trains Holding Pty Ltd (2)	(32,152)	25.50	(8,199)	(8,199)	1,481
CFIR Light Rail Ltd (2)(5)	(567)	50	(284)	(284)	(283)
Other interests (4)	- ` ′	-	587	587	(668)
			(48,377)	(829)	(4,179)

- (1) After adjustments and unifying entries for consolidation purposes (in thousands of euros).
- (2) This company's shares are pledged to certain banks. In addition, these companies hold collateral bank balances in favour of certain financial institutions and must comply with a number of covenants.
- (3) Consorcio Traza, S.A. holds an 80% ownership interest in S.E.M. Los Tranvías de Zaragoza, S.A.
- (4) Dormant companies or companies with no significant activity.
- (5) Company formerly known as TransJerusalem J-NET Ltd.

In 2020, Consorcio Traza, S.A. recorded significant losses as a result of uncertainties in relation to compliance with the company's financial model, owing to the fall in passenger numbers amid COVID-19.

In consolidating the ownership interests, the Group took the necessary fair value adjustments into account and eliminated the sales margins on rolling stock material in proportion to its ownership interest. Since the CAF Group has not incurred any legal or explicit obligations or made payments on behalf of the associates it is not necessary to consolidate the additional losses incurred by these associates valued at zero. At 31 December 2021, the unrecognised losses exceeding the cost of the investment amounted to EUR 46,543 thousand (31 December 2020: EUR 39,715 thousand).

In 2019 the Group entered into the shareholder structure of Momentum Trains Holding Pty Ltd with an ownership interest of 25.50%. The shareholders agreement provides for the future contribution of AUD 28 million in 2024, in proportion to the Group's stake in the aforementioned associate (Note 26).

The Company also holds a 50% stake in CFIR Light Rail Ltd, and there is a commitment to make a further contribution in 2027 — either in the form of capital or as a subordinated loan— for approximately EUR 21 million, which is guaranteed by financial institutions (Note 26). Part of this contribution will be made in Israeli sekels and is hedged against the exchange rate exposure at year-end (Note 17).

b) Non-current financial assets

The detail of "Non-Current Financial Assets" in the accompanying consolidated balance sheet is as follows:



		Thousand	s of Euros	
	31/12/21		31/12/20)
	% of Ownership	Balance	% of Ownership	Balance
Equity instruments-				
Alquiler de Trenes, A.I.E.	-	-	5%	3,150
Ferromovil 3000, S.L.	10%	13,386	10%	11,562
Plan Azul 07, S.L.	5.20%	3,775	5.20%	3,571
Arrendadora de Equipamientos Ferroviarios, S.A.	15%	5,000	15%	5,590
Iniciativa FIK, A.I.E.	14.18%	751	14.18%	751
Albali Señalización, S.A.	3%	527	3%	558
Leo Express Global, A.S.	5%	913	-	-
Other		113		46
Total equity instruments –		24,465		25,228
Other financial assets -				
Amortised cost -				
Guarantees and other financial assets		11,796		11,934
Loans to employees		3,314		3,753
Non-current tax receivables (Note 19)		26,948		28,244
Non-current trade receivables and loans		340,514		338,104
Loans to associates (Note 10)		32,714		30,605
		415,286		412,640
Provisions-				
Provision for tax payables (Note 19)		(7,690)		(6,462)
Impairment losses		(2,159)		(2,338)
		(9,849)		(8,800)
Total other financial assets		405,437		403,840
Total		429,902		429,068

In 2021, the company Alquiler de Trenes, A.I.E. was liquidated. Additionally, subsidiary company EuroMaint Gruppen AB acquired 5% of the capital of Leo Express Global A.S. through a capital increase.

The changes in the non-current financial assets in 2021 and 2020 were as follows:

	Thousands of Euros			
	Equity	0	ther financial asset	s
	instruments	Amortised cost	Provisions	Total
Balance at 31/12/19	24,911	525,663	(12,271)	538,303
Changes in the scope of consolidation	-	31	-	31
Changes in fair value with a charge to reserves	535	-	-	535
Translation differences	(2)	(95,021)	3,378	(91,645)
Additions	-	112,522	-	112,522
Charges to profit or loss for the year	-	-	93	93
Transfers (Note 3-m)	-	(119,560)	=	(119,560)
Disposals or reductions	(216)	(10,995)	-	(11,211)
Balance at 31/12/20	25,228	412,640	(8,800)	429,068
Changes in the scope of consolidation	-	54	-	54
Changes in fair value with a charge to reserves	96	-	=	96
Translation differences	(9)	14,369	(97)	14,263
Additions	922	99,503	-	100,425
Charges to profit or loss for the year	-	-	(1,004)	(1,004)
Transfers (Note 3-m)	67	(108,841)	52	(108,722)
Disposals or reductions	(1,839)	(2,439)	-	(4,278)
Balance at 31/12/21	24,465	415,286	(9,849)	429,902

c) Other financial assets

The detail, by maturity, of "Other Financial Assets" is as follows (in thousands of euros):

2021

	2023	2024	2025	2026 and subsequent years	Total
Assets at amortised cost	127,576	117,133	84,180	76,548	405,437
Total	127,576	117,133	84,180	76,548	405,437



2020

	2022	2023	2024	2025 and subsequent years	Total
Assets at amortised cost	103,169	108,112	92,097	100,462	403,840
Total	103,169	108,112	92,097	100,462	403,840

Guarantees and other financial assets

These are mainly guarantees linked to the financial debt of subsidiary company Ctrens-Companhia Manutençao, S.A. (Note 16) for a total of EUR 8,934 thousand (31 December 2020: EUR 8,432 thousand). This guarantee, which bears interest at market rates and relates to six monthly repayments of the loan, will be discharged in the last six loan repayments from November 2025 to April 2026.

Loans to employees

In accordance with the agreements entered into with employees, the Parent grants various loans earning interest at below market rates and maturing between 10 and 15 years. The Group does not discount these amounts since it considers that this effect is scantly material.

Non-current tax receivables

At 31 December 2021, the Group had a total of EUR 26,948 thousand recognised under "Non-current financial assets – Other financial assets" in respect of receivables from foreign public authorities for value added tax equivalent (31 December 2020: EUR 28,244 thousand), with translation differences generating an increase of EUR 273 thousand in 2021 (decrease of EUR 11,947 thousand in 2020).

The above amounts may be recovered by offsetting them against the output VAT charged to customers or selling them to third parties once they have been claimed from the tax authorities. The Group is currently taking the steps required to claim them and expects to recover them mainly through sale to third parties. At 31 December 2021, the Group had a total provision of EUR 7,690 thousand (31 December 2020: EUR 6,462 thousand) to bring the nominal value of these receivables to their recoverable amount, having posted EUR 1,151 thousand in 2021 (2020: reversal of EUR 89 thousand), as charged to "Impairment and gains or losses on disposals of non-current assets" in the accompanying consolidated statement of profit or loss. Translation differences led to an increase in the provision in the amount of EUR 77 thousand in 2021 (2020: reduction of EUR 2,686 thousand).

Non-current trade receivables and loans

The detail of "Non-Current Trade Receivables and Loans" at 31 December 2021 and 2020 is as follows (in thousands of euros):

	31/12/21	31/12/20
Concessions – Financial assets	311,007	313,887
Other non-current trade receivables and		
loans	29,507	24,217
Total	340,514	338,104

- Concessions - Financial assets

On 19 March 2010, the Group company Ctrens-Companhía de Manutençao, S.A. and Companhia Paulista de Trens Metropolitanos (CPTM) entered into a 20-year concession arrangement for the manufacture of 36 trains and the provision of lease, preventative and corrective maintenance and general overhaul services and services to modernise the trains on Diamante Line 8 in Sao Paulo (Brazil).

The main features of this arrangement, in addition to those indicated above, are as follows:

- The payments are guaranteed by CPTM through monthly bank deposits of BRL 11.6 million made to a bank account (in 2009 real terms, amounting to BRL 22.5 million at 31 December 2021 following an adjustment in line with the Sao Paulo State general inflation rate). This account is managed by a Security Agent and can be used to pay the concession operator in the event of default by CPTM on its payment obligations.
- The concession operator must meet certain minimum capital requirements, in both absolute terms and in terms of a
 percentage of assets.
- The concession operator relies on a bank guarantee to secure the full and timely performance of its obligations to CPTM (Note 26-a). At 31 December 2021, this guarantee amounted to BRL 46,138 thousand (EUR 7,313 thousand).
- All the assets associated with the concession, except for the capital goods, acquired, produced or implemented by the
 concession operator to provide the services under the concession arrangement must be returned to CPTM at the end of the
 concession term for no consideration.



On 31 May 2010, the Group company Provetren, S.A. de C.V. and Sistema de Transporte Colectivo (STC) entered into a 15-year concession arrangement for the construction of 30 trains and the provision of lease and integral and general overhaul services for Line 12 of the Mexico City metro.

The main features of this arrangement, in addition to those indicated above, are as follows:

- The consideration payable by STC is secondarily guaranteed by a system of trusts with funds from the Federal Participation Surpluses (Federal District Government payment risk). In 2021 this guarantee comfortably fulfilled STC's payment obligations in the year.
- The concession operator must secure the correct performance of its obligations to STC with a bank guarantee of 10% of the payments expected to be received by it in the current year.
- All the assets associated with the concession, except for the capital goods, acquired, produced or implemented by the
 concession operator to provide the services under the concession arrangement must be returned to STC at the end of the
 concession term for no consideration.

These concessions are accounted for in accordance with IFRIC 12 Service Concession Arrangements, since the related requirements are met, and, pursuant to IFRIC 12, the various services provided (construction, operation/maintenance and financing) were separated.

Consequently, at 31 December 2021 the Group recognised balances of EUR 311,007 under "Non-current financial assets – Other financial assets" (31 December 2020: EUR 313,887 thousand) and EUR 97,704 thousand under "Trade and other receivables – Other receivables" (31 December 2020: EUR 89,559 thousand) relating to construction activities and services performed to date, net of billings made. There were no investing activities in this regard in 2021 or 2020.

The lease and maintenance services started to be provided basically in the first half of 2011 in the case of the Line 8 (Brazil) concession and in the second half of 2012 in the case of the Line 12 (Mexico) concession.

In the case of both contracts the future cash flows from the lease payments are determined and guaranteed in full from the date the contracts are signed. The only potentially variable amount in the payments relates solely to any possible penalties relating to the technical performance of the rolling stock material made available to the customers. This aspect has been taken into account when determining the cash flows to be received. There is no demand risk for the CAF Group in these contracts, since the financial flows to be received are unrelated to passenger numbers.

On 3 May 2021, there was an interruption in the operation of Line 12 of the Mexico City Metro, where the Group, through a subsidiary, provides maintenance services for the trains in operation there. The service interruption was caused by the collapse of a section of the line for reasons not attributable to the CAF Group. At the date of authorisation for issue of these consolidated annual financial statements, the Mexican authorities are in the process of investigating the events that occurred. The line is now undergoing repair work ahead of its reopening and the counterparty is in negotiations with the Group to reach an agreement on the economic effects of the temporary line closure. The contract envisioned a possible suspension and the parties have availed themselves of this option by signing an agreement to temporarily suspend the effects of the contract. This agreement states that the base remuneration must continue to be paid by the Metro, while the variable remuneration will be temporarily suspended until the passenger transport service is fully or partially resumed or until 13 June 2022 at the latest.

- Other non-current trade receivables and loans

In 2021 and 2020, long-term collection schedules were established with customers in the Buses segment, and an amount of EUR 20,572 thousand was recognised in this connection under this heading in the accompanying consolidated balance sheet (31 December 2020: EUR 21,544 thousand). These loans earn interest at market rates and are amortised on a straight-line basis over a period of between two and ten years.

In addition, the Group recognised EUR 7,048 thousand in non-current subsidies receivable.



10. BALANCES AND TRANSACTIONS WITH RELATED PARTIES

a) Balances and transactions with associates

The detail of the transactions performed with associates that were not eliminated on consolidation (Note 2-f) is as follows:

	Thousands of Euros					
		2021		2020		
Company	Services provided or sales recognised	Services received or purchases recognised	Finance income	Services provided or sales recognised	Services received or purchases recognised	Finance income
Plan Metro, S.A.	13,472	-	2,314	12,972	-	2,148
Ferrocarriles Suburbanos, S.A.P.I. de C.V.	13,309	17	-	12,172	19	-
Ferrocarril Interurbano, S.A. de C.V.	12,305	-	-	12,450	-	-
Momentum Trains Holding Pty. Ltd.	73,984	-	-	107,958	-	-
CFIR Light Rail, Ltd.	64,541	-	-	20,591	-	-
Great River City Light Rail Pty. Ltd.	81,982	-	4	53,304	-	-
LAVI Light Rail O&M Ltd.	12	-	40	-	-	-
Other	-	8	30	-	150	35
Total	259,605	25	2,388	219,447	169	2,183

The margins earned on transactions performed with associates were duly eliminated on consolidation in proportion to the percentage of ownership therein (Note 9-a).

As a result of the transactions performed in 2021, those performed in previous years and the advances granted, the Group's main balances with investees that were not fully consolidated at 31 December 2021 and 2020 were as follows:

		Thousands of Euros						
		31/	12/21			31/	12/20	
Company	Accounts receivable / Short-term loans	Accounts payable	Contract assets and liabilities	Long-term loans (Note 9-b)	Accounts receivable / Short-term loans	Accounts payable	Contract assets and liabilities	Long-term loans (Note 9-b)
Plan Metro, S.A.	-	-	(1,426)	32,320	-	-	(1,221)	30,006
Ferrocarriles Suburbanos, S.A.P.I.								
de C.V.	4,037	753	50	-	1,793	23	(224)	-
Ferrocarril Interurbano, S.A. de C.V.	2,776	36	(23,988)	-	6,234	27	(20,669)	-
Momentum Trains Holding Pty. Ltd.	-	-	(75,113)	-	92	1	(38,244)	-
CFIR Light Rail, Ltd.	1,137	-	112,573	-	103	-	54,007	-
Great River City Light Rail Pty. Ltd.	190	-	(70,235)	-	-	-	(35,508)	-
LAVI Light Rail O&M Ltd.	1,889	-	-	-	-	-	-	-
Other	-	-	-	394	8	-	-	599
Total	10,029	789	(58,139)	32,714	8,230	51	(41,859)	30,605

In 2011 the subsidiary CAF Investment Projects, S.A.U. granted a loan of EUR 15,104 thousand to Plan Metro, S.A. to enable it to temporarily meet certain financial obligations incurred due to the change in the end client's payment profile. This loan does not form part of the net investment, since it has a set maturity date of 2029 and collection is sufficiently guaranteed with collateral. Plan Metro, S.A.'s current economic and financial model supports the recovery of the loaned amounts and the interest accrued thereon by the CAF Group. Also, the Group recognised finance income of EUR 2,314 thousand in relation to the interest accrued on the loan with a credit to "Finance Income" in the accompanying consolidated statement of profit or loss (2020: EUR 2,148 thousand).

b) Balances and transactions with shareholders

At 31 December 2021, the Group had the following financial transactions outstanding with shareholders holding 10% or more of the voting rights:

		Thousands of Euros		
Shareholder	Type of transaction	Amount of transaction	Balance drawn at 31/12/21	
Kutxabank, S.A.	Bank loans	40,000	38,000	
Kutxabank, S.A.	Credit accounts	35,000	-	
Kutxabank, S.A.	Bank guarantees	130,000	91,765	

In addition, in 2021 the Group entered into non-recourse factoring transactions with Kutxabank, S.A. and other subsidiaries of Bilbao Bizkaia Kutxa Fundación Bancaria amounting to EUR 34,411 thousand and arranged professional services amounting to EUR 22 thousand.

11. INVENTORIES

The detail of "Inventories" at 31 December 2021 and 2020 is as follows:



		ands of ros
	31/12/21	31/12/20
Trains, traction equipment, civil engineering, signalling	22,961	23,893
Spare parts, components and other	252,747	250,884
Rolling stock	275,708	274,777
Buses	211,116	206,892
Total	486,824	481,669

At 31 December 2021, the Group had posted an impairment provision of EUR 37,190 thousand (31 December 2020: EUR 34,448 thousand).

At 31 December 2021, the Group had firm raw materials purchase commitments amounting to approximately EUR 651,928 thousand (31 December 2020: EUR 720,611 thousand).

The consolidated companies take out insurance policies to adequately insure their inventories. At 31 December 2021 and 2020, the insurance policies taken out covered the carrying amount of the inventories at those dates.

12. TRADE AND OTHER RECEIVABLES

a) Trade receivables for sales and services

The detail of "Trade Receivables for Sales and Services" at 31 December 2021 and 2020 is as follows:

	Thousands of Euros		
	31/12/21	31/12/20	
Trade receivables - in euros Trade receivables - in foreign	829,007	854,211	
currency	704,384	522,711	
Write-downs	(21,999)	(19,786)	
Total	1,511,392	1,357,136	

The detail of this heading, by trade receivables and contract assets, is as follows:

	Thousands of Euros			
	31/12/21	31/12/20		
Contract assets (Note 3-g)	1,004,812	813,859		
Customers billed	528,579	563,063		
Write-downs	(21,999)	(19,786)		
Total	1,511,392	1,357,136		

Contract assets and liabilities

The aggregate balance and change in contract assets and liabilities in 2021 and 2020 are as follows:

	Thousands of Euros		
	31/12/21 31/12/20		
Current contract assets	1,004,812	813,859	
Current contract liabilities (Note 19)	(746,804)	(807,549)	
Non-current contract liabilities (Note 21)	(65,889)	(65,394)	
Net balance	192,119	(59,084)	

	Thousands of Euros
Balance at 31/12/19	(90,849)
Changes in measure of progress	1,677,412
Billings	(1,667,152)
Penalties applied	24,734
Translation differences	(3,362)
Reclassifications and other	133
Balance at 31/12/20	(59,084)
Changes in measure of progress	1,842,691
Billings	(1,621,773)
Penalties applied	32,320
Translation differences	(1,396)
Reclassifications and other	(639)
Balance at 31/12/21	192,119

EUR 546,494 thousand of "Current Contract Liabilities" at 31 December 2020 were recognised as revenue in 2021 (2020: EUR 612,769 thousand). Moreover, no significant revenue was recognised for performance obligations satisfied in prior periods.



The Group also recognised a total of EUR 241,349 thousand under "Trade and other payables — Suppliers" in the accompanying consolidated balance sheet as costs for the provision of services related to train construction contracts, such expenses being accrued based on the measure of progress (31 December 2020: EUR 232,568 thousand).

The unrecognised revenue for performance obligations not satisfied at year-end relates to what is usually referred to as backlog (see definition in the Alternative Performance Measures section of the Directors' Report) (Note 27). 29% of that amount is expected to be recognised under "Revenue" in 2022, 23% in 2023 and the remainder in 2024 and subsequent years.

The provisions for third-party liabilities reducing "Contract Assets" amounted to EUR 23,548 thousand at 31 December 2021 (31 December 2020: EUR 56,992 thousand).

Customers billed

The amount of customers billed is recognised net of provisions for third-party liability. The provisions for third-party liability reducing the balance of customers billed at 31 December 2021 amounted to EUR 13,848 thousand (31 December 2020: EUR 76,746 thousand).

At 31 December 2021, the balances billed included EUR 28,838 thousand (31 December 2020: EUR 58,601 thousand) in relation to the agreement signed in prior years with Metro de Caracas, the balance of which is past due and relates to work performed, net of contractual provisions, and billed to the customer and the collection of which is considered to be covered by the insurance policy in force.

On 1 June 2021, the UTE CSM joint venture requested payment of the full maximum indemnifiable amount, given that on that date all the objective conditions for reporting a claim under the aforementioned insurance policy had been met. The credit insurance policy states that the term of payment of the requested indemnity is six months from the time the insurer receives the documentation that it requires in relation to the claim following the established procedures. The insurance company is now finalising its review of all the required documentation, which the joint venture has already delivered. At the date of authorisation for issue of these consolidated financial statements, the joint venture had collected EUR 29.8 million, equivalent to 50% of the indemnity, with the average collection period for the remaining amount being less than one year and recognised under "Trade receivables for sales and services" in the accompanying consolidated balance sheet.

At 31 December 2021, 32% of the billed receivables related to the top five customers (31 December 2020: 27%). "Trade Receivables" includes retentions at 31 December 2021 amounting to EUR 10,070 thousand (31 December 2020: EUR 6,611 thousand).

The past-due balances recognised under "Trade and Other Receivables" at 31 December 2021 and 2020 in addition to the past-due balances with Metro de Caracas are as follows:

	Thousands of Euros 31/12/21 31/12/20			
Past due > 90 days	35,140	15,174		
Past due > 180 days	128,358	133,654		
Total	163,498	148,828		

Approximately 47% of this balance is concentrated in two countries and four agreements in relation to which the Group is implementing active collection management measures, although no significant losses beyond those provisioned for are expected.

- At 31 December 2021, the Group had recognised a total of EUR 42,234 thousand (31 December 2020: EUR 39,764 thousand) corresponding to billed and unbilled balances receivable under contracts already performed that had yet to be collected after securing arbitration awards favourable to the Group and with subsequent favourable judgments.
- At 31 December 2021, the Group had recognised an amount of EUR 42,182 thousand (same amount at year-end 2020) relating to billed and unbilled balances pending collection in respect of a dispute with a customer for a project in which there are cross claims for delays in meeting the contractual milestones signed by the consortium to which CAF belongs. The litigation is in progress and, therefore, it is difficult to assess its possible impact; however, the Parent's directors consider that the likelihood of this situation giving rise to losses for the Group is low, since there are causes that have given rise to delays that can in no case be attributed to the consortium, the amounts claimed are greater than the damage caused to the customer, and there are claims for cost overruns incurred by the consortium attributable to the customer. At the date of authorisation for issue of these financial statements, two expert reports analysing the alleged delays have been issued as part of the legal proceedings and the proceedings are now awaiting a decision by the court.
- At 31 December 2021, the amount, past-due by more than 180 days, recognised under "Trade Receivables for Sales and Services" in relation to a fleet construction and supply contract in Brazil, net of advances received, amounted to EUR 8.9 million (31 December 2020: EUR 8.9 million), without taking into account the impairment losses or the provisions recognised, which cover the entire amount (Note 26).

Write-downs

The changes in write-downs in 2021 and 2020 were as follows:



2021

	Thousands of Euros
Balance at 31/12/20 (Nota 2-f)	19,786
Translation differences	211
Amount used	(873)
Provisions reversed with a credit to "Other Operating Expenses"	3,071
Reclassifications	(196)
Balance at 31/12/21	21,999

2020

	Thousands of Euros
Balance at 31/12/19 (Note 2-f)	19,130
Translation differences	(2,059)
Amount used	(1,936)
Provisions reversed with a credit to "Other Operating Expenses"	4,393
Reclassifications	258
Balance at 31/12/20	19,786

b) Other receivables

The breakdown of the heading "Other receivables" was as follows at 31 December 2021 and 2020:

	Thousands of Euros 31/12/21 31/12/20		
Concessions (Note 9-c)	97,704	89,559	
Other taxes receivable	65,257	74,682	
Employee receivables	2,541	1,871	
Sundry accounts receivable	2,939	4,682	
Total	168,441	170,794	

Other taxes receivable

At 31 December 2021, the Group had EUR 60,247 thousand and EUR 3,107 thousand in value added tax receivable and grants, respectively (31 December 2020: EUR 62,881 thousand and EUR 10,333 thousand, respectively).

13. OTHER CURRENT FINANCIAL ASSETS

The detail of "Other Current Financial Assets" at 31 December 2021 and 2020 is as follows:

2021

Financial assets: Type/Category	Thousands of Euros			
Financial assets. Type/Category	At amortised cost	At Fair Value through Profit or Loss	Total	
Current financial assets	42,583	86,078	128,661	
Other financial assets	2,711	-	2,711	
Short-term/current	45,294	86,078	131,372	

2020

Financial assets: Type/Category	Thousands of Euros			
rinancial assets. Type/Category	At amortised cost	At Fair Value through Profit or Loss	Total	
Current financial assets	40,539	61,097	101,636	
Other financial assets	364	-	364	
Short-term/current	40,903	61,097	102,000	

"Financial Assets at Amortised Cost" includes, mainly, the cash surpluses invested in government debt securities, repos, short-term deposits and term deposits. "Financial Assets at Fair Value through Profit or Loss" includes fixed-income investment funds. In both cases, these are short-term investments, the results of which are recognised with a credit to "Finance Income" in the accompanying consolidated statement of profit or loss. In 2021 the Group recognised income in this connection and in relation to the cash surpluses amounting to EUR 2,535 thousand (2020: EUR 2,585 thousand).



14. EQUITY

a) Share capital of the Parent

At both 31 December 2021 and 2020, the Parent's share capital was represented by 34,280,750 fully subscribed and paid shares each with a par value of EUR 0,301, all represented in book entry form and all listed on the stock exchange.

At 31 December 2021 and 2020, the following companies or entities had notified the Spanish National Securities Market Commission (CNMV) that they held voting rights of more than 3% of the Company's share capital:

	% 2021	% 2020
Cartera Social, S.A. (i)	24.20%	24.56%
Kutxabank, S.A. (ii)	14.06%	14.06%
Indumenta Pueri S.L.(iii)	5.02%	5.02%
Daniel Bravo Andreu (iv)	5.00%	5.00%
Norges Bank	-	3.26%
Santander Asset Management, S.A. S.G.I.I.C. (v)	3.07%	-

- i. The shareholders of this company are employees of the Parent.
- ii. Kutxabank S.A. holds the direct ownership interest, although the indirect holder is Bilbao Bizkaia Kutxa Fundación Bancaria, which controls Kutxabank S.A.
- iii. Indumenta Pueri, S.L. is the indirect holder. The direct holder is Global Portfolio Investments, S.L., a company controlled by Indumenta Pueri, S.L.
- iv. Daniel Bravo Andreu holds indirect ownership interest, although the direct holder is Danimar 1990, S.L.
- v. Santander Asset Management, S.A. S.G.I.I.C. is the indirect holder. It controls the voting rights of various Group companies.

The Annual General Meeting held on 10 June 2017 resolved to empower the Parent's Board of Directors, with express powers of delegation, for a period of five (5) years from that date, to issue debt instruments and fixed-income or other securities (including warrants) convertible into shares of the Parent or other Group companies, including the power to disapply shareholders' preemption rights for a maximum of 20% of the share capital at the authorisation date. This resolution superseded and rendered null and void the resolution previously adopted at the Annual General Meeting of the Company held on 7 June 2014. No convertible securities have been issued from the date of that resolution through to the date of authorisation for issue of these consolidated financial statements.

In addition, the Annual General Meeting held on 13 June 2020 vested powers in the Board of Directors to acquire treasury shares for a period of five years running from that date. This authorisation superseded and rendered null and void the powers previously granted to the directors at the Annual General Meeting held on 13 June 2015. No treasury shares have been issued from the date of that resolution through to the date of authorisation for issue of these consolidated financial statements.

In addition, the Annual General Meeting of Shareholders held on 5 June 2021 authorised the Board of Directors to increase share capital on one or more occasions, over a period of five years from that date, and subject to a cap of half of the share capital at the time of the authorisation, including the power to disapply pre-emptive subscription rights, if the Company's interest so requires and without such exclusion exceeding 20% of the share capital at the time of the authorisation. This authorisation superseded and rendered null and void the powers previously granted to the directors at the Annual General Meeting held on 2 June 2018. No capital increases have been carried out from the date of that resolution through to the date of authorisation for issue of these consolidated financial statements.

b) Share premium

The share premium account balance has no specific restrictions on its use.

c) Legal reserve

Under the Consolidated Spanish Limited Liability Companies Law, 10% of net profit for each year must be transferred to the legal reserve until the balance of this reserve reaches at least 20% of the share capital. The legal reserve can be used to increase capital provided that the remaining reserve balance does not fall below 20% of the increased share capital amount. Otherwise, until the legal reserve exceeds 20% of share capital, it can only be used to offset losses, provided that sufficient other reserves are not available for this purpose. At the end of 2021 and 2020 the balance of this reserve had reached the legally required minimum.

d) Restricted and unavailable reserves

In the separate financial statements of the consolidated companies, there were reserves totalling EUR 87,416 thousand and EUR 92,983 thousand at 31 December 2021 and 2020, respectively and approximately, corresponding to the legal reserve, balance



sheet revaluation reserve and reserve for depreciated capital and others, which are considered restricted and unavailable, respectively. Also, certain companies have reserves that are restricted as a result of financing agreements (Note 16).

In addition, until the balance of "Development Expenditure" has been fully amortised, no dividends may be distributed unless the balance of the unrestricted reserves is at least equal to the amount of the unamortised balances. Accordingly, at 2021 year-end EUR 61,928 thousand of the reserves were restricted as to their use (2020 year-end: EUR 66,774 thousand).

e) Dividends of the Parent

On 6 October 2021, the Board of Directors resolved to distribute an interim dividend against 2021 earnings in the amount of EUR 13.7 million. At 31 December 2021, the Parent had recognised that amount under "Interim dividend" in the accompanying consolidated balance sheet. It was subsequently paid in January 2022.

The Annual General Meeting held on 13 June 2020 resolved to pay dividends amounting to EUR 28,864 thousand, of which EUR 1,950 thousand related to profit for 2019 and EUR 26,914 thousand was distributed with a charge to voluntary reserves. At 31 December 2020, the Parent had recognised these amounts net of withholding tax under "Current Financial Liabilities" in the accompanying consolidated balance sheet. This amount was paid in January 2021 (Note 15).

f) Translation differences

The breakdown, by company, of "Translation Differences" at 31 December 2021 and 2020 is as follows:

	Thousands of Euros	
	31/12/21	31/12/20
CAF México, S.A. de C.V.	(1,344)	(2,643)
CAF Brasil Indústria e Comércio, S.A.	(57,867)	(57,831)
Construcciones y Auxiliar de Ferrocarriles Argentina, S.A.	(3,103)	(3,073)
CAF USA, Inc.	(190)	(3,702)
Construcción, Mantenimiento, Ferrovías y Subsistemas, S.A. de C.V.	(2,815)	(3,506)
CAFTurk Tren Sanayí Ve Tícaret Límíted Sírketí	(2,977)	(2,159)
CAF Argelia (EURL)	(908)	(942)
CAF India Private Limited	(1,410)	(1,889)
Ctrens Companhia de Manutençao, S.A.	(124,660)	(125,084)
Provetren, S.A. de C.V.	1,260	1,207
Solaris Bus & Coach, sp. z.o.o.	(16,528)	(14,269)
CAF Group UK Limited	258	(2,313)
CAF Rolling Stock UK Limited	1,562	1,591
Euromaint Gruppen AB	2,888	4,339
Euromaint Rail AB	(375)	(853)
Other companies	2,842	(404)
Total	(203,367)	(211,531)

g) Non-controlling interests

The detail of "Equity - Non-Controlling Interests" in the accompanying consolidated balance sheets and of the changes there in 2021 and 2020 is as follows:

	Thousands of Euros
Balance at 31 December 2019	12,130
Profit attributable to non-controlling interests	1,241
Translation differences	(423)
Transactions with non-controlling shareholders	(893)
Dividends	(821)
Balance at 31 December 2020	11,234
Profit attributable to non-controlling interests	2,851
Translation differences	(72)
Dividends	(215)
Balance at 31 December 2021	13,798

h) Capital management

The Group's capital management is aimed at achieving a financial structure that optimises the cost of capital, ensuring a sound financial position. This policy allows the Group to create value for shareholders by accessing the financial markets at a competitive cost in order to meet both debt refinancing needs and the investment plan financing requirements not covered by funds generated by the Group's business activities.

The directors of the CAF Group consider that the fact that the leverage ratio with recourse to the Parent is minimal is a good indicator that the objectives set are being achieved. They also believe that the Group's credit quality is commensurate to the profile of its businesses.

The CAF Group regularly assesses the appropriateness of its liability structure, and takes into consideration the projected cash flows, the maturity profile of its debt, the foreseeable evolution of its working capital and other future liquidity needs.



At 31 December 2021 and 2020, a substantial portion of the borrowings were directly assigned to activities such as the concessions in Brazil and Mexico (Note 9-c) and Solaris (Note 16). Leverage is taken to be the ratio of gross/net financial debt to equity:

	Thousands of Euros		
	31/12/21	31/12/20	
Net financial debt:			
Payment deferrals with public entities (Note 19)	513	5,229	
Interest-bearing refundable advances (Note 15)	8,143	10,021	
Bank borrowings - Non-current liabilities (Note 16)	675,569	808,849	
Bank borrowings and debt instruments – Current liabilities (Note 16)	282,703	170,760	
Gross financial debt	966,928	994,859	
Financial assets - Non-current assets (Note 9-c)	(8,872)	(8,432)	
Current financial assets (Note 13)	(128,661)	(101,636)	
Cash and cash equivalents	(551,372)	(573,928)	
Net financial debt	278,023	310,863	
Equity:			
Attributable to the Parent	726,662	632,969	
Non-controlling interests	13,798	11,234	
	740,460	644,203	

15. OTHER CURRENT AND NON-CURRENT FINANCIAL LIABILITIES AND OTHER OBLIGATIONS

The detail of the Group's financial liabilities at 31 December 2021 and 2020, by type and category for measurement purposes, is as follows:

	Thousands of Euros						
		31/12/21		31/12/20			
	Long-term	Short-term	Total	Long-term	Short-term	Total	
Refundable advances	26,988	9,646	36,634	31,458	11,111	42,569	
Employee benefit obligations (Note 23)	2,883	-	2,883	2,847	-	2,847	
Share purchase liabilities	6,312	3,804	10,116	4,184	3,804	7,988	
Payable to non-current asset suppliers (Note 8)	-	5,102	5,102	-	3,976	3,976	
Obligations under finance leases (Note 8-b)	39,310	17,194	56,504	39,114	17,882	56,996	
Dividend payable (Note 14-e)	-	12,381	12,381	-	25,616	25,616	
Other	1,113	580	1,693	1,012	123	1,135	
Total	76,606	48,707	125,313	78,615	62,512	141,127	

The detail, by maturity in the coming years, of other non-current financial liabilities is as follows (in thousands of euros):

2021

	Interest	Principal
2023	58	28,573
2024	43	14,943
2025	29	9,082
2026	14	6,278
2027 and subsequent years	1	29,817
Total	145	88,693
Accruals and discounting		(12,087)
Total carrying amount		76,606

2020

	Interest	Principal
2022	85	22,295
2023	58	21,689
2024	43	9,810
2025	29	6,165
2026 and subsequent years	15	32,642
Total	230	92,601
Accruals and discounting		(13,986)
Total carrying amount		78,615

Refundable advances

Through research and development programmes the Group has received certain grants to conduct research and development projects. These aids are recognised on the date it is effectively collected or, if applicable, when collected by the coordinator of the joint project. These grants consist of:

• Grants to partially meet the expenses and costs of these projects.



 Refundable advances in the form of loans which are generally interest-free and which usually have an initial grace period of 3 years and are taken to income in a period of over 10 years.

Employee benefit obligations

The Group has recognised its future obligations to employees who have entered into pre-retirement plans. At 31 December 2021, "Non-current financial liabilities – Other financial liabilities" and "Trade and other payables – Other payables" in the accompanying consolidated balance sheet include amounts of EUR 2,883 thousand and EUR 2,309 thousand (31 December 2020: EUR 2,847 thousand and EUR 2,649 thousand), respectively, in relation to the present value estimated by the directors of future payments to be made to employees who had relief contracts in effect as at December 2021. The net provision for 2021 was recognised with a charge of EUR 2,590 thousand (2020: EUR 2,745 thousand) to "Staff Costs" in the accompanying consolidated statement of profit or loss (Note 23).

Also, the detail of the present value of the obligations assumed by the Group relating to post-employment benefits and long-term employee benefits, net of the fair value of the plan assets allocated for the coverage thereof, at the end of 2021 and 2020, is as follows (Note 3-j):

	Thousands of Euros		
	31/12/21 31/12/20		
Present value of the obligations assumed	44,799	59,430	
Less – Fair value of plan assets	(41,808)	(58,989)	
Other current (assets) liabilities, net	2,991	441	

The present value of the obligations assumed was determined by qualified independent actuaries using the following actuarial techniques:

- Valuation method: projected unit credit method, which sees each period of service as giving rise to an additional unit of benefit entitlement and measures each unit separately.
- Actuarial assumptions used: unbiased and mutually compatible. In general, the most significant actuarial assumptions used in the calculations were as follows:

Actuarial Assumptions	2021	2020
Discount rate	0.85%-1.02%	0.72%-0.73%
Mortality tables	PERM/F/2012	PERM/F/2000P
Annual salary or pension increase rate	0.8%-2%	1-2%
Retirement age	65-67	65-67

The fair value of the plan assets was calculated at year-end using the projected unit credit method.

Share purchase liabilities

"Share Purchase Liabilities" includes the amounts foreseeably payable for the cross call options to acquire the remaining share capital of BWB Holdings Limited (26% of the remaining share capital) and the put options granted to the non-controlling interest of Lander Simulation and Training Solutions, S.A. (23.87% of the remaining share capital). The strike price of these transactions varies, depending on certain financial parameters of both companies on the date the options are exercised. The variable consideration payable for the acquisition of 100% of Orbital Sistemas Aeroespaciales, S.L. is also recognised there (Note 2-f).

In 2020, the minority shareholders exercised the related put options on 12% of the share capital of Lander Simulation and Training Solutions, S.A. and on 25% of the remaining share capital of Rifer, SRL, giving rise to a payment of EUR 2,684 thousand (Note 2-f). Additionally, a payment of EUR 1,125 thousand was made in 2020 in relation to the acquisition of 7.06% of the share capital of Lander Simulation and Training Solutions, S.A. in 2019.

The put options for the remaining capital of Lander Simulation and Training Solutions, S.A. were exercised in 2021. The exit option price is currently being calculated by an independent expert.

Lease liabilities

In 2021, "Obligations under Finance Leases" includes all the assets the Group holds as a lessee (Note 8-b). The weighted average rate used for discounting financial liabilities is approximately 4.6%.

16. CASH AND CASH EQUIVALENTS, BANK BORROWINGS AND DEBT INSTRUMENTS OR OTHER MARKETABLE SECURITIES

The detail of "Bank Borrowings" in the accompanying consolidated balance sheet is as follows:



		Thousands of Euros					
	Nominal		31/12/21		31/12/20		
	currency	Non-current	Current	Total	Non-current	Current	Total
Loans and credit accounts							
Ctrens - BNDES	BRL	56,730	14,669	71,399	70,604	13,698	84,302
Provetren – Bank union	USD	14,777	26,673	41,450	38,076	18,898	56,974
Parent (CAF, S.A.)	EUR	512,145	113,897	626,042	600,630	29,532	630,162
CAF Investment Projects, S.A.U.	EUR	19,935	-	19,935	19,901	-	19,901
Solaris Group	PLN/EUR	71,615	99,534	171,149	79,053	85,251	164,304
Actren Mantenimiento Ferroviario, S.A.	EUR	-	1,166	1,166	-	8,979	8,979
Other Group companies	EUR	367	85	452	585	2,359	2,944
		675,569	256,024	931,593	808,849	158,717	967,566
Debt instruments or other marketable securities							
Commercial paper issue	EUR	-	25,000	25,000	-	10,000	10,000
Accrued interest payable		-	1,679	1,679	-	2,043	2,043
Total		675,569	282,703	958,272	808,849	170,760	979,609

The change during the year in "Bank Borrowings and Debt Instruments or other Marketable Securities" (Note 15) was as follows:

	Thousands of Euros			
	Bank borrowings and debt instruments or other marketable securities	Other financial liabilities	Total	
Balance at 31 December 2020	977,566	141,127	1,118,693	
Cash flows from financing activities New drawdowns Payments at maturity (*) Dividend payments	389,336 (414,293) - (24,957)	7,168 (35,440) (25,616) (53,888)	396,504 (449,733) (25,616) (78,845)	
Other changes (without cash flows) Translation differences Dividends accrued, amortised cost adjustments and others	3,083 901 3,984	550 37,524 38,074	3,633 38,425 42,058	
Balance at 31 December 2021	956,593	125,313	1,081,906	

(*) A total of EUR 4,966 thousand is included in the statement of cash flows under "Proceeds/(payments) on financial liability instruments — Repayment and amortisation" as payment of deferred debts with foreign public entities.

The total amount of lease-related cash outflows in 2021 was EUR 22,018 thousand (2020: EUR 24,308 thousand).

The bank borrowings are presented in the consolidated balance sheet adjusted by the costs incurred in the arrangement of the loans.

Ctrens - BNDES -

In relation to the CPTM train lease operation described in Note 9-c, on 10 May 2011 subsidiary company Ctrens-Companhia de Manutençao, S.A. (Ctrens) entered into a financing agreement with Banco Nacional de Desenvolvimiento Econômico e Social (BNDES) for a maximum amount of BRL 946,890 thousand. The loan bears interest at TJLP (Taxa de Juros de Longo Prazo) plus a spread. The principal of the loan will be repaid in 160 successive monthly instalments, with the first repayment falling due in January 2013. In 2020, Ctrens applied for the Standstill COVID-19 offered by BNDES (similar to the agreement to extend the payment term with CPTM). Its request was accepted in July 2020, effectively suspending the repayment of the debt and interest payments over the period running from July to December 2020. Payments resumed under the normal arrangement in January 2021 and the final maturity date of the financing arrangement remains unchanged.

The contract includes certain restrictive clauses limiting the company Ctrens-Companhia de Manutençao, S.A. from obtaining new bank loans, granting guarantees, making capital repayments or distributing dividends, among other restrictions. It also imposes the obligation to maintain certain financial metrics as from January 2013, including the Debt Service Coverage Ratio (which must be higher than 1.2) and the Minimum Capital Structure Formula (which must be higher than 0.24). The terms of these clauses were duly fulfilled throughout 2021 and 2020. In addition, the cash balances from the concession in the amount of EUR 8,934 thousand at 31 December 2021 (31 December 2020: EUR 8,432 thousand) are used to guarantee the debt service, with the surplus balances being released quarterly once compliance with the relevant covenants has been confirmed.

Also, on 15 June 2011 the subsidiary entered into a "fiduciary" transfer of title agreement with BNDES whereby it assigned as a guarantee such collection rights as CTRENS might have vis-à-vis CPTM, as well as the guarantees provided by CPTM for the subsidiary and any amount claimable by the subsidiary from CPTM, the Parent and CAF Brasil Indústira e Comércio, S.A.



Provetren - Bank union -

In relation to the long-term train lease services agreement (PPS – Line 12) described in Note 9-c, on 7 December 2012 subsidiary company Provetren, S.A. de C.V. entered into a long-term financing agreement for a maximum sum of USD 300 million with a syndicate of banks comprising BBVA Bancomer, S.A., Banco Nacional de México, S.A., Banco Santander (Mexico) S.A., Sumitomo Mitsui Banking Corporation and Caixabank, S.A. The interest rate on the loan is referenced to LIBOR. To avoid fluctuations in the interest rate curve, and as it is customary in this type of financing arrangement, Provetren entered into an interest rate hedging agreement for 80% of the financing and for 80% of the term, which was cancelled on maturity in 2021 and was not renewed (Note 17).

The loan principal will be repaid in 39 consecutive quarterly instalments, in line with the collection profile under the PPS, the first maturity date being October 2013.

This contract includes certain restrictive clauses that limit Provetren, S.A., de C.V. from obtaining new bank loans, granting guarantees, making capital repayments or distributing dividends if certain ratios have not been achieved, among other restrictions. It also requires the company to maintain certain financial metrics as from October 2013, including the Debt Service Coverage Ratio (which must be higher than 1.15). The terms of these clauses were duly fulfilled throughout 2021 and 2020. In addition, cash balances under the concession in the amount of EUR 13,970 thousand at 31 December 2021 (31 December 2020: EUR 9,512 thousand) are used to guarantee the debt service, with the surplus balances being released quarterly once compliance with the relevant covenants has been confirmed.

Also, on the same date, 7 December 2012, the subsidiary with Banco Invex acting as Trustee and BBVA Bancomer, S.A. acting as Primary Beneficiary, entered into a trust agreement, whereby it assigned as a guarantee such collection rights as Provetren might have under the PPS, any collection rights arising from the interest rate hedge agreement, any collection rights under the manufacture and maintenance agreements, any income from VAT refunds and amounts arising from insurance policies.

The shares of the subsidiaries Ctrens-Companhia de Manutençao, S.A. and Provetren, S.A. de C.V. have been pledged to BNDES and the syndicate of banks mentioned above, respectively. In neither of the long-term financing agreements described above can the lenders have recourse to any of the companies composing the CAF Group other than those of a technical nature.

Loans of the Parent -

At year-end 2021, the Parent had 20 loans with 12 financial institutions, maturing between 2022 and 2026. None of this debt is subject to financial covenants linked to compliance with ratios.

Solaris

On 28 October 2016, Solaris Bus & Coach, sp. z.o.o. (Solaris) arranged various financing facilities with a consortium of Polish banks. This financing comprises a loan tranche and a credit facility tranche, which as at 31 December 2021 were drawn down in the amount of EUR 56.1 million. The maturity of both financing tranches remains unchanged for December 2024.

In addition, as at 31 December 2021 Solaris had EUR 23.2 million in recourse factoring debt and EUR 41.2 million drawn down under reverse factoring arrangements.

The first of the these debt packages is subject to compliance with a series of financial covenants, including the requirement to maintain a debt ratio of less than 3 (or 4.5 considering recourse factoring in the debt), a debt service coverage ratio of 1.5 or more, an equity to assets ratio of 17% or more, positive net equity and a cap on the amount that can be invested. All these requirements were met as at 31 December 2021. As the terms of this debt also limit the distribution of funds to shareholders until 2023, cash amounting to EUR 35,389 thousand at Solaris at 31 December 2021 (31 December 2020: EUR 22,190 thousand) was earmarked for the Solaris Group's needs. This entire financing package is secured mainly by guarantees on assets and receivables (property, plant and equipment, trademarks, current accounts and accounts receivable, among others) delivered by Solaris to the banks.

Aside from the financing package described above, Solaris arranged a loan of EUR 21.8 million in 2020 with various financial institutions, 80% of which is guaranteed by the Polish national bank and matures in June 2022.

Lastly, at 31 December 2021 the Solaris Group's subsidiaries had credit facilities and factoring lines with recourse amounting to EUR 28.8 million.

CAF Investment Projects, S.A.U. and others -

In July 2016 the subsidiary CAF Investment Projects, S.A.U. drew down a loan for EUR 20,000 thousand. This loan is guaranteed by the Parent, has a term of eight years and a grace period of six years, and bears interest tied to Euribor. This loan establishes the obligation to maintain a minimum ratio between the contribution received from the lender and the amount invested by CAF Investment Projects, S.A.U. in foreign companies. At 31 December 2021 and 2020, this ratio was achieved.

The remaining financial debt relates to loans received by various subsidiaries that are tied to a market interest rate.



Commercial paper issue -

The Parent, as per the approval granted by its Board of Directors on 17 December 2020, formalised a commercial paper programme (Commercial Paper Programme CAF 2020), for an aggregate maximum nominal balance of EUR 250 million. The programme was listed on 21 December 2020 on the Spanish Alternative Fixed Income Market (Mercado Alternativo de Renta Fija, or "MARF") and renewed on 22 December 2021. In 2021, a total of EUR 160 million was issued under this programme. The Programme allows the Parent, under the terms and conditions set out in the Information Memorandum and for a period of 12 months, to issue commercial paper maturing within 730 days, which will be listed on the MARF. Of this total limit, there was an outstanding issued volume of EUR 25 million at 31 December 2021 (31 December 2020: unused).

Undrawn credit facilities and maturities -

The CAF Group constantly assesses its available liquidity, including cash balances, short-term liquid investments, the availability of lines of credit, access to short-term capital market instruments and the generation of cash flows from operating activities, in order to meet the Group's liquidity needs at all times. To this end, the following factors, among others, are taken into consideration: the historic volatility of the Group's liquidity needs, their seasonality, the maturity profile of the borrowings, the needs arising from investment plans, the expected level of customer advances and the evolution of working capital. To define target levels of available liquidity worse-than-base-case scenarios are taken into consideration.

The Group's companies have undrawn credit facilities amounting to EUR 411,436 thousand (31 December 2020: 439,746 thousand) in the form of undrawn loans, credit facilities and factoring arrangements, which are tied mainly to Euribor plus a market spread.

The repayment schedule of non-current bank borrowings is as follows (in thousands of euros):

2021

	Interest	Principal
2023	13,830	90,818
2024	11,194	191,685
2025	5,063	256,667
2026	1,233	130,077
2027 and subsequent years	-	8,693
Total	31,320	677,940
Accruals		(2,371)
Total carrying amount		675,569

2020

	Interest	Principal
2022	16,326	181,472
2023	12,773	97,335
2024	10,034	188,617
2025	4,720	240,316
2026 and subsequent years	1,066	101,932
Total	44,919	809,672
Accruals		(823)
Total carrying amount		808,849

17. DERIVATIVE FINANCIAL INSTRUMENTS

The CAF Group uses derivative financial instruments to hedge the risks to which its activities, transactions and future cash flows are exposed, mainly risks arising from changes in exchange rates and interest rates (Note 5-a). The CAF Group arranges foreign currency hedges in order to mitigate the potential adverse effect that changes in exchange rates might have on future cash flows relating to transactions and loans in currencies other than the functional currency of the company concerned.

Also, certain fully consolidated companies and certain companies accounted for using the equity method have arranged interest rate hedges (Note 5-a).

The breakdown of the net balances of derivatives, basically fair value hedges, recognised in the consolidated balance sheets as at 31 December 2021 and 2020 is as follows:



	Maturity (in currency)			
Currency put options at 31/12/21	2022	2023	2024 and subsequent years	
Fair value hedges				
USD currency forwards (*)	308,585,074	2,397,772	26,463,639	
GBP currency forwards	302,052,090	62,691,566	966,311	
EUR currency forwards	4,724,206	-	-	
BRL currency forwards	100,955,824	-	=	
SEK currency forwards	1,035,174,047	245,030,961	1,825,785,890	
AUD currency forwards	369,584,896	284,359,106	118,230,883	
SAR currency forwards	78,535,012	-	=	
MXP currency forwards	367,602,719	-	-	
CAD currency forwards	29,848,644	9,264,215	161,244,174	
TRY currency forwards	1,124,550	-	=	
JPY currency forwards	13,767,210,625	-	-	
NZD currency forwards	1,907,418	-	-	
HKD currency forwards	92,696,630	-	-	
HUF currency forwards	191,073,000	-	-	
NOK currency forwards	5,000,000	-	-	
TWD currency forwards	1,180,757,342	-	-	
ILS currency forwards	62,910,989	17,285,006	-	
INR currency forwards	13,788,712	-	-	
Cash flow hedges-				
TRY currency forwards	6,663,311	-	-	
SAR currency forwards	24,014,786	-	-	

(*) Includes the partial hedge of the net investment in CAF USA, Inc. of USD 22,300 thousand and the hedge of the net investment in Provetren of USD 186,618 thousand, whose functional currency is the USD.

	N	Maturity (in currency)
Currency call options at 31/12/21	2022	2023	2024 and subsequent years
Fair value hedges			
USD currency forwards	21,175,499	1,132,764	=
EUR currency forwards	8,781,684	=	=
MXP currency forwards	133,463,232	=	=
JPY currency forwards	388,186,294	174,960,000	1,574,640,000
GBP currency forwards	123,528,269	2,733,240	=
AUD currency forwards (Notes 9-a and 26)	9,072,272	7,760,500	28,078,510
NOK currency forwards	95,835,687	100,000,000	-
ILS currency forwards	41,798,566	-	-
Cash flow hedges-			
COP currency forwards	39,982,352,456	-	-
TRY currency forwards	4,695,246	-	-
AUD currency forwards	1,000,000	-	-

Interest rate derivatives	Loan maturity (in currency)			
interest rate derivatives	Interest rate derivatives 2022 2023 2024 and subs			
Euribor swap	-	25,000,000	-	

		Thousands of Euros		
	Fair v	Fair value		flow
	31/12/21	31/12/20	31/12/21	31/12/20
Hedges:				
USD currency forwards	(16,278)	4,246	=	-
GBP currency forwards	(6,785)	(3,219)	-	-
MXP currency forwards	(815)	(974)	=	-
BRL currency forwards	(1,039)	(1,183)	-	-
EUR currency forwards	(830)	(380)	=	-
SEK currency forwards	(2,530)	(4,690)	=	-
SAR currency forwards	(378)	1,903	(96)	-
COP currency forwards	1,151	1,096	1,910	766
JPY currency forwards	893	2,953	-	(281)
AUD currency forwards	(4,610)	(4,643)	7	- ` '
CAD currency forwards	8,094	-	-	-
Currency forwards in other currencies	39	(294)	(131)	77
Forward rate agreements	-	-	(356)	(670)
Value at year-end (*)	(23,088)	(5,185)	1,334	(108)



(*) Before considering the related tax effect.

2020

	Maturity (in currency)			
Currency put options at 31/12/20	Currency put options at 31/12/20 2021 2022		2023 and subsequent years	
Fair value hedges				
USD currency forwards (*)	377,986,634	1,817,804	-	
GBP currency forwards	172,648,152	180,166,152	63,657,877	
EUR currency forwards	21,724,206	-	-	
BRL currency forwards	116,253,685	-	-	
SEK currency forwards	673,370,602	113,046,807	208,762,058	
AUD currency forwards	82,062,177	322,374,908	372,075,157	
SAR currency forwards	88,292,442	-	-	
MXP currency forwards	1,086,632,799	49,088,605	-	
CAD currency forwards	1,056,000	-	-	
TRY currency forwards	1,540,950	-	-	
JPY currency forwards	13,767,210,625	-	-	
NZD currency forwards	1,600,000	-	-	
HKD currency forwards	-	92,696,630	-	
HUF currency forwards	2,774,460,109	-	-	

(*) Includes the partial hedge of a net investment in CAF USA, Inc. amounting to USD 22,300 thousand and the hedge of a net investment in Provetren amounting to USD 191,424 thousand.

	Maturity (in currency)			
Currency call options at 31/12/20	2021 2022		2023 and subsequent years	
Fair value hedges				
USD currency forwards	15,153,788	28,553,760	-	
EUR currency forwards	2,487,506	7,617,317	-	
MXP currency forwards	700,878,878	-	-	
JPY currency forwards	1,482,706,334	-	-	
GBP currency forwards	137,586,127	899,259	-	
AUD currency forwards (Notes 9-a and 26)	6,572,272	2,500,000	28,078,510	
Cash flow hedges-				
COP currency forwards	-	41,426,907,240	-	
ILS currency forwards (Notes 9-a and 26)	21,798,566	20,000,000	-	
JPY currency forwards	658,494,064	-	-	

Interest rate derivatives	Loan maturity (in currency)				
interest rate derivatives	2021 2022 2023 and subsequent years				
Euribor swap	-	-	25,000,000		
LIBOR swap	USD 58,988,067	-	-		

At the end of 2021 and 2020, associate S.E.M. Los Tranvías de Zaragoza, S.A. (Note 9-a) had arranged various swaps related to the nominal amount of its financial debts. These swaps were designated as cash flow interest rate hedges, and the negative value thereof attributable to the Group amounted to EUR 3,682 thousand at 31 December 2021, net of the related tax effect (31 December 2020: EUR 4,002 thousand). Meanwhile, associates Momentum Trains Holding Pty Ltd and LAVI Light Rail O&M Ltd. (Note 9-a) arranged derivatives designated as cash flow hedges, and the positive net value thereof attributable to the Group amounted to EUR 5,176 thousand at 31 December 2021 (31 December 2020: negative value of EUR 9,491 thousand). These amounts were recognised under "Equity - Valuation Adjustments - Hedges" in the consolidated balance sheet as at 31 December 2021.

Following, there is a reconciliation of the remeasurement at each year-end to the carrying amounts recognised in the consolidated balance sheet (in thousands of euros):

	2021	2020
Non-current assets	35,408	41,736
Current assets	48,477	15,589
Non-current liabilities	(36,292)	(42,547)
Current liabilities	(69,347)	(20,071)
Balance sheet net total	(21,754)	(5,293)
Fair value	(23,088)	(5,185)
Cash flow	1,334	(108)
Total derivatives	(21,754)	(5,293)

In 2021 the ineffective portion of the hedging transactions charged to profit or loss resulted in income of EUR 1,301 thousand (2020: income of EUR 2,104 thousand), mainly as a result of changes in the estimated amounts of the hedged items.



Also, the settlement in the value of the fair value derivatives resulted in an expense of EUR 1,714 thousand in 2021 (2020: expense of EUR 2,700 thousand), which is similar to the changes in value of the hedged items.

The items hedged by the Group, as indicated in Note 5-a on Market Risks, are currency transactions included in each of the commercial agreements. When the hedges are initially arranged these transactions comprise either firm commitments (in which case they are recognised as fair value hedges) or highly probable transactions (in which case they are recognised as cash flow hedges) or as net investment in foreign countries.

18. CURRENT AND DEFERRED TAXES

The Group calculated the provision for income tax at 31 December 2021 in accordance with the applicable tax legislation. However, if the tax treatment were to differ from those provided for in current legislation as a result of tax reforms, such treatment would be applied immediately in the financial statements issued subsequent to the approval thereof.

Since 2007, the Parent has been paying tax under the Consolidated Tax Regime within the Historical Territory of Gipuzkoa together with the following subsidiaries: CAF Investment Projects, S.A.U., CAF I+D, S.L.U., Geminys, S.L., CAF Signalling, S.L.U., Rail Line Components, S.L.U., CAF Turnkey & Engineering, S.L.U., CAF Power & Automation, S.L.U., Centro de Ensayos y Análisis Cetest, S.L., CAF Diversified Business Development, S.A.U., CAF Rail Digital Services, S.L.U., CAF Engineering Modernizations, S.L.U. and Lander Simulation & Training, S.A.

The reconciliation of the Group's accounting profit to its income tax expense is as follows:

	Thousands of Euros	
	2021	2020
Accounting profit before tax	129,832	49,077
Tax rate of the Parent	24%	24%
Income tax calculated at the tax rate of the Parent	31,160	11,778
Effect of the different tax rate of subsidiaries	3,231	3,216
Effect of exempt income and non-deductible expenses for tax purposes	5,853	6,079
Effect of tax credits and other tax relief recognised in the year	(4,686)	(2,990)
Effect of tax assets and deferred taxes not recognised in previous years	5,320	22,450
Adjustments recognised in the year relating to prior years' income tax	103	(1,794)
Change in tax rate	80	85
Total income tax expense recognised in the consolidated statement of profit or loss	41,061	38,824
Current tax expense (income) (*)	39,404	48,018
Deferred tax expense (income)	1,657	(9,194)

(*) Including prior years' adjustments and income tax.

The impact corresponding to "Effect of exempt income and non-deductible expenses for tax purposes" relates to those items that do not qualify as a tax expense. In 2021, a negative adjustment of EUR 6 million was recognised to reflect the non-deductibility of certain liability provisions, non-deductible depreciation and non-deductible foreign withholdings (2020: EUR 10 million). A positive adjustment of EUR 3.9 million was also recognised in 2020 for the exemption for reinvestment of capital gains from the sale of fixed assets described in Note 7 to the consolidated financial statements.

Meanwhile, and due to the negative impact of the COVID-19 pandemic on results in 2020, certain CAF Group companies reported tax losses that were not recognised as Deferred tax assets according to Management's estimation as to their recoverability, thus resulting in an expense of EUR 22.4 million for "Effect of tax assets and deferred taxes not recognised in previous years". The expense recognised in this connection in 2021 relates mainly to tax losses incurred by subsidiary company CAF Brasil Indústria e Comércio, S.A. and not recognised as "Deferred tax assets".

The difference between the tax charge allocated and the tax payable for 2021 is presented under "Deferred Tax Assets" and "Deferred Tax Liabilities" on the asset and liability sides, respectively, of the accompanying consolidated balance sheet.

	Thousands of Euros					
	31/12/20	Inclusions in the scope of consolidation	Additions, regularizations and tax rate changes	Disposals	Translation differences	31/12/21
Deferred tax assets:						
Tax credit and tax loss carryforwards (Note 3-k)	55,775	-	1,946	(15,710)	43	42,054
Provisions temporarily not deductible	83,955	-	23,727	(12,313)	(129)	95,240
Effect of asset revaluation- Gipuzkoa Regulation						
1/2013	2,069	-	-	(150)	-	1,919
Elimination of profits on consolidation and other	5,349	-	(68)	-	36	5,317
	147,148	-	25,605	(28,173)	(50)	144,530
Deferred tax liabilities:						
Clients portfolio provisions, unrestricted and						
accelerated depreciation (Notes 7, 8 and 9)	93,497	615	2,463	(2,026)	5,275	99,824
Revaluation of intangible and material assets (Notes						
2-f and 14)	39,937	2,560	(26)	(1,997)	(138)	40,336
Exchange differences	109	-	329	-	(2)	436
Goodwill	16	-	-	-	-	16
Elimination of profits on consolidation and other	674	-	88	(14)	(23)	725



Thousands of Euros					
31/12/20	Inclusions in the scope of consolidation	Additions, regularizations and tax rate changes	Disposals	Translation differences	31/12/21
134,233	3,175	2,854	(4,037)	5,112	141,337

	Thousands of Euros					
	31/12/19	Inclusions in the scope of consolidation	Additions, regularizations and tax rate changes	Disposals	Translation differences	31/12/20
Deferred tax assets:						
Tax credit and tax loss carryforwards (Note 3-k)	60,419	256	(876)	(3,995)	(29)	55,775
Provisions temporarily not deductible	78,052	-	23,039	(13,051)	(4,085)	83,955
Effect of asset revaluation- Gipuzkoa Regulation 1/2013	2,259	-	-	(190)	-	2,069
Elimination of profits on consolidation and other	5,404	-	1,268	(173)	(1,150)	5,349
	146,134	256	23,431	(17,409)	(5,264)	147,148
Deferred tax liabilities: Clients portfolio provisions, unrestricted and accelerated				()	(1)	
depreciation (Notes 7, 8 and 9)	113,883	-	3,131	(5,617)	(17,900)	93,497
Revaluation of intangible and material assets (Notes 2-f and 14)	42,785	444	-	(1,950)	(1,342)	39,937
Exchange differences	549	-	-	(440)	-	109
Goodwill	16	-	-	-	-	16
Elimination of profits on consolidation and other	1,912	-	(1,262)	-	24	674
	159,145	444	1,869	(8,007)	(19,218)	134,233

In 2021 the Group expects to take tax credits amounting to EUR 6,995 thousand (2020: EUR 9,643 thousand) mainly in relation to tax credits for R&D expenditure and international double taxation tax credits. Unused tax credits after projected income tax for 2021 amounted to EUR 96,807 thousand (2020: EUR 97,280 thousand), of which EUR 18,089 thousand (arising mainly from the Parent's tax group) are recognised under "Deferred Tax Assets - Tax Credit and Tax Loss Carryforwards" (2020 EUR 25,440 thousand). The tax loss carryforwards (pending application) recognised amounted to EUR 23,965 thousand at 31 December 2021 (31 December 2020: EUR 30,335 thousand). The tax loss carryforwards relate mainly to the Parent's tax group EUR 21,873 thousand (31 December 2020: EUR 29,251 thousand).

At 31 December 2021, Provetren, S.A. de C.V. also recognised deferred tax liabilities of EUR 61,045 thousand to reflect the temporary difference between the assets' carrying amounts in the financial statements and their tax bases measured by applying the 30% tax rate in accordance with current Mexican tax legislation (31 December 2020: EUR 57,879 thousand).

Lastly, at 31 December 2021 the subsidiary Ctrens recognised a deferred tax liability amounting to EUR 33,720 thousand as a result of the difference between the tax base and the carrying amount of the concession's financial asset caused by differences in the timing of recognition of amortisation (31 December 2020: EUR 31,656 thousand).

In general terms, the assets or equity items subject to the aforementioned tax credits must remain in operation in the Group, and be assigned, where applicable, to their intended purpose, for a minimum period of five years, or of three years in the case of movable property, unless the useful life is less, without being transferred, leased or assigned to third parties for their use, with the exception of justified losses.

In view of the uncertainty inherent to the recoverability of deferred tax assets, the Group's recognition policy is based on an assessment of its backlog. In accordance with this criterion, the Group has not capitalised tax credits and tax loss carryforwards amounting to EUR 169,912 thousand (2020: EUR 159,887 thousand), arising mainly at the tax group in the Historical Territory of Gipuzkoa, CAF Brasil Indústria e Comércio, S.A., CAF France SAS, Trenes de Navarra, S.A.U. and Solaris Bus Ibérica, S.L.U., which will be capitalised to the extent that they can be applied in subsequent years in accordance with the applicable legal limits and deadlines. Also, the Group has unrecognised deferred tax assets, with no defined last year for deduction, amounting to EUR 13,121 thousand (2020: EUR 10,988 thousand).

The amount of the (unrecognised) tax credits, tax loss carryforwards and deferred tax assets and their schedule for use by the Group is as follows:

	Thousands of Euros		
	31/12/21	31/12/20	
Expiring in 2021	392	372	
Expiring in 2022	1,056	-	
Expiring in 2023	421	1,036	
Expiring in 2024	624	380	
Expiring in 2025	1,530	743	
Expiring in 2026	816	1,571	
Expiring in 2027	680	1,023	
Expiring in 2028	321	956	
Expiring in 2029 and subsequent years	128,555	120,799	
Unlimited	48,638	43,995	
	183,033	170,875	



Under current legislation, taxes cannot be deemed to have been definitively settled until the tax returns filed have been reviewed by the tax authorities or until the four-year statute-of-limitations period has expired. At 2021 year-end the Group had 2016 and subsequent years open for review by the tax authorities for income tax and 2018 and subsequent years for the other taxes to which it is subject at the companies which file tax returns in Spain and, at the foreign companies, in accordance with local legislation. The Parent's directors consider that they have settled the aforementioned taxes adequately and, therefore, although discrepancies might arise in the interpretation of the tax legislation in force in terms of the tax treatment of transactions, the resulting liabilities, if any, would not have a material effect on the accompanying consolidated financial statements.

On September 25, 2020, the assessments related to the verification and investigation actions of partial scope related to Corporate Income Tax for the periods 2012 to 2015 of the Parent Entity, as well as of the Tax Group No. 03/07/G, were signed in conformity, without any liability having arisen for the Parent Entity or for the entities comprising the Tax Group.

19. OTHER PAYABLES

The breakdown of the heading "Other Payables" was as follows at 31 December 2021 and 2020:

	Thousands of Euros		
	31/12/21 31/12/20		
Non-current contract liabilities (Note 12)	746,804	807,549	
Other taxes payable	74,970	69,060	
Sundry trade payables	60,903	55,416	
Staff – Outstanding remuneration	49,758	44,776	
Total	932,435	976,801	

The detail of the receivables from and payables to public authorities at 31 December 2021 and 2020 is as follows:

Concept	Thousands of Euros	
	31/12/21	31/12/20
Accrued social security taxes	23,638	23,510
Regular taxes –		
VAT (Note 9-b)	34,826	28,577
Other	-	72
Personal income tax withholdings	15,168	13,646
Withholding taxes on dividends	1,338	3,255
Total	74,970	69,060

In 2011 the Parent and certain subsidiaries were authorised to file consolidated VAT returns.

These balances include debts for payment deferrals with foreign public entities amounting to EUR 513 thousand (31 December 2020: EUR 5,229 thousand).

20. SHORT AND LONG-TERM PROVISIONS

a) Breakdown

This heading of the accompanying consolidated balance sheet breaks down as follows:

	Thousands of Euros		
	31/12/21	31/12/20	
Non-current provisions for contingent liabilities and commitments	91,298	100,195	
Current provisions	286,319	216,248	
Total	377,617	316,443	

b) Non-current provisions for contingent liabilities and commitments

The breakdown by item of "Non-current provisions" in the consolidated balance sheet at 31 December 2021 and 2020 is as follows:

Non-current provisions	Thousands of Euros	
	31/12/21	31/12/20
Provisions for litigation	30,200	27,618
Investments accounted for using the equity method (Note 9)	2,424	8,199
Provisions for warranties	48,686	53,698
Provision for long-term remuneration to staff and other	9,988	10,680
Total	91,298	100,195

As a result of the administrative decision in July 2019, arising as result of the investigation initiated in 2013 into the participation of various rolling stock manufacturers in possible anti-competitive practices described in Note 26, the Group keeps a provision amounting to EUR 29 million (31 December 2020: EUR 28 million).



Also, the Group recognises employment-related provisions under "Non-Current Provisions" for present obligations arising from past events that are expected to be settled when they fall due through an outflow of resources. The amount is based on the best estimate made by the Parent's directors at the reporting date and the obligations are recognised at the present value whenever the financial effect is material.

The changes in this heading in 2021 and 2020 were as follows (in thousands of euros) (Note 2-e):

	Non-current provisions
Balance at 31/12/19	84,645
Net charge for the period	50,111
Amounts used charged to profit or loss	(1,518)
Translation differences	(11,615)
Change in value of investments accounted for using the equity method	8,199
Transfers to current provisions	(29,627)
Balance at 31/12/20	100,195
Net charge for the period	47,513
Amounts used charged to profit or loss	(4,581)
Translation differences	109
Change in value of investments accounted for using the equity method	(5,775)
Transfers to current provisions	(46,163)
Balance at 31/12/21	91,298

c) Current provisions

"Current provisions" in the accompanying consolidated balance sheet includes the provisions recognised by the Group to cover mainly warranty expenses, contractual support services and other matters arising from its business activities.

The changes in this heading in 2021 and 2020 were as follows (in thousands of euros) (Note 2-e):

	Current provisions				
	Contractual liability	Warranty and Support Services Litigation	Litigation	Other Provisions	Total current provisions
Balance at 31/12/19	52,927	133,778	1,944	11,873	200,522
Net charge for the period	23,569	69,985	2,486	2,807	98,847
Amounts used charged to profit or loss	(29,954)	(69,466)	(394)	(3,577)	(103,391)
Translation differences	(1,028)	(7,524)	(77)	(1,214)	(9,843)
Transfers	(363)	30,429	(21)	68	30,113
Balance at 31/12/20	45,151	157,202	3,938	9,957	216,248
Net charge for the period	12,639	98,866	(2,712)	(1,456)	107,337
Amounts used charged to profit or loss	(11)	(80,796)	(44)	(2,891)	(83,742)
Translation differences	3	824	1	- ' '	828
Transfers	(15,282)	43,791	-	17,139	45,648
Balance at 31/12/21	42,500	219,887	1,183	22,749	286,319

Contractual liability and warranty and support services

The provisions for contractual liability relate mainly to provisions for onerous contracts. The provisions for warranty and support services relate to estimated future costs (based on historic data and technical analyses) to which the Group is committed in accordance with the warranty period provided for in the contracts. The expected period to settle the provisions varies on the basis of their nature, the average approximate period being:

- · Contractual liability: 1-2 years
- · Warranty: 1-4 years (varies on the basis of the contractual arrangement to which it relates)

The expenses incurred in 2021 and 2020 in connection with the provision of contractual warranty services (approximately EUR 80,796 thousand and EUR 69,466 thousand, respectively) were recognised under "Procurements" and "Staff costs" in the accompanying consolidated statements of profit or loss for 2021 and 2020.

21. OTHER NON-CURRENT/CURRENT ASSETS AND LIABILITIES

The detail of the Group's "Other assets" at 31 December 2021 and 2020 is as follows:

	Thousands	of Euros
	31/12/21	31/12/20
Assets for the right to recover (Note 3-f)	5,129	6,592
Other non-current assets	5,129	6,592
Prepayments	9,013	9,737
Other current assets	9,013	9,737

The detail of the Group's "Other liabilities" at 31 December 2021 and 2020 is as follows:



	Thousands of Euros	
	31/12/21	31/12/20
Non-current contract liabilities (Note 12)	65,889	65,394
Advances received on operating leases (Note 8)	10,520	19,587
Refund liabilities (Note 3-f)	5,670	8,933
Other non-current liabilities	82,079	93,914
Advances received on operating leases (Note 8)	4,663	2,711
Unearned income	1,262	1,484
Refund liabilities (Note 3-f)	415	468
Other current liabilities	6,340	4,663

The breakdown by maturity of the item "Advances received on operating leases" is as follows:

Last year for deduction	Thousands of Euros		
Last year for deduction	31/12/21	31/12/20	
1-2 years	120	6,266	
2-3 years	2,455	523	
3-4 years	6,361	3,001	
4-5 years	1,584	7,946	
Over 5 years	-	1,851	
Total	10,520	19,587	

As detailed in Note 3-f, certain bus sale agreements grant customers a right to recover. If it is determined that the contract is an operating lease, the billings received in advance are recognised under "Advances Received on Operating Leases".

If, on the other hand, it is concluded that the contract is a sale with a right of return, the value of the asset to be repurchased by the company is recognised under "Assets for the Right of Return" and the amount expected to be paid to recover the asset is recognised under "Refund Liabilities".

22. INCOME AND EXPENSES

a) Procurements

	Thousand	Thousands of Euros	
	2021	2020	
Materials used (*)	1,345,002	1,236,308	
Work performed by other companies	297,319	242,498	
Total	1,642,321	1,478,806	

(*) 67% in euros, and the remainder mainly in US dollars, pounds sterling and Polish zlotys (2020: 69% in euros).

b) Other operating expenses

	Thousands of Euros	
	2021	2020
Outside services	325,733	317,738
Taxes other than income tax	3,622	3,760
Change in operating provisions and allowances and other (Notes 12 and 20)	70,611	44,119
Other current operating expenses	6,501	762
Total	406,467	366,379

The fees for audit services relating to Construcciones y Auxiliar de Ferrocarriles, S.A. and subsidiaries amounted to EUR 1,303 thousand in 2021 (2020: EUR 1,285 thousand). Of this amount, the fees incurred for annual audits of companies audited by the global organisation Ernst & Young amounted to EUR 770 thousand (2020: EUR 660 thousand for annual audits of companies audited by the global organisation Deloitte). In addition, fees for other professional services provided by the principal auditor amounting to EUR 87 thousand were billed in 2021 (2020: EUR 236 thousand), of which EUR 75 thousand was for audit-related attest services including six-monthly reviews (2020: EUR 181 thousand), EUR 7 thousand for tax services (2020: EUR 7 thousand) and the remainder for other services.

"Change in operating provisions and allowances and other" mainly reflects the change in provisions for warranty expenses and technical support services (Note 20).

c) Information on the environment

In 2021 investments made in systems, equipment and facilities designed for environmental protection and improvement amounted to EUR 2,168 thousand (2020: EUR 2,971 thousand).



The Group did not receive any environmental grants in 2021.

At 31 December 2021 and 2020, the Group did not have any litigation in progress or contingencies relating to environmental protection and improvement. The Group companies' directors do not expect any material liabilities to arise as a result of the Group's environmental activities and, accordingly, the accompanying consolidated balance sheet does not include any provisions in this connection.

In 2021 the Group incurred environmental expenses amounting to EUR 1,857 thousand (2020: EUR 1,726 thousand).

d) Grants related to income

Most of the grants transferred to profit or loss in 2021 and 2020 related to grants awarded under various Spanish ministerial and European programme calls, in respect of which all the costs to be supported were incurred.

Grants must be refunded together with the related market interest if the R&D investments envisaged under the projects are not ultimately made.

The grants related to income recognised in 2021 under "Other Operating Income" in the accompanying consolidated statement of profit or loss amounted to EUR 5,238 thousand (2020: EUR 5,366 thousand).

23. AVERAGE HEADCOUNT AND STAFF COSTS

The average headcount in 2021 and 2020 was as follows:

Professional	Average headcount	
category	2021	2020
Board members	2	2
Senior executives	7	10
Employees	6,605	6,282
Manual workers	6,499	6,788
Total (*)	13,113	13,082

(*) At 31 December 2021, there were 13,284 employees (31 December 2020: 13,057 employees).

The breakdown, by gender, of the average headcount in 2021 and 2020 is as follows:

Professional	2021		2020	
category	Men	Women	Men	Women
Board members	1	1	1	1
Senior executives	6	1	9	1
Employees	4,872	1,733	4,651	1,631
Manual workers	6,223	276	6,479	309
Total	11,102	2,011	11,140	1,942

At 31 December 2021, the Parent's Board of Directors comprised 7 men and 4 women (2020: 7 men and 4 women).

The detail of staff costs is as follows (in thousands of euros):

	2021	2020
Wages and salaries (Note 15)	538,317	517,528
Social security costs	146,321	145,902
Other expenses (Note 3-j)	30,027	31,609
Total	714,665	695,039

24. INFORMATION ON THE BOARD OF DIRECTORS

a) Remuneration and other benefits of directors

In 2021 and 2020, in addition to any further amounts payable as described in Note 3-j, the overall remuneration of the members of the Parent's Board of Directors amounted to approximately EUR 7,232 thousand and EUR 1,716 thousand, respectively, in respect of wages, life insurance, attendance fees and fixed remuneration, and funds accumulated by the current directors under long-term savings systems with vested economic rights in the year. In 2021, the Parent made contributions to long-term savings plans in the form of long-term savings insurance under the defined contribution system and under which the Parent is the policyholder, for a total of EUR 1,500 thousand (2020: EUR 1,300 thousand). At 31 December 2021 and 2020, neither the Board of Directors of the Parent nor the boards of the subsidiaries had granted any advances, guarantees or loans to their current or former directors.

In 2021 EUR 204 thousand were paid in connection with the third-party liability insurance premium of the directors for damage caused by acts or omissions (2020: EUR 67 thousand).



b) Information regarding situations of conflict of interest involving the directors

In 2021 and 2020, neither the members of the Board of Directors of Construcciones y Auxiliar de Ferrocarriles, S.A., nor persons related to them as defined in the Spanish Limited Liability Companies Law, notified the other members of the Board of any direct or indirect conflict of interest that they might have with the Parent.

25. REMUNERATION OF SENIOR EXECUTIVES

Remuneration of the Parent's senior executives, per the binding definition of "Senior Executives" in the Corporate Governance Report, amounted to EUR 2,004 thousand in 2021 (2020: EUR 2,369 thousand).

In 2021 and 2020 there were no other transactions with senior executives besides the ordinary course of business.

26. OTHER DISCLOSURES

a) Guarantees and other contingent assets and liabilities

At 31 December 2021, the guarantees provided to the Group by banks and insurance companies for third parties amounted to EUR 3,614 million (31 December 2020: EUR 3,532 million) relating basically to technical guarantees in compliance with the orders received. Of this amount, EUR 7.2 million related to guarantees for the refundable grants and advances granted by the Ministry of Science and Technology (Note 15) and other government agencies (31 December 2020: EUR 8.4 million); and EUR 61.3 million related to the guarantees provided for the future contribution the Group will make in 2024 and 2027 at the investees Momentum Trains Holding Pty Ltd and CFIR Light Rail Ltd (31 December 2020: EUR 58.2 million).

In March 2014, following completion of an administrative investigation process initiated in May 2013 into the participation of several rolling stock manufacturers, one of which is a subsidiary of the CAF Group in Brazil, in public tenders, the Brazilian Administrative Council for Economic Defence (CADE) initiated administrative proceedings arising from possible anti-competitive practices. The subsidiary submitted its preliminary pleas and has cooperated on an ongoing basis with the authorities and provided them with the information requested. In July 2019 the CADE tribunal rendered its administrative decision and thereby ordered the subsidiary to pay a penalty amounting to BRL 167,057,982.53 (the equivalent of EUR 26,479 thousand at 31 December 2021) and recommended the competent authorities not to grant the subsidiary certain tax benefits for five years. The Group posted a provision for this amount in 2019 with a charge to "Other operating expenses" in the consolidated statement of profit or loss and a credit to "Non-current provisions" in the consolidated balance sheet (Note 20). The amount of the fine was increased by the related interest cost in accordance with the Brazilian Special System for Settlement and Custody (SELIC) interest rate and EUR 1,215 thousand was recognised in 2021 with a charge to "Finance costs" in the accompanying consolidated statement of profit or loss (2020: EUR 815 thousand). At the date of authorisation for issue of these consolidated financial statements, the dependent company has appealed the CADE decision judicially after the CADE's administrative process was completed.

The subsidiary rejects CADE's assessment of the facts when imposing the aforementioned penalty and argues that, with respect to the facts under investigation, it has always acted in strict compliance with the applicable law. The subsidiary's legal advisers consider there to be a reasonable chance that the penalty will ultimately be reduced to an amount that is substantially lower than the one mentioned, and they do not rule out the total annulment of the fine. Also, as a result of the information obtained in these proceedings, an order was issued to block a current account amounting to EUR 139 thousand. At the present date, the decision on an extraordinary appeal to unblock the account is currently being awaited.

Also, as a result of the investigations conducted by CADE, other authorities, including the Sao Paulo State Public Prosecutor, initiated court proceedings, in relation to which, the Group has already presented its corresponding defences. As a result of CADE's investigations, an administrative proceeding was also initiated by the Court of Auditors, in response to which the subsidiary presented its preliminary defence during the first half of 2016. Following a finding by the Court of Auditors that no irregularity had been proven, a request was filed to close these proceedings. This request is awaiting a decision. Lastly, also as a result of the investigations conducted by CADE, the Sao Paolo Administrative Council of Economic Defence, processed an administrative procedure in relation to which the subsidiary filed initial claims during the second half of 2018.

The CAF Group continues to defend its interests in these proceedings. However, at the reporting date it was not possible to determine the result or the impact that these proceedings might have on the Group's consolidated financial statements should the outcome be unfavourable and, therefore, no liabilities were recognised therein in this connection.

In addition, the CAF Group subsidiary in Brazil is part of a consortium in Brazil, the purpose of which is the performance of a construction contract for a new tramway and the supply of rolling stock for the tramway. CAF's scope in the consortium basically entails the supply of the rolling stock and the signalling. Currently, various administrative and court proceedings have been initiated in relation to this project, in which, among other issues, the potential termination of the contract, alleged irregular practices, the imposition of payments for damages, fines and penalties or the potential breach of contract by both the consortium and the customer are under analysis, mainly in relation to civil engineering work. The CAF Group's subsidiary in Brazil is a defendant in these proceedings. In relation to the potential breach of contract, CAF's legal advisers consider that the consortium has solid arguments to justify its defence and to conclude that the non-completion of the work is the result of the customer not complying with its commitments. Whatever the case may be, should the court find against the Consortium for breach of contract, since the breaches are mainly attributable to other members of the Consortium, CAF could claim the potential losses from such members (Note 12). Furthermore, in one of these proceedings, the competent judge granted an interim injunction against the subsidiary in Brazil in the form of a prohibition to dispose of real estate and vehicles as security for possible liabilities that may result from an eventual court ruling against the subsidiary. The subsidiary company is appealing the imposition of this injunction while continuing its defence in the proceedings, currently in the initial phase. Meanwhile, in another administrative process initiated by the



authorities of the State of Mato Grosso in relation to this project in the latter half of 2021, the administrative body fined the Consortium and its members BRL 96,170,604.55 (equivalent to EUR 15,243 thousand at 31 December 2021) (the subsidiary holds a 36.8% stake in the Consortium, which, were the fine to be distributed in proportion to the interests in the Consortium, would be equivalent to approximately EUR 5.6 million) and a ban on contracting with public entities for five years in the State of Mato Grosso and for two years in Brazil. The Consortium and the subsidiary have appealed the administrative sanction, which is in its initial stages of processing, and have obtained from the judicial authorities a precautionary suspension of the effectiveness of the prohibition to take part in public tender processes in Brazil. Also in relation to the same project, the subsidiary company continues to pursue its appeal regarding the termination of the contract requested by the State of Mato Grosso and the ensuing consequences.

Meanwhile, on 27 August 2018 the National Commission for Markets and Competition ("CNMC") initiated sanctioning proceedings against various companies, including CAF Signalling, S.L.U. and its parent Construcciones y Auxiliar de Ferrocarriles, S.A. (considered jointly and severally liable), in relation to alleged anti-competitive practices. At the date of authorisation for issue of these consolidated financial statements, the proceedings had concluded following notification of the ruling of 30 September 2021. While this decision marked an end to the administrative process, it has been the subject of an appeal for judicial review to the National High Court (Audiencia Nacional). The main aspects of the case and the decision, which affect the subsidiary company CAF Signalling, S.L.U., are that in 2015 this CAF subsidiary joined the cartel initiated in 2002 by other entities, consisting of distribution agreements among the various companies involved. The subsidiary was charged with exercising this conduct for a shorter duration than all the other sanctioned companies (from April 2015 to December 2017) and was handed a fine of EUR 1.7 million. CAF, S.A. is jointly and severally liable for payment of the fine based on the economic unit that makes up the parent company and subsidiary for the purposes of competition regulations. As part of this same case, two former directors of CAF Signalling, S.L.U. were also fined. As at the date of authorisation of issue of these consolidated financial statements, CAF, S.A. and CAF Signalling, S.L.U. had filed a contentious-administrative appeal against the CNMC resolution, requesting the precautionary suspension of payment of the fine until the National High Court rules on the merits of the matter. CAF Signalling, S.L.U. has also requested the suspension of the planned proceedings regarding the prohibition on contracting with public bodies.

With respect to the last two lawsuits described above, the Group's legal advisors consider that an unfavourable outcome for the CAF Group is not probable and that the outcome of these proceedings will not materially affect the financial statements for the years in which they are settled, if any. Therefore, no provision was recognised in this respect at 31 December 2021.

b) Disclosures on the average period of payment to suppliers

Set forth below are the disclosures required by Additional Provision Three of Law 15/2010, of 5 July (amended by Final Provision Two of Law 31/2014, of 3 December), prepared in accordance with the Spanish Accounting and Audit Institute (ICAC) Resolution of 29 January 2016 on the disclosures to be included in notes to financial statements in relation to the average period of payment to suppliers in commercial transactions.

	2021	2020
	Days	Days
Average period of payment to suppliers	92.20	88.96
Ratio of transactions settled	87.93	88.72
Ratio of transactions not yet settled	104.52	89.61
	Thousands of Euros	Thousands of Euros
Total payments made	796,332	731,898
Total payments outstanding	276,143	267,623

In accordance with the ICAC Resolution, the average period of payment to suppliers was calculated by taking into account the commercial transactions relating to the supply of goods or services for which payment has accrued since the date of entry into force of Law 31/2014, of 3 December.

For the sole purpose of the disclosures provided for in the Resolution, suppliers are considered to be the trade creditors for the supply of goods or services included in "Payable to Suppliers" and "Other Payables" under current liabilities in the accompanying consolidated balance sheet.

The statutory maximum payment period applicable to the Parent in 2021 under Law 3/2004, of 29 December, on combating late payment in commercial transactions and pursuant to the transitional provisions contained in Law 15/2010, of 5 July, was 60 days, unless no payment date or period has been agreed, in which case the maximum payment period would be 30 days.

27. EVENTS AFTER THE REPORTING PERIOD

At 31 December 2021, the firm backlog, net of progress billings, amounted to approximately EUR 9,640 million (31 December 2020: EUR 8,807 million) (Note 12).

In January 2022, the consortium comprising CAF and construction company Shapir was selected by NTA (Metropolitan Mass Transit System) as the successful bidder for the Purple Line of the Tel Aviv light rail project. The contract not only envisions the actual construction of the line, but also the design and supply of 98 low-floor Urbos trams, the supply of the signalling, energy and communications systems, and line maintenance for a 25-year term.

The scope of the CAF Group's work on this contract encompasses both the design and manufacture of the new units and the supply of signalling, energy and communications systems, as well as the integration of the project.



In January 2022, Auckland Transport awarded the CAF Group a contract for the supply of 23 electric units for the city of Auckland in New Zealand, together with the maintenance of the vehicles until the end of 2025.

Last but not least, Solaris signed a contract with Norwegian transport operator Unibuss AS for the supply of 183 Urbino 18 electric buses to Oslo.

The volume and scope of the CAF Group's work under these recently awarded contracts exceeds EUR 750 million.

28. Explanation added for translation to English

These consolidated financial statements are presented on the basis of the regulatory financial reporting framework applicable to the Group in Spain (Note 2-a). Certain accounting practices applied by the Group that conform with that regulatory framework may not conform with other generally accepted accounting principles and rules.



APPROVAL BY THE BOARD OF DIRECTORS

MR ANDRÉS ARIZKORRETA GARCÍA CHAIRMAN MR JAVIER MARTÍNEZ OJINAGA DIRECTOR

MR JUAN JOSÉ ARRIETA SUDUPE DIRECTOR

MR LUIS MIGUEL ARCONADA ECHARRI DIRECTOR

MS CARMEN ALLO PÉREZ DIRECTOR MS ANE AGIRRE ROMARATE DIRECTOR

MR JULIÁN GRACIA PALACÍN DIRECTOR MR IGNACIO CAMARERO GARCÍA DIRECTOR

MS IDOIA ZENARRUTZABEITIA BELDARRAIN DIRECTOR MR MANUEL DOMÍNGUEZ DE LA MAZA DIRECTOR

MS BAZTARRICA LIZARBE
DIRECTOR AND SECRETARY OF THE BOARD



MR ANDRÉS ARIZKORRETA GARCÍA

MR JAVIER MARTINEZ OJINAGA

MR JUAN JOSÉ ARRIETA SUDUPE

MR LUIS MIGUEL ARCONADA ECHARRI

MS CARMEN ALLO PÉREZ

MS ANE AGIRRE ROMARATE

MR JULIÁN GRACIA PALACÍN

MR IGNACIO CAMARERO GARCÍA

MS IDOIA ZENARRUTZABEITIA BELDARRAIN

MR MANUEL DOMÍNGUEZ DE LA MAZA

MS MARTA BAZTARRICA LIZARBE

Certificate issued by the Secretary to the Board of Directors attesting that the Board of Directors of CONSTRUCCIONES Y AUXILIAR DE FERROCARRILES, S.A., pursuant to prevailing commercial law, has drawn up and authorised for issue, on 25 February 2022, the financial statements and directors' report of its consolidated Group for 2021, following the format (and labelling) requirements set out in the European Commission Delegated Regulation EU 2019/815. The financial statements and directors' report are located in the electronic file bearing the hash code 90074F259ECF279775834C170677CEB3546DFF56BD98174E55571DC5FD7F1643.

The members of the Board of Directors of the Company hereby declare that the aforementioned financial statements (consolidated) and directors' report (consolidated) for financial year 2021 have been signed and unanimously authorised for issue, ahead of their verification in due course by the auditors and subsequent approval by shareholders at the General Meeting.

San Sebastián, 25 February 2022.

APPROVED BY SIGNED BY

THE CHAIRMAN THE SECRETARY OF THE BOARD

MR ANDRÉS ARIZKORRETA GARCÍA MS MARTA BAZTARRICA LIZARBE



STATEMENT OF DIRECTORS' RESPONSIBILITIES

Certificate issued by the Secretary of the Board of Directors of Construcciones y Auxiliar de Ferrocarriles, S.A., Ms. Marta Baztarrica Lizarbe, for the purposes of Article 8.1.b) of Royal Decree 1362/2007, of 19 October, whereby each and every member of the Board of Directors states that, to the best of their knowledge, the consolidated financial statements for 2021, authorised for issue at the meeting held on 25 February 2022 and prepared in accordance with the applicable accounting principles, present fairly the equity, financial position and results of Construcciones y Auxiliar de Ferrocarriles, S.A. and of the companies included in the scope of consolidation, taken as a whole, and that the directors' report approved together with the financial statements contain a fair analysis of the business performance, results and position of Construcciones y Auxiliar de Ferrocarriles, S.A. and of the companies included in the scope of consolidation, taken as a whole, and a description of the main risks and uncertainties that they face. I attest that this certificate has been signed, evidencing approval thereof, by each and every one of the Company's directors, whose names and surnames are shown below.

San Sebastián, 25 February 2022.

Signed: Ms Marta Baztarrica Lizarbe

MR ANDRÉS ARIZKORRETA GARCÍA CHAIRMAN MR JAVIER MARTINEZ OJINAGA DIRECTOR

MR JUAN JOSÉ ARRIETA SUDUPE DIRECTOR

MS CARMEN ALLO PÉREZ DIRECTOR

MR LUIS MIGUEL ARCONADA ECHARRI DIRECTOR

MS ANE AGIRRE ROMARATE DIRECTOR

MR JULIÁN GRACIA PALACÍN DIRECTOR MR IGNACIO CAMARERO GARCÍA DIRECTOR

MS IDOIA ZENARRUTZABEITIA BELDARRAIN DIRECTOR

MR MANUEL DOMÍNGUEZ DE LA MAZA DIRECTOR

MS MARTA BAZTARRICA LIZARBE DIRECTOR AND SECRETARY OF THE BOARD